

SHIRE OF WAGIN

ORDINARY MEETING OF COUNCIL

Minutes

25 June 2019

1.	DECLARATION OF OPENING	4
2.	ATTENDANCE, APOLOGIES AND LEAVE OF ABSENCE (PREVIOUSLY	
	APPROVED) RESPONSES TO PREVIOUS PUBLIC QUESTIONS TAKEN ON NOTICE	4
3.	RESPONSES TO PREVIOUS PUBLIC QUESTIONS TAKEN ON NOTICE	4
4.	PUBLIC QUESTION TIME	
5.	APPLICATION FOR LEAVE OF ABSENCE	5
6.	PUBLIC FORUM (PETITION/DEPUTATIONS/PRESENTATIONS	5
7.	DISCLOSURE OF FINANCIAL AND OTHER INTERESTS	5
8.	CONFIRMATION OF PREVIOUS MEETING MINUTES	5
9	STATUS REPORT - MAY 2019	6
10.	REPORTS FROM COMMITTEES	.12
10.1	WORKS AND SERVICES COMMITTEE MEETING 19 JUNE 2019	.12
10.1.1	CORRESPONDENCE AND REPORTS	. 13
10.1.2	GENERAL BUSINESS	. 23
10.1.3	CLOSURE	. 23
10.1.1.1	2019/2020 WORKS PROGRAM	. 23
10.1.1.2	2019/2020 PLANT REPLACEMENT PROGRAM	. 24
10.1.1.3	VARIOUS TOWNSITE INTERSECTIONS	. 24
10.1.2.1	URBAN CROSSOVERS GENERAL	24
11.	FINANCIAL REPORTS - MAY 2019	. 25
12.	REPORTS OF OFFICERS	62
12.1	WORKS AND SERVICES REPORT - MAY 2019	62
12.2	ENVIRONMENTAL HEALTH OFFICER / BUILDING SURVEYORS REPORT -	-
	MAY 2019	65
12.3	DEPUTY CHIEF EXECUTIVE OFFICERS REPORT - MAY 2019	67
12.4	CHIEF EXECUTIVE OFFICERS REPORT - MAY 2019	. 77
13.	AGENDA ITEMS	. 88
13.1	DELEGATION AMENDMENT - NO. 20 PAYMENT OF ACCOUNTS	88
13.2	SCHEDULE OF FEES AND CHARGES 2019/2020	91
13.3	WALGA AGM & LOCAL GOVERNMENT CONVENTION 7 - 9 AUG 2019 1	106
13.4	LOT 8 16 TRAVERSE STREET, WAGIN1	108
13.5	SUBDIVISION APPLICATION - PROPOSED AMALGAMATION OF THREE (3)
	EXISTING SURVEY STRATA LOTS1	130
14.	ANNOUNCEMENTS OF PRESIDENT AND COUNCILLORS 1	139
15.	URGENT BUSINESS INTRODUCED BY DECISION OF THE MEETING 1	139
15.1	CEO RECRUITMENT 1	39
16.	CONFIDENTIAL BUSINESS AS PER LOCAL GOVERNMENT ACT s5.23(2) 1	
16.1	ANTHONY ROBERT NORRIS T/A WAGIN DENTAL – EXTENSION OF LEAS	E
16.2	LARINA JAYNE PIESSE – TOWN HALL MODIFICATIONS AND EXTENTION	
10.2	VARIATION OF LEASE	-
17.	CLOSURE	
		,



DISCLAIMER

No responsibility whatsoever is implied or accepted by the Shire of Wagin for any act, omission or statement or intimation occurring during Council or Committee meetings. The Shire of Wagin disclaims any liability for any loss whatsoever and howsoever caused arising out of reliance by any person or legal entity on any such act, omission or statement or intimation occurring during Council or Committee meetings. Any person or legal entity who acts or fails to act in reliance upon any statement, act or omission made in a Council or Committee meeting does so at that person's or legal entity's own risk.

In particular and without derogating in any way from the broad disclaimer above, in any discussion regarding any planning application or application for a licence, any statement or intimation of approval made by a member or officer of the Shire of Wagin during the course of any meeting is not intended to be and is not to be taken as notice of approval from the Shire of Wagin. The Shire of Wagin warns that anyone who has any application lodged with the Shire of Wagin must obtain and should only rely on written confirmation of the outcome of the application, and any conditions attaching to the decision made by the Shire of Wagin in respect of the application.

Gifts & Travel Register

Just a reminder about your obligations as Councillors regarding the Gifts & Travel Register. The City of Perth Bill 2015 has amended the Local Government Act 1995 (the Act) to provide that a relevant person who accepts a gift which is worth greater than \$200 must disclose acceptance of the gift within ten days of receipt to the Chief Executive Officer, rather than in an annual return. All contributions to travel over \$200 must also be disclosed. Note: - These amounts are accumulative so any gift with an accumulative value over a 12 month period must also be declared



Dated

1. DECLARATION OF OPENING

The Shire President Cr Blight declared the meeting open at 7.12 pm

2. ATTENDANCE, APOLOGIES AND LEAVE OF ABSENCE (PREVIOUSLY APPROVED)

Present: Cr Phillip Blight Shire President

Cr G R Ball Deputy Shire President

Cr B L Kilpatrick Member
Cr D G Reed Member
Cr L A Lucas Member
Cr G K B West Member

Staff: Mr P R Webster Chief Executive Officer

Mr B A Roderick Deputy Chief Executive Officer

Mr A Hicks Manager of Works

Apologies: Cr S M Chilcott Member (Leave of Absence)

Cr Cr J P Reed Member

Gallery: Nil

3. RESPONSES TO PREVIOUS PUBLIC QUESTIONS TAKEN ON NOTICE

Nil

4. PUBLIC QUESTION TIME

Nil



5. APPLICATION FOR LEAVE OF ABSENCE

Nil

6. PUBLIC FORUM (PETITION/DEPUTATIONS/PRESENTATIONS)

Nil

7. DISCLOSURE OF FINANCIAL AND OTHER INTERESTS

Nil

8. CONFIRMATION OF PREVIOUS MEETING MINUTES

4028 COUNCIL DECISION

Moved: Cr. G R Ball Seconded: Cr. D A Reed

That the Minutes of the Ordinary Council Meeting of 28th May 2019 be confirmed as true and accurate.

Carried 6/0

WORKS AND SERVICES COMMITTEE MEETING 19 JUNE 2019

4029 COUNCIL DECISION

Moved: Cr. G R Ball Seconded: Cr. G K B West

That the Minutes of the Works and Services Committee Meeting of 19th June 2019 be received.

Carried 6/0



9 STATUS REPORT – MAY 2019

Date	Resolution #	Officer	Description	Action	Status	Questions & Comments
			FINANCE & ADMINISTRATION			
28 April 2015	2702	CEO	Puntapin Rock Dam		That Council advise Water Corp that it is prepared to accept the responsibility and vesting of the Puntapin Dam and associated reserves and infrastructure.	
21 Feb 2017	3215	CEO/ MF	Road Damage – WANDRRA Claim	That Council resolve if an acceptable exemption is not forthcoming then Council engage CORE Business Australia from Busselton to undertake the project supervision for the restoration of damaged roads throughout the Shire of Wagin		Completed recoups submitted. Revised estimate submitted.
23 May 2017 17 April 2018	3279	CEO	Acquisition of vacant commercial lots	That Council authorise the CEO to negotiate a purchase price with the property owners of lots 31, 64 and 150 Tudhoe Street,		Lot 31 to still be acquired emailed owner.
·	3716			Wagin. That Council negotiate the purchase of lot 31 Tudhoe Street		Owner advised he doesn't wish to sell at this time.
17 July 2018	3775	CEO	Recoating of Shire Administration Roof	That Council seek quotes to spray seal the Shire Administration Roof.		Quote being sort



17 July 2018	3776	CEO	Library / Gallery Relocation	That Council consider inclusion of funding for a consultant to redesign the Town Hall as a Library / Gallery.	Consultant considered in the 18/19 Budget
18 December 2018	3943	CEO	Emergency Management – MOU	That Council support the development and signing of an Emergency Management MOU between members of the CCZ and any adjoining shires outside this zone.	Agenda Item for next Zone meeting Still being considered by the Zone
26 February 2019	3959	CEO/MF	Standpipe Controller – Recreation ground, Wagin	That Council consider in the 2019/2020 budget the purchase and installation of a swipe card system at the Recreation Ground and that manifolds be installed on the concrete tanks at Bullock Hills & Lime Lake Roads.	Budget 2019/2020
16 April 2019	3995	DCEO	CEO Recruitment	That Council engage the services of Fitzgerald Strategies to recruit a replacement Chief Executive Officer	Advised Mike Fitzgerald of acceptance of his proposal, recruitment in progress
28 May 2019	4013	DCEO	Wagin CRC Purple Bench Project	That approval be granted to the Wagin CRC to paint the Shire bench located in their garden area, as part of the Women's Council "Purple Bench Project"	Proponent advised of approval
28 May 2019	4017	DCEO	2019/2020 Shire Budget items for consideration for the Sportsground / Recreation Centre	That Council consider in the 2019/2020 budget to replace the tub chairs and lounges in the Recreation Centre Members Lounge area	In the 2019/2020 Budget Process
28 May 2019	4022	CEO	Wheatbelt Secondary Freight Network – updated contribution allocation	That Council support the intent of the Wheatbelt Secondary Freight Network, Authorise the Chief Executive Officer to sign a letter of support that endorses the re-	



				allocation of \$6,000 in the 2019/2020 budget	
28 May 2019	4023	CEO	Wagin Community Centre – Lease	That Council approve of releasing the Wagin Community Centre located at 123 Tudhoe Street, Wagin to the Community Centre Committee for a further 5 years commencing 1 July 2019	Lease signed by all parties.

8

			HEALTH, BUILDING & PLANNING			
24 May 2011	1619	CEO	Proposed Residential Subdivision – Lot 896 Arnott Street	Staff not to progress development until further consideration of future needs be determined.		No action at this stage.
26 Mar 2013	2129	CEO	Future Accommodation Requirements – Library/Gallery/Tourist information HACC	CEO to seek concept plans for alternative future venues.	Collate Library survey - Completed	Refer #3776 Fin & Admin
26 Apr 2016 22 Nov 2016	2980 3154	CEO	Cemetery – Entrance Shelter	Asset Management Committee Meeting 3 March 2016 That the drawing design by Darren Smith be approved for the shelter at the Wagin Cemetery.		Erected, seeking prices for brick work
				That Council accept the design by Slavin Architects		
20 November 2018	3928	DCEO	Wagin Sportsground and Recreation precinct development plan	That Council appoint CCS Strategic and ADC Projects to undertake the Wagin Sportsground and Recreation precinct planning project on the following basis: undertake stage 1 – needs assessment in 2018/2019 for \$24,200 plus on costs and subject to Council approval undertake stage 2 – feasibility study in accordance with quoted figure in 2019/20220		Phase 1 in progress, and report to be presented to Council Phase 1 report completed, presentation to Council 27/06/2019.



26 March 2019	3973			That Council give approval for CCS Strategic and ADC Projects to undertake the Wagin Sportsground and Recreation Precinct Plan Stage 2 – Feasibility Study	Phase 2 to commence shortly
16 April 2019	3996	Exurban Rural & Regional Planning	Development Application – Proposed satellite ground station lot 1487 Wagin – Dumbleyung Road and lots 1488 & 3066 Dongolocking Road, Wagin	That Council approve the Development Application with conditions.	Getting erected
28 May 2019	4016	DCEO	Permanent Ticket Box – Wagin Sportsground Main entrance	That Council consider a new ticket/box be erected on the southern side of main entrance to the Wagin Sportsground. The structure to be made of brick and colorbond.	In the 2019/2020 Budget Process
28 May 2019	4025	Exurban Rural & Regional Planning	Development Application – Proposed Telecommunications infrastructure (new mobile phone bases station) – 7 Ballagin Street, Wagin	That Council approve the Development Application with conditions.	Council did not approve this application. Request a Council delegation to meet with the proponents to discuss suitable sites
28 May 2019	4026	Exurban Rural & Regional Planning	Development Application – Proposed change of use from 'restaurant/café' & bulky goods showroom to shop, Tudhoe Street, Wagin	That Council approve the Development Application with conditions.	Progressing



			WORKS & SERVICES		
27 Oct 2015	2845	CEO	Heating of Toddler Pool	The CEO to investigate the costs involved with the heating of the toddler pool.	Budget Item 17/18 Pool revitalisation grant quotes being obtained Update: this has been deferred
20 Dec 2016	3196	CEO	Request for naming unnamed road – Stott Road	That Council resolve to name the Road between Dongolocking and Gundaring North Roads – Stott Road.	Referred to the Geographic Names Committee
27 February 2018	3456	MOW	Audit of Piesseville – Tarwonga Road from Thompson Road through to Dohle's S Bend	That Council audit the potential hazard on these S – bends to determine whether the Camber on the bends is correct	Engineer contacted.
18 December 2018	3938	MOW	Urban Street – footbridge	That the Urban Street foot bridge be removed due to its unsafe condition	Complete
16 April 2019	3993	MOW	Request for new footpath on the Southern side of Tavistock Street	That the request be referred to the Works & Services Committee	Works and Services meeting 8 May 2019 with the minutes contained in this Agenda.
28 May 2019	4010	MOW		That the footpath be installed along the southern side of Tavistock Street with funds deferred from footpath in Ventnor Street	Waiting on Contractors
28 May 2019	4012	MOW	New IGA Building – Disability Access	That Council raise the footpath to in front of the western door of lot 31 Tudhoe Street, to enable the business to open.	Complete



10. REPORTS FROM COMMITTEES

10.1 WORKS AND SERVICES COMMITTEE MEETING 19 MAY 2019

OPENING: Meeting opened at 4.02 pm.

ATTENDANCE: Cr G R Ball Chairperson

Cr B L Kilpatrick Member

Cr J P Reed Member (left the meeting at 5.25pm)

Cr G K B West Member

Staff: Mr P R Webster Chief Executive Officer

Mr A D Hicks Manager of Works

Miss K E Lloyd Works Administration Officer

Apologies: Nil

DECLARATION OF INTEREST

Nil

CONFIRMATION OF PREVIOUS MEETING MINUTES

COMMITTEES RECOMMENDATION

Moved: Cr. B L Kilpatrick Seconded: Cr. J P Reed

That the minutes of the Works and Services Committee Meeting held 8th May 2019 be confirmed as a true and correct record.

Carried 4/0

CORRESPONDENCE AND REPORTS

- 2019/2020 Works Program
- 2019/2020 Plant replacement Program
- Various Townsite Intersections

URGENT BUSINESS

CLOSURE



10.1.1 CORRESPONDENCE AND REPORTS

10.1.1.1 2019/2020 WORKS PROGRAM

PROPONENT:	Manager of Works
OWNER:	Shire of Wagin
LOCATION/ADDRESS:	Shire of Wagin
AUTHOR OF REPORT:	Manager of Works
SENIOR OFFICER:	Chief Executive Officer
DATE OF REPORT:	10 th June 2019
PREVIOUS REPORT(S):	20 th June 2018
DISCLOSURE OF INTEREST:	Nil
FILE REFERENCE:	N/A
ATTACHMENTS:	2019/2020 Works Program

BRIEF SUMMARY:

To review the 2019/2020 Works Program.

BACKGROUND/COMMENT:

The Works Committee review the 2019/2020 Works Program to discuss and prioritise any works in the upcoming budget.

This is an opportunity for members to have an input into prioritising future works in the 2019/2020 budget.

CONSULTATION/COMMUNICATION:

Nil

STATUTORY/LEGAL IMPLICATIONS:

Nil

POLICY IMPLICATIONS:

Nil

FINANCIAL IMPLICATIONS:

2019/2020 Budget

STRATEGIC IMPLICATIONS:

Nil

VOTING REQUIREMENTS:

Simple Majority

COMMITTEES RECOMMENDATION

Moved: Cr. B L Kilpatrick

The Works Program to be considered in the 2019/2020 budget.

Carried 4/0



Dated

Seconded: Cr. G K B West

		2019/2020	CAPITAL	ROAD /	FOOTPA [*]	TH / OPE	RATING	PROGE	RAM		
CAPITAL RENEWAL	R-No	DESCRIPTION	COST	RRG	MR & FED	RTR	SHIRE	START	FINISH	LENGTH	DAYS
Beaufort Road		Extend culverts	55,000				55,000	2.94	6.82	3.88	20
Badgarning Road	64	Clear widen and form	42,000				42,000	2.00	4.29	2.29	1:
Jaloran Road	5	Reconstruct and seal	52,000				52,000	5.05	5.49	0.44	15
Lime Lake East	32	Gravel Sheet	48,000				48,000	0.08	3.20	3.10	1:
Robinson Road	87	Gravel Sheet	55,000				55,000	9.68	12.68	3.00	15
Murdoch Road	91	Gravel Sheet	28,000				28,000	0.30	1.30	1.00	12
Sprigg-Fraser	26	Clear widen and form	48,975				48,975	5.70	10.92	5.22	12
Warup Nth / Thompson CP-243	16	RAV Intersection Upgrade	18,000				18,000	0.00	0.36	0.36	15
Warup South Road	14	RAV Intersection Upgrade	18,000				18,000				15
FOOT PATHS											
Wetlands		Pond area	6,000				6,000			0.04	;
Cowcher Street	113	Upland to Unit	30,000				30,000	0.00	0.18	0.18	4
Ventnor Street CP-255	152	Tudhoe/Warwick	36,000				36,000	0.46	0.68	0.22	:
Tarbet Street	136		35,000				35,000	0.00		0.189	4
KERBING											
Ventnor Street	152	Both Sides	20,000				20,000	0.67	0.78	0.11	į.
Cowcher Street	113	Both Sides	12,000				12,000	0.00	0.19	0.452	4
Tarbet Street	136	Both Sides	20,000				20,000	0.00	0.169	0.169	4
Omdurman Street	164	Both Sides	10,000				10,000	0.00	0.10	0.10	4
RESEALS											
Bullock Hills Road	4	Reseal/corrector seal	57,056			57,056		9.70	12.00	2.30	4
Beaufort Road	2	Reseal/corrector seal	75,000			75,000		5.00	8.00	3.00	4
Norring Road	125	Reseal/corrector seal	60,000			60,000		0.00	3.00	3.00	2
Sirdar Street CP-252	174	Construct and Seal	30,000			30,000		0.00	0.35	0.35	10
CAPITAL UPGRADE											
Airfield hot mix	166	Around base Wind sock	8,000				8,000			0.03	1
Town		Tudor st/ various	50,000				50,000				į
Piesseville Tarwonga Bridge		Bridge Upgrades	136,068		136,068						
Ballaying sth		Bridge Replacement	462,322		422,322		40,000				
Dongolocking Road	1	Reconstruct Seal Widen	225,453	150,302			75,151	14.70	17.70	3.00	14
Jaloran Road	5	Reconstruct Seal Widen	225,453	150,302			75,151	12.00	14.50	2.50	į
GENERAL WORKS											
MAINTENANCE	Various	Bridge/Drainage	22,500				22,500				Various
MAINTENANCE	Various	Unscheduled	125,000				125,000				Various
MAINTENANCE	Various	Mtce/Grade/etc	175,000				175,000				Rural Roads
WOOLORAMA/PREP			55,000				55,000				
RURAL TREE PRUNING	Various	Clear Widen and form	100,000				100,000			20	Ongoing
		TOTAL	\$ 2,340,827	\$ 300,604	\$ 558,390	\$ 222,056	\$ 1,259,777				208
		Capital Road & BridgeWo	1,694,327	300,604	558,390	222,056	613,277		\$	2,340,827	
		Capital Footpaths	107,000				107,000				
		Capital Kerbing	62,000				62,000				
		Operating	477,500				477,500				
			2,340,827	300,604	558,390	222,056	1,259,777				
	2042/42	TOTAL	. 4 404 505	£ 262.00=	6	£ 000.050	¢ 604.000				
:00el	2018/19	TOTAL	\$ 1,484,583	\$ 300,605	-	\$ 222,056	\$ 961,922			2 July 201	



10.1.1.2 2019/2020 PLANT REPLACEMENT PROGRAM

PROPONENT:	Manager of Works
OWNER:	Shire of Wagin
LOCATION/ADDRESS:	Shire of Wagin
AUTHOR OF REPORT:	Manager of Works
SENIOR OFFICER:	Chief Executive Officer
DATE OF REPORT:	10 th June 2019
PREVIOUS REPORT(S):	20 th June 2018
DISCLOSURE OF INTEREST:	Nil
FILE REFERENCE:	N/A
ATTACHMENTS:	2019/2020 Plant Replacement Program

BRIEF SUMMARY:

To review the Plant Replacement Program.

BACKGROUND / COMMENT:

The Works Committee review the 2019/2020 Plant Replacement Program to discuss the changeover of future vehicles within the Works and Construction Department.

This is an opportunity for members to have an input into prioritising changeovers, and to comment on trade-ins that have been undertaken already.

Councillor West has obtained quotes for a second hand bobcat and various attachments – these will be tabled at the meeting for discussion.

15

CONSULTATION / COMMUNICATION:

Nil

STATUTORY / LEGAL IMPLICATIONS:

Nil

POLICY IMPLICATIONS:

Nil

FINANCIAL IMPLICATIONS:

2019/2020 Budget

STRATEGIC IMPLICATIONS:

Nil

VOTING REQUIREMENTS:

Simple Majority



OFFICERS RECOMMENDATION

The Plant Replacement Program to be considered in the 2019 / 2020 budget.

COMMITTEES RECOMMENDATION

Moved: Cr. G R Ball Seconded: Cr. J P Reed

The Plant Replacement Program to be considered in the 2019/2020 budget, including discussion on purchasing a skid steer / bobcat at the Budget meeting.

Carried 4/0



		S	HIRE OF WAG	SIN 10 YEAR P	LANT REPLA	CEMENT PR	OGRAM 2019	/2020 - 2028/	2029		1			
	Year Purchased	Replacement Period (Years)	2018/19 Budget	2018/19 Actual	2019/20 Budget	2020/21	2021/22	2022/23	2023/24	2024/25	2025/26	2026/27	2027/28	2028/29
2014 Komatsu Grader (P10)	2014/2015	7					220,000							250,000
2018 Komatsu Grader (P12)	2018/2019	7	230,000	202,500							240,000			
2018 Komatsu Loader (P11)	2017/2018	5/6							200,000					
2012 Cat Backhoe (P47)	2015/2016	10								90,000				
2013 Isuzu Truck 13 t (P42)	2013/2014	5 to 7						140,000						135,000
2018 Isuzu Truck 13 t (P40)	2018/2019	5 to 7	113,000	108,221						120,000				
2006 Isuzu Truck 13 t (P14)	2006/2007	5 to 7			160,000							130,000		
2016 Isuzu FRR MY16 6T Truck (P16)	2016/2017	5 to 7			·			55,000					65,000	
2016 Isuzu NPR 300 Crew Cab (P21)	2016/2017	5 to 7						50,000					60,000	
2009 Toro Ride on Mower (P18)	2009/2010	Not Replacing												
2005 John Deere Tractor (P20)	2005/2006	Not Specified				65,000								
2007 Roller Multi-Tyre - Bomag (P15) - Maint G	2007/2008	Not Specified				·								
2016 Roller Multi Tyre - Multipac (P49)	2016/2017	10										120,000		
2009 Dynapac Steel Roller (P19)	2009/2010	10				135,000								
2006 Refuse Site Loader (P09)	2011/2012	Not Replacing				,								
2008 Tennant Road Sweeper (P48)	2015/2016	6 to 10				40,000						50,000		
Mitsubishi Triton Ute (P27) - Building Maintene	2014/2015	4 to 10				-,	17,000					,	18,000	
4 x 2 Toyota Hilux Ttop (P24) - Gardener	2010/2011	4 to 10				20,000	,						-,	22,000
4 x 2 Toyota Hilux TTop (P26) - Gardener	2010/2011	4 to 10								18,000				, , , , , ,
4 x 2 Toyota Hilux Ttop (P25) - Gardener	2010/2011	4 to 10			20,000					,	20,000			
4 x 2 Toyota Hilux Ttop (P50) - Spare/Depot Uto	2017/2018	4 to 10			.,				18,000		-,			18,000
4 x 2 Mistubishi Triton TTop (P85) - Grader Driv		4 to 10				18,000			,,,,,,,,,,,,,,,,,,,,,,,,,,,,,,,,,,,,,,,		18,000			
John Deere Mower (P22)	2010/2011	6 to 10						8,000			-,			
ATV Motor Bike 4 Wheel (P92)	2009/2010	8			10,000			-,					10,000	
Rake/Scales for Komatsu Loader	2016/2017												,	
Slasher for Bobcat			10,000											
Stump Grinder			,,,,,,,,,,,,,,,,,,,,,,,,,,,,,,,,,,,,,,,		9,000									
Skid Steer / Bob Cat (P39)	2013/2014	8 to 10					40,000							
2013 Toro Ride on Mower (P43)	2013/2014	5			28,000		10,000			20,000				
CEO's Vehicle (P01)	2016/2017	4			20,000				22,000	20,000			24,000	
Deputy CEO (P02)	2018/2019	4	16,000	15,909				20,000	,			22,000	1,000	
EHO/BS Vehicle (P08)	2016/2017	4	20,000	11,357				16,000				,	18,000	
Manager of Works Vehicle (P04)	2016/2017	4	20,000	,		18,000		.0,000	20,000				22,000	
2016 Ranger Utility (P38)	2015/2016	5				14,000					16,000		,000	
Doctor's Vehicle (P05)	2017/2018	4				,	22,000				24,000			
TOTAL			389,000	337,987	247,000	310,000	299,000	289,000	260,000	248,000	318,000	322,000	217,000	425,000
			, , , , , ,	,,,,,,,,,,,,,,,,,,,,,,,,,,,,,,,,,,,,,,,	,				,		, , , , , ,	,	,	.,
RESERVE FUND			2018/2019	Actual	2019/20	2020/21	2021/22	2022/23	2023/24	2024/25	2025/26	2026/27	2026/27	2026/27
Opening Balance			273,536	273,536	233,074	287,735	278,490	279,060	294,641	340,534	402,345	392,392	378,239	470,804
Interest			7,338	5,798	4,661	5,755	5,570	5,581	5,893	6,811	8,047	7,848	7,565	9,416
Transfer In			0	43,740	50,000	0	0	10,000	40,000	55,000	0	0	85,000	0
Transfer Out			90,000	90,000	0	15,000	5,000	-,	0	0	18,000	22,000	0	125,000
Closing Balance			190,874	233,074	287,735	278,490	279,060	294,641	340,534	402,345	392,392	378,239	470,804	355,220
<u> </u>				,	,		-,					, - -		,
Municipal Contribution			299,000	291,727	297,000	295,000	294,000	299,000	300,000	303,000	300,000	300,000	302,000	300,000



Note J P Reed left the Committee meeting at 5.25 pm

10.1.1.3 VARIOUS TOWNSITE INTERSECTIONS

PROPONENT:	Manager of Works
OWNER:	Shire of Wagin
LOCATION/ADDRESS:	Shire of Wagin
AUTHOR OF REPORT:	Chief Executive Officer
SENIOR OFFICER:	Chief Executive Officer
DATE OF REPORT:	13 th June 2019
PREVIOUS REPORT(S):	Nil
DISCLOSURE OF INTEREST:	Nil
FILE REFERENCE:	N/A
ATTACHMENTS:	Intersection Plans

BRIEF SUMMARY:

Looking at upgrading and correcting a number of intersections within the Wagin Townsite at the following intersections: -

- Usil Lane (IGA Parking)
- Ballagin / Trench Street
- Ballagin / Sirdar Street

BACKGROUND / COMMENT:

Mr Rod Munns (Engineer) has been asked by the Chief Executive Officer to look at the three intersections above as there has been some concern of the design of these intersections.

Usil Lane – This treatment would see the kerb line along Tudhoe Street extended to give protection to vehicles parking along Usil Lane.

Ballagin / Trench Street – This intersection is too big and the road line is well away from recently installed white holding line. The holding line should be moved about 4m further west, the current kerb barrier be removed and installed closer to the line.

Ballagin / Sirdar Street – This is a massive intersection and drivers are not sure who has right of way etc.

The drawings that have been provided will give the drivers a more defined intersection plan.

I would propose, if the committee are agreeable to sandbag the intersections for a period of time to gauge the effectiveness of the drawings.

18

CONSULTATION / COMMUNICATION:

Councillors Shire President Manager of Works Public

STATUTORY / LEGAL IMPLICATIONS:

Nil

POLICY IMPLICATIONS:

Nil

1986

FINANCIAL IMPLICATIONS:

Nil at this time

STRATEGIC IMPLICATIONS:

Ni

VOTING REQUIREMENTS:

Simple Majority

OFFICERS RECOMMENDATION

That the intersections at Usil Lane, Ballagin / Trench Street and Ballagin / Sirdar Street be sandbagged for a period of three months to gauge the effectiveness of the new intersection designs.

COMMITTEES RECOMMENDATION

Moved: Cr. G R Ball Seconded: Cr. B L Kilpatrick

That the intersections at Ballagin / Trench Street and Ballagin / Sirdar Street be sandbagged for a period of three months to gauge the effectiveness of the new intersection designs.

19

Carried 3/0

COMMITTEES RECOMMENDATION

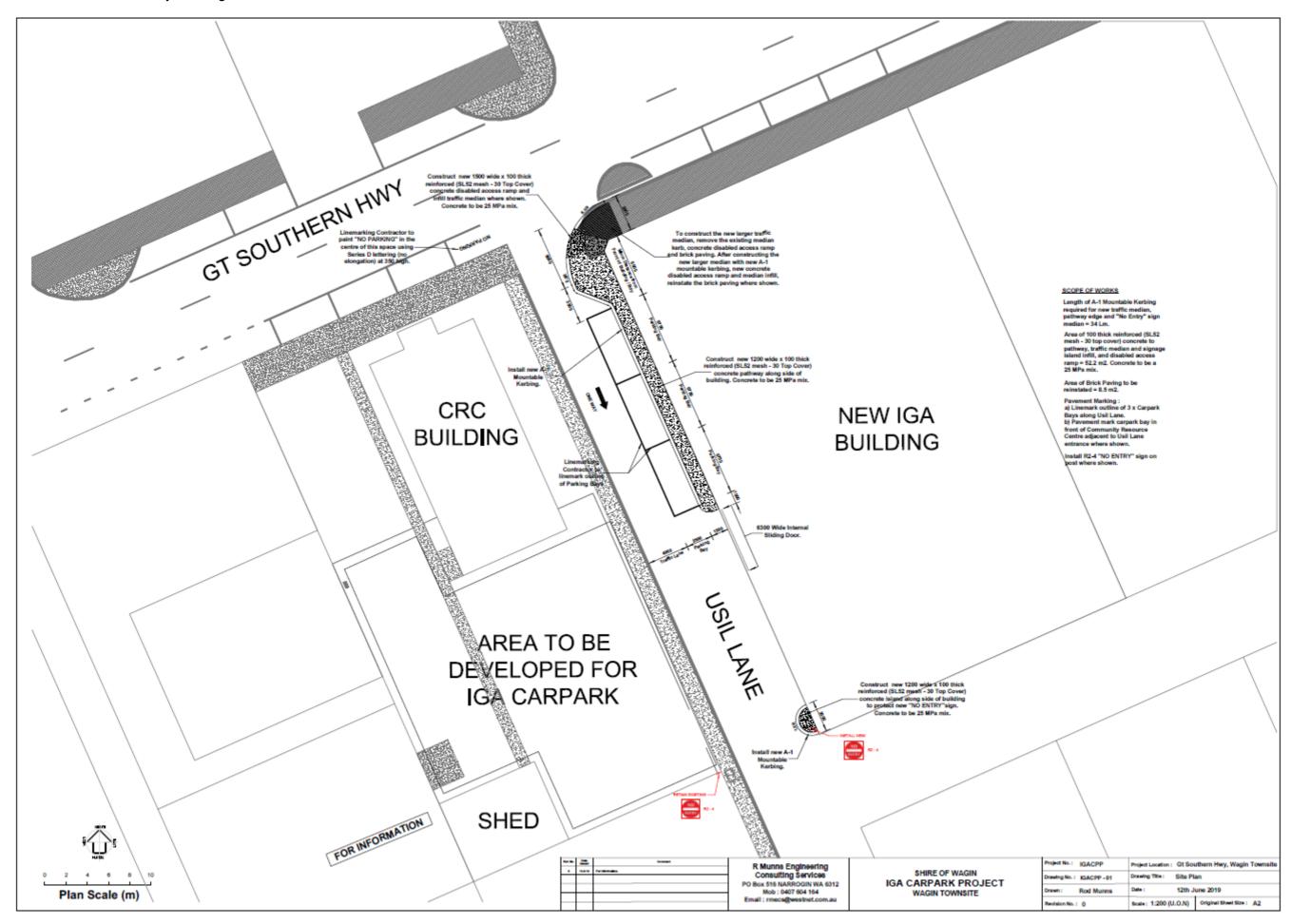
Moved: Cr. G R Ball Seconded: Cr. B L Kilpatrick

That further information be obtained regarding parking at Usil Lane.

Carried 3/0

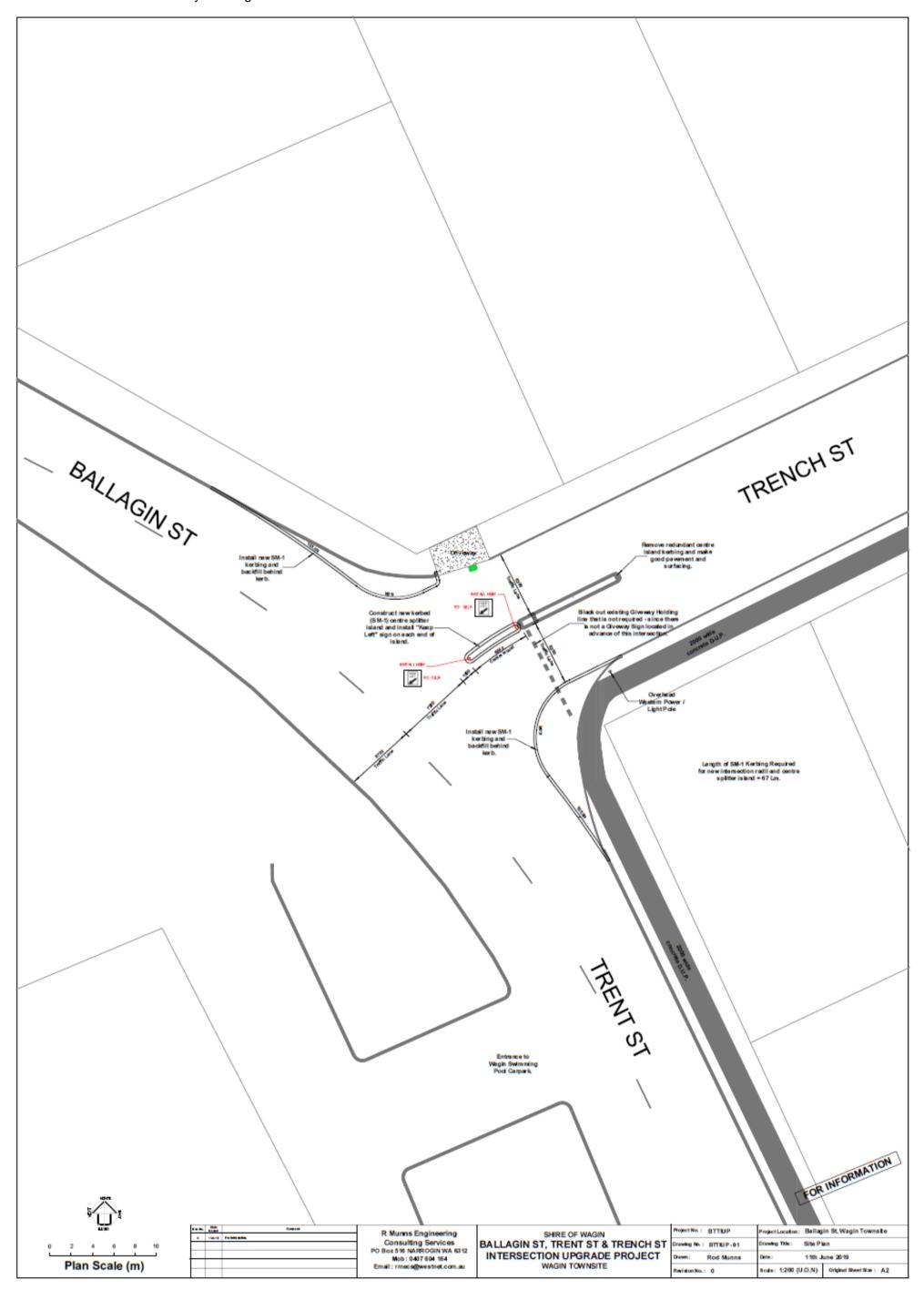


Minutes from the Ordinary Meeting of Council 25 June 2019



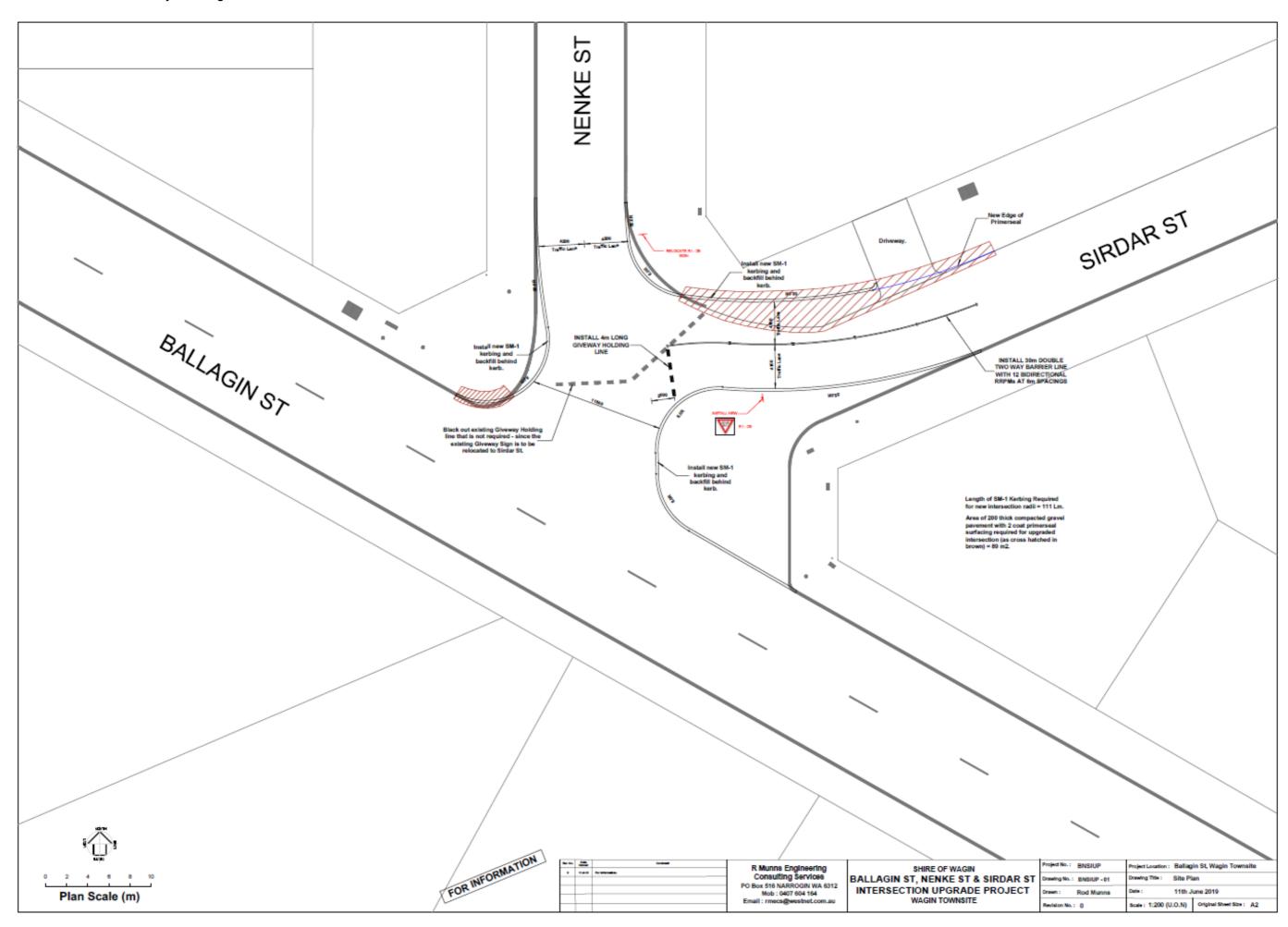
20







Minutes from the Ordinary Meeting of Council





10.1.2 GENERAL BUSINESS

10.1.2.1 URBAN CROSSOVERS GENERAL

The Chief Executive Officer received a request from Fiona Dawson, requesting that the crossover at Lot 69 Tudhoe Street, Wagin be concreted due to the paving being damaged by the freight company using the forklift. The current Urban Crossovers General policy, the Council will only subsidise 50% of the cost up to a maximum of \$150.00.

COMMITTEES RECOMMENDATION

Moved: Cr. B L Kilpatrick Seconded: G R Ball

That the Council subsidy in the Urban Crossovers General policy be altered to 50% of the cost up to a maximum of \$300.00.

Carried 3/0

10.1.3 CLOSURE

There being no further business the Chairman thanked those in attendance and closed the meeting at 5.51 pm.

10.1.1.1 2019/2020 WORKS PROGRAM

4030 COMMITTEES RECOMMENDATION & COUNCIL DECISION

Moved: Cr. G R Ball Seconded: Cr. B L Kilpatrick

The Works Program to be considered in the 2019/2020 budget.

Carried 6/0



10.1.1.2 2019/2020 PLANT REPLACEMENT PROGRAM

4031 COMMITTEES RECOMMENDATION & COUNCIL DECISION

Moved: Cr. B L Kilpatrick Seconded: Cr. G K B West

The Plant Replacement Program to be considered in the 2019 / 2020 budget, including discussion on purchasing a skid steer / bobcat at the Budget meeting.

Carried 6/0

10.1.1.3 VARIOUS TOWNSITE INTERSECTIONS

4032 COMMITTEES RECOMMENDATION & COUNCIL DECISION

Moved: Cr. G R Ball Seconded: Cr. D A Reed

That the intersections at Ballagin / Trench Street and Ballagin / Sirdar Street be sandbagged for a period of three months to gauge the effectiveness of the new intersection designs.

Carried 6/0

10.1.2.1 URBAN CROSSOVERS GENERAL

COMMITTEES RECOMMENDATION

That the Council subsidy in the Urban Crossovers General policy be altered to 50% of the cost up to a maximum of \$300.00.

COUNCIL RECOMMENDATION

Moved: Cr. G K B West Seconded: Cr. D A Reed

That the Council subsidy in the Urban Crossovers General policy be altered to 50% of the cost up to a maximum of \$500.00

Lost 4/3 on Shire Presidents casting vote



11. FINANCIAL REPORTS - MAY 2019

PROPONENT:	Manager of Finance
OWNER:	Shire of Wagin
LOCATION/ADDRESS:	Shire of Wagin
AUTHOR OF REPORT:	Manager of Finance
SENIOR OFFICER:	Chief Executive Officer
DATE OF REPORT:	20 th June 2019
PREVIOUS REPORT(S):	23 rd May 2019
DISCLOSURE OF INTEREST:	N/A
FILE REFERENCE:	N/A
ATTACHMENTS:	Monthly Financial Report and Payments List

BRIEF SUMMARY:

The financial statements and list of account payments are attached for Council to adopt.

BACKGROUND:

The financial statements for May 2019 and corresponding list of account payments are attached for Council to adopt.

COMMENT:

The Local Government (Financial Management) Regulations 1996 requires the Council is to be presented with a Statement of Financial Activity each month.

CONSULTATION/COMMUNICATION:

Nil

STATUTORY/LEGAL IMPLICATIONS:

Local Government (Financial Management) Regulations 1996

POLICY IMPLICATIONS:

Nil

FINANCIAL IMPLICATIONS:

Nil

STRATEGIC IMPLICATIONS:

Nil

VOTING REQUIREMENTS:

Simple Majority



^{**}Gentle Reminder – The Chief Executive Officer has requested that Councillors with queries relating to the payments made please direct them to staff for a response <u>prior</u> to the Council meeting**

4034 OFFICERS RECOMMENDATION & COUNCIL DECISION

Moved: Cr. G R Ball Seconded: Cr. L A Lucas

That Council adopts the Financial Reports for the periods ending 31 May 2019 as presented.

Carried 6/0

4035 OFFICERS RECOMMENDATION & COUNCIL DECISION

Moved: Cr. G R Ball Seconded: Cr. B L Kilpatrick

That EFT Payments EFT8255 – EFT8351, EFT8169 – EFT8225, EFT8227 – EFT8253 Cheque Payments 5169 – 5183 and Direct Debit Payments from the Municipal Account totalling \$585,470.78 and EFT Payments EFT8255, EFT8260 and EFT8261 from the Trust account totalling \$2,180.00 for the month of May 2019 be endorsed and accepted for payment.

Carried 6/0



SHIRE OF WAGIN

MONTHLY FINANCIAL REPORT

(Containing the Statement of Financial Activity) For the Period Ended 31 May 2019

LOCAL GOVERNMENT ACT 1995 LOCAL GOVERNMENT (FINANCIAL MANAGEMENT) REGULATIONS 1996

TABLE OF CONTENTS

Monthly Summary Information

Statement of Financial Activity by Program

Statement of Financial Activity by Nature or Type

Note 1 Net Current Assets

Note 2 Explanation of Material Variances

Note 3 Cash and Investments

Note 4 Receivables

Note 5 Rate Revenue

Note 6 Disposal of Assets

Note 7 Capital Acquisitions

Note 8 Borrowings

Note 9 Reserves

Note 10 Grants and Contributions

Note 11 Trust Fund



MONTHLY FINANCIAL REPORT FOR THE PERIOD ENDED 31 MAY 2019

KEY INFORMATION

Items of Significance

The material variance adopted by the Shire of Wagin for the 2018/19 year is \$20,000. A full listing and explanation of all items considered of material variance is disclosed in Note 2. The following selected items highlight significant income and expenditure for the 2018/19 financial year.

	% Completed	Annual Budget	YTD Actual
Capital Expenditure			
Land	0%	40,000	0
Buildings	63%	75,000	47,439
Plant & Equipment	99%	619,000	610,665
Furniture & Equipment	21%	66,450	13,817
Infrastructure - Roads	124%	2,131,043	2,636,368
Footpaths	0%	60,000	0
Infrastructure - Other	89%	270,000	240,788
Grants, Subsidies and Contributions			
Operating Grants, Subsidies and Contributions	112%	1,156,297	1,298,742
Non-operating Grants, Subsidies and Contributions	84%	1,572,821	1,323,629
Rates Levied	100%	2,312,341	2,304,819
% Compares current ytd actuals to annual budget			
		This Time Last Year	Year to Date Actual
	* A1 - 4 -	24 84 2040	

		111	Year	re	Actual	
Financial Position	* Note	ote 31 May 2018		31	31 May 2019	
Adjusted Net Current Assets	-134%	-\$	188,157	\$	252,295	
Cash and Equivalent - Unrestricted	526%	\$	69,998	\$	367,991	
Cash and Equivalent - Restricted	80%	\$	1,239,997	\$	994,256	
Receivables - Rates	107%	\$	78,662	\$	84,460	
Receivables - Other	10%	\$	493,880	\$	47,968	
Payables	30%	\$	764,830	\$	225,666	

^{*} Note: Compares current ytd actuals to prior year actuals at the same time



23 July 2019 Dated

MONTHLY FINANCIAL REPORT FOR THE PERIOD ENDED 31 MAY 2019

INFORMATION

PREPARATION TIMING AND REVIEW

Date prepared: All known transactions up to 16 June 2019

Prepared by: Accountant

Reviewed by: Deputy Chief Executive Officer

BASIS OF PREPARATION

REPORT PURPOSE

This report is prepared to meet the requirements of Local Government (Financial Management) Regulations 1996, Regulation 34 . Note: The Statements and accompanying notes are prepared based on all transactions recorded at the time of preparation and may vary due to transactions being processed for the reporting period after the date of preparation.

BASIS OF ACCOUNTING

This statement comprises a special purpose financial report which has been prepared in accordance with Australian Accounting Standards (as they apply to local governments and not-for-profit entities), Australian Accounting Interpretations, other authoritative pronouncements of the Australian Accounting Standards Board, the Local Government Act 1995 and accompanying regulations. Material accounting policies which have been adopted in the preparation of this statement are presented below and have been consistently applied unless stated otherwise. Except for cash flow and rate setting information, the report has also been prepared on the accrual basis and is based on historical costs, modified, where applicable, by the measurement at fair value of selected non-current assets, financial assets and liabilities.

THE LOCAL GOVERNMENT REPORTING ENTITY

All Funds through which the Council controls resources to carry on its functions have been included in this statement. In the process of reporting on the local government as a single unit, all transactions and balances between those funds (for example, loans and transfers between Funds) have been eliminated. All monies held in the Trust Fund are excluded from the statement, but a separate statement of those monies appears at Note 11.

SIGNIFICANT ACCOUNTING POLICES

GOODS AND SERVICES TAX

Revenues, expenses and assets are recognised net of the amount of GST, except where the amount of GST incurred is not recoverable from the Australian Taxation Office (ATO). Receivables and payables are stated inclusive of GST receivable or payable. The net amount of GST recoverable from, or payable to, the ATO is included with receivables or payables in the statement of financial position. Cash flows are presented on a gross basis. The GST components of cash flows arising from investing or financing activities which are recoverable from, or payable to, the ATO are presented as operating cash flows.

CRITICAL ACCOUNTING ESTIMATES

The preparation of a financial report in conformity with Australian Accounting Standards requires management to make judgements, estimates and assumptions that effect the application of policies and reported amounts of assets and liabilities, income and expenses. The estimates and associated assumptions are based on historical experience and various other factors that are believed to be reasonable under the circumstances; the results of which form the basis of making the judgements about carrying values of assets and liabilities that are not readily apparent from other sources. Actual results may differ from these estimates.

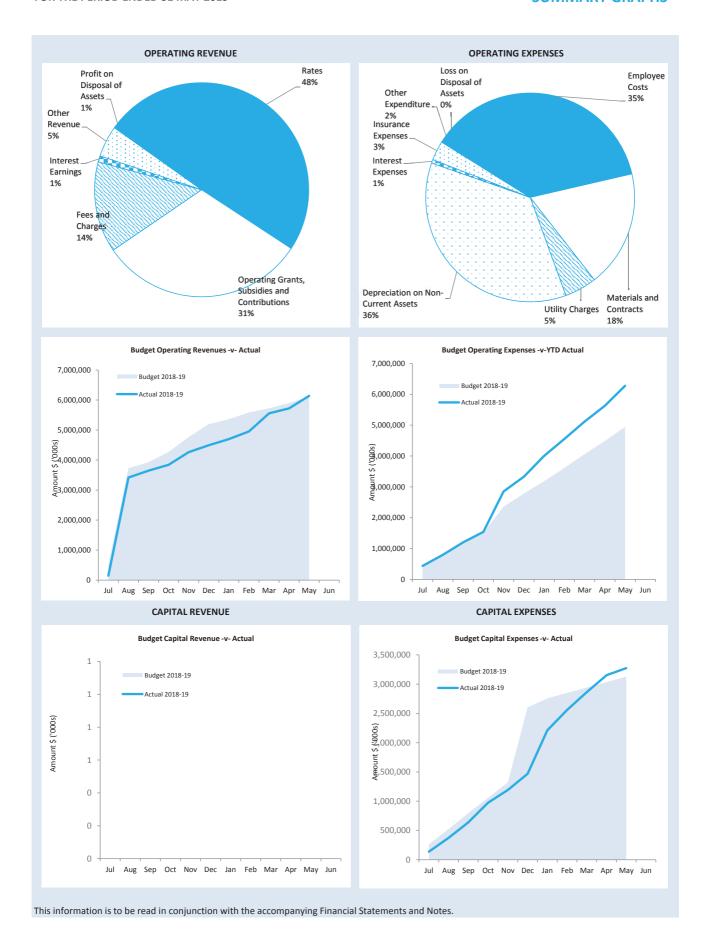
ROUNDING OFF FIGURES

All figures shown in this statement are rounded to the nearest dollar.

195

MONTHLY FINANCIAL REPORT FOR THE PERIOD ENDED 31 MAY 2019

SUMMARY GRAPHS





KEY TERMS AND DESCRIPTIONS FOR THE PERIOD ENDED 31 MAY 2019

STATUTORY REPORTING PROGRAMS

City operations as disclosed in these financial statements encompass the following service orientated activities/programs.

PROGRAM NAME	OBJECTIVE	ACTIVITIES
GOVERNANCE	To provide a decision making process for the efficient allocation of scarce resources.	Includes the activities of members of council and the administrative support available to the council for the provision of governance of the district. Other costs relate to the task of assisting elected members and ratepayers on matters which do not concern specific council services.
GENERAL PURPOSE FUNDING	To collect revenue to allow for the provision of services.	Rates, general purpose government grants and interest revenue.
LAW, ORDER, PUBLIC SAFETY	To provide services to help ensure a safer and environmentally conscious community.	Supervision and enforcement of various local laws relating to fire prevention, animal control and other aspects of public safety including emergency services.
HEALTH EDUCATION AND WELFARE	To provide an operational framework To provide services to disadvantaged persons, the elderly, children and youth.	Inspection of food outlets and their control, provision of Maintenance of child minding centre, playgroup centre, senior citizen centre and aged care centre. Provision and maintenance of home and community care programs and youth services.
HOUSING	To provide and maintain elderly residents housing.	Provision and maintenance of elderly residents housing.
COMMUNITY AMENITIES	To provide services required by the community.	Rubbish collection services, operation of rubbish disposal sites, litter control, construction and maintenance of urban storm water drains, protection of the environment and administration of town planning schemes, cemetery and public conveniences.
RECREATION AND CULTURE	To establish and effectively manage infrastructure and resource which will help the social well being of the community.	Maintenance of public halls, civic centres, aquatic centre, beaches, recreation centres and various sporting facilities. Provision and maintenance of parks, gardens and playgrounds. Operation of library, museum and other cultural facilities.
TRANSPORT ECONOMIC SERVICES	To provide safe, effective and To help promote the City and its economic wellbeing.	Construction and maintenance of roads, streets, footpaths, Tourism and area promotion including the maintenance and operation of a caravan park. Provision of rural services including weed control, vermin control and standpipes. Building Control.
OTHER PROPERTY AND SERVICES	To monitor and control City overheads operating accounts.	Private works operation, plant repair and operation costs and engineering operation costs.



STATEMENT OF FINANCIAL ACTIVITY FOR THE PERIOD ENDED 31 MAY 2019

STATUTORY REPORTING PROGRAMS

	D-f	Annual	YTD	YTD Actual	Var. \$.,
	Ref Note	Budget	Budget (a)	(b)	(b)-(a)	Var.
	Note	Ś	(a) \$	\$	\$	
Opening Funding Surplus(Deficit)	1(b)	1,182,914	1,182,914	1,364,143	۶ 181,229	
opening randing out practice control	1(0)	1,102,311	1,102,311	2,00 .,2 .0	101,223	
Revenue from operating activities						
Governance		40,547	40,134	16,951	(23,183)	\blacksquare
General Purpose Funding - Rates	5	2,312,341	2,311,629	2,304,819	(6,810)	
General Purpose Funding - Other		858,123	832,833	870,883	38,050	
Law, Order and Public Safety		136,134	113,476	221,800	108,325	
Health		71,488	64,545	56,543	(8,002)	
Education and Welfare		413,766	408,506	371,701	(36,805)	\blacksquare
Community Amenities		364,700	356,050	346,167	(9,883)	
Recreation and Culture		109,351	106,965	112,817	5,852	
Transport		161,538	153,875	235,327	81,452	
Economic Services		89,700	82,225	183,535	101,310	
Other Property and Services		137,220	125,817	96,301	(29,516)	\blacksquare
		4,694,908	4,596,055	4,816,846		
Expenditure from operating activities						
Governance		(379,167)	(354,938)	(334,156)	20,782	
General Purpose Funding		(403,619)	(379,412)	(363,600)	15,812	
Law, Order and Public Safety		(287,467)	(266,159)	(385,434)	(119,275)	\blacksquare
Health		(255,945)	(228,010)	(202,423)	25,587	
Education and Welfare		(500,497)	(462,057)	(421,712)	40,345	
Community Amenities		(522,286)	(473,837)	(563,055)	(89,218)	\blacksquare
Recreation and Culture		(1,153,014)	(1,071,544)	(1,231,738)	(160,194)	\blacksquare
Transport		(1,243,774)	(1,140,764)	(2,199,149)	(1,058,385)	\blacksquare
Economic Services		(242,322)	(225,002)	(311,490)	(86,488)	\blacksquare
Other Property and Services		(374,317)	(343,686)	(264,939)	78,747	
		(5,362,408)	(4,945,409)	(6,277,697)		
Operating activities excluded from budget						
Add Back Depreciation		1,080,310	990,275	2,253,669	1,263,394	
Adjust (Profit)/Loss on Asset Disposal	6	(36,465)	(36,465)	(66,735)	(30,270)	
Adjust Provisions and Accruals		0	(14,566)	(14,566)	0	
Amount attributable to operating activities		376,345	589,890	711,517		
Investing Activities						
Non-operating Grants, Subsidies and						
Contributions	10	1,572,821	1,512,700	1,323,629	(189,071)	•
Proceeds from Disposal of Assets	6	230,000	230,000	265,405	35,405	
Capital Acquisitions	7	(3,261,493)	(3,152,200)	(3,549,077)	(396,877)	•
Amount attributable to investing activities		(1,458,672)	(1,409,500)	(1,960,043)		
Financing Activities						
Financing Activities		10 201	0.022	0.033		
Self-Supporting Loan Principal	0	18,201	9,032	9,033	1	
Transfer from Reserves	9	224,250	204,000	204,000	(12.399)	
Repayment of Debentures	8 9	(60,969)	(42,187)	(55,475)	(13,288)	
Transfer to Reserves	9	(282,069)	(20,880)	(20,880)	0	
Amount attributable to financing activities		(100,587)	149,965	136,678		
Closing Funding Surplus(Deficit)	1(b)	0	513,268	252,295		

KEY INFORMATION

▲▼ Indicates a variance between Year to Date (YTD) Budget and YTD Actual data as per the adopted materiality threshold. Refer to Note 2 for an explanation of the reasons for the variance.

The material variance adopted by Council for the 2018/19 financial year is \$20,000.

This statement is to be read in conjunction with the accompanying Financial Statements and notes.



KEY TERMS AND DESCRIPTIONS FOR THE PERIOD ENDED 31 MAY 2019

REVENUE

RATES

All rates levied under the Local Government Act 1995. Includes general, differential, specific area rates, minimum rates, interim rates, back rates, ex-gratia rates, less discounts offered. Exclude administration fees, interest on instalments, interest on arrears and service charges.

OPERATING GRANTS, SUBSIDIES AND CONTRIBUTIONS

Refer to all amounts received as grants, subsidies and contributions that are not non-operating grants.

NON-OPERATING GRANTS, SUBSIDIES AND CONTRIBUTIONS

Amounts received specifically for the acquisition, construction of new or the upgrading of non-current assets paid to a local government, irrespective of whether these amounts are received as capital grants, subsidies, contributions or donations.

PROFIT ON ASSET DISPOSAL

Profit on the disposal of assets including gains on the disposal of long term investments. Losses are disclosed under the expenditure classifications.

FEES AND CHARGEES

Revenues (other than service charges) from the use of facilities and charges made for local government services, sewerage rates, rentals, hire charges, fee for service, photocopying charges, licences, sale of goods or information, fines, penalties and administration fees. Local governments may wish to disclose more detail such as rubbish collection fees, rental of property, fines and penalties, other fees and charges.

SERVICE CHARGES

Service charges imposed under Division 6 of Part 6 of the Local Government Act 1995. Regulation 54 of the Local Government (Financial Management) Regulations 1996 identifies these as television and radio broadcasting, underground electricity and neighbourhood surveillance services. Exclude rubbish removal charges. Interest and other items of a similar nature received from bank and investment accounts, interest on rate instalments, interest on rate arrears and interest on debtors.

INTEREST EARNINGS

Interest and other items of a similar nature received from bank and investment accounts, interest on rate instalments, interest on rate arrears and interest on debtors.

OTHER REVENUE / INCOME

Other revenue, which can not be classified under the above headings, includes dividends, discounts, rebates etc.

NATURE OR TYPE DESCRIPTIONS

EXPENSES

EMPLOYEE COSTS

All costs associate with the employment of person such as salaries, wages, allowances, benefits such as vehicle and housing, superannuation, employment expenses, removal expenses, relocation expenses, worker's compensation insurance, training costs, conferences, safety expenses, medical examinations, fringe benefit tax, etc.

MATERIALS AND CONTRACTS

All expenditures on materials, supplies and contracts not classified under other headings. These include supply of goods and materials, legal expenses, consultancy, maintenance agreements, communication expenses, advertising expenses, membership, periodicals, publications, hire expenses, rental, leases, postage and freight etc. Local governments may wish to disclose more detail such as contract services, consultancy, information technology, rental or lease expenditures.

UTILITIES (GAS, ELECTRICITY, WATER, ETC.)

Expenditures made to the respective agencies for the provision of power, gas or water. Exclude expenditures incurred for the reinstatement of roadwork on behalf of these agencies.

INSURANCE

All insurance other than worker's compensation and health benefit insurance included as a cost of employment.

LOSS ON ASSET DISPOSAL

Loss on the disposal of fixed assets.

DEPRECIATION ON NON-CURRENT ASSETS

Depreciation expense raised on all classes of assets.

INTEREST EXPENSES

Interest and other costs of finance paid, including costs of finance for loan debentures, overdraft accommodation and refinancing expenses.

OTHER EXPENDITURE

Statutory fees, taxes, provision for bad debts, member's fees or State taxes. Donations and subsidies made to community groups.



STATEMENT OF FINANCIAL ACTIVITY FOR THE PERIOD ENDED 31 MAY 2019

BY NATURE OR TYPE

	_		YTD	YTD	Var. \$	
	Ref	Annual	Budget	Actual	(b)-(a)	Var.
	Note	Budget	(a)	(b)		
0 : 5 !: 6 ! (5 !::)	4/1.)	\$	\$	\$	\$	
Opening Funding Surplus (Deficit)	1(b)	1,182,914	1,182,914	1,364,143	181,229	A
Revenue from operating activities						
Rates	5	2,312,341	2,311,629	2,304,819	(6,810)	
Operating Grants, Subsidies and						
Contributions	10	1,301,012	1,258,754	1,504,121	245,367	
Fees and Charges		747,263	716,856	661,765	(55,091)	\blacksquare
Interest Earnings		50,952	33,802	44,657	10,855	
Other Revenue		246,207	237,881	227,277	(10,604)	
Profit on Disposal of Assets	6	37,133	37,133	74,205		
		4,694,908	4,596,055	4,816,844		
Expenditure from operating activities						
Employee Costs		(2,388,280)	(2,203,251)	(2,196,558)	6,693	
Materials and Contracts		(1,181,184)	(1,091,975)	(1,135,840)	(43,865)	\blacksquare
Utility Charges		(347,622)	(318,637)	(312,364)	6,273	
Depreciation on Non-Current Assets		(1,080,310)	(990,275)	(2,253,669)	(1,263,394)	\blacksquare
Interest Expenses		(37,824)	(34,938)	(34,939)	(1)	
Insurance Expenses		(184,537)	(184,537)	(187,634)	(3,097)	
Other Expenditure		(141,983)	(121,128)	(149,224)	(28,096)	\blacksquare
Loss on Disposal of Assets	6	(668)	(668)	(7,470)		
		(5,362,408)	(4,945,409)	(6,277,697)		
Operating activities excluded from budget						
Add back Depreciation		1,080,310	990,275	2,253,669	1,263,394	
Adjust (Profit)/Loss on Asset Disposal	6	(36,465)	(36,465)	(66,735)	(30,270)	
Adjust Provisions and Accruals		0	(14,566)	(14,566)	0	
Amount attributable to operating activities		376,345	589,890	711,515		
Investing activities						
Non-operating grants, subsidies and contributions	10	1,572,821	1,512,700	1,323,629	(189,071)	_
Proceeds from Disposal of Assets	6	230,000	230,000	265,405	35,405	×
Capital acquisitions	7	(3,261,493)	(3,152,200)	(3,549,077)	(396,877)	-
Amount attributable to investing activities	,	(1,458,672)	(1,409,500)	(1,960,043)	(330,877)	•
Figure don Australia						
Financing Activities		40.204	0.033	0.000		
Self-Supporting Loan Principal	0	18,201	9,032	9,033	1	
Transfer from Reserves	9	224,250	204,000	204,000	0	
Repayment of Debentures	8	(60,969)	(42,187)	(55,475)	(13,288)	
Transfer to Reserves	9	(282,069)	(20,880)	(20,880)	0	
Amount attributable to financing activities		(100,587)	149,965	136,678		
Closing Funding Surplus (Deficit)	1(b)	0	513,268	252,295		

KEY INFORMATION

Indicates a variance between Year to Date (YTD) Budget and YTD Actual data as per the adopted materiality threshold. Refer to Note 2 for an explanation of the reasons for the variance.

This statement is to be read in conjunction with the accompanying Financial Statements and Notes.



23 July 2019 Dated

NOTES TO THE STATEMENT OF FINANCIAL ACTIVITY FOR THE PERIOD ENDED 31 MAY 2019

NOTE 1(a) NET CURRENT ASSETS

SIGNIFICANT ACCOUNTING POLICIES

CURRENT AND NON-CURRENT CLASSIFICATION

In the determination of whether an asset or liability is current or non-current, consideration is given to the time when each asset or liability is expected to be settled. The asset or liability is classified as current if it is expected to be settled within the next 12 months, being the Council's operational cycle. In the case of liabilities where Council does not have the unconditional right to defer settlement beyond 12 months, such as vested long service leave, the liability is classified as current even if not expected to be settled within the next 12 months. Inventories held for trading are classified as current even if not expected to be realised in the next 12 months except for land held for resale where it is held as non current based on Council's intentions to release for sale.

EMPLOYEE BENEFITS

The provisions for employee benefits relates to amounts expected to be paid for long service leave, annual leave, wages and salaries and are calculated as follows:

(i) Wages, Salaries, Annual Leave and Long Service Leave (Short-term Benefits)

The provision for employees' benefits to wages, salaries, annual leave and long service leave expected to be settled within 12 months represents the amount the City has a present obligation to pay resulting from employees services provided to balance date. The provision has been calculated at nominal amounts based on remuneration rates the City expects to pay and includes related on-costs. (ii) Annual Leave and Long Service Leave (Long-term Benefits)

The liability for long service leave is recognised in the provision for employee benefits and measured as the present value of expected future payments to be made in respect of services provided by employees up to the reporting date using the project unit credit method.

Consideration is given to expected future wage and salary levels, experience of employee departures and periods of service. Expected future payments are discounted using market yields at the reporting date on national government bonds with terms to maturity and currency that match as closely as possible, the estimated future cash outflows. Where the City does not have the unconditional right to defer settlement beyond 12 months, the liability is recognised as a current liability.

PROVISIONS

Provisions are recognised when: The council has a present legal or constructive obligation as a result of past events; it is more likely than not that an outflow of resources will be required to settle the obligation; and the amount has been reliably estimated. Provisions are not recognised for future operating losses. Where there are a number of similar obligations, the likelihood that an outflow will be required in settlement is determined by considering the class of obligations as a whole. A provision is recognised even if the likelihood of an outflow with respect to any one of item included in the same class of obligations may be small.

INVENTORIES

Inventories are measured at the lower of cost and net realisable value. Net realisable value is the estimated selling price in the ordinary course of business less the estimated costs of completion and the estimated costs necessary to make the sale.



NOTES TO THE STATEMENT OF FINANCIAL ACTIVITY FOR THE PERIOD ENDED 31 MAY 2019

OPERATING ACTIVITIES NOTE 1(b) ADJUSTED NET CURRENT ASSETS

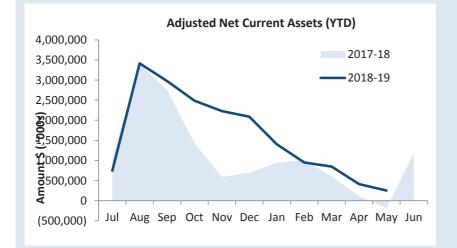
Adjusted Net Current Assets	Ref Note	Last Years Closing 30 June 2018	This Time Last Year 31 May 2018	Year to Date Actual 31 May 2019
Current Assets		\$	\$	\$
Cash Unrestricted	3	495,126	69,998	367,991
Cash Restricted	3		ŕ	
		1,177,376	1,239,997	994,256
Receivables - Rates	4	67,044	78,662	84,460
Receivables - Other	4	1,158,788	493,880	47,968
Loans receivable		18,201	8,897	9,169
Interest / ATO Receivable		0	0	0
Inventories	_	40,543	27,135	40,543
		2,957,077	1,918,568	1,544,388
Less: Current Liabilities				
Payables		(338,234)	(764,830)	(225,666)
Regional Refuse Group Accrued Funds		(63,001)	(93,001)	(63,001)
Provisions - Loans, Annual & Long Service Leave	_	(390,083)	(365,392)	(334,608)
		(791,318)	(1,223,223)	(623,276)
Unadjusted Net Current Assets		2,165,759	695,344	921,112
Adjustments and exclusions permitted by FM Reg 32				
Less: Cash reserves	3	(1,177,376)	(1,239,997)	(994,256)
Less: Loans receivable		(18,201)	(8,897)	(9,169)
Add: Provisions - Loans, Annual & Long Service Leave		393,961	365,392	334,608
Adjusted Net Current Assets		1,364,143	(188,157)	252,295

SIGNIFICANT ACCOUNTING POLICIES

Please see Note 1(a) for information on significant accounting polices relating to Net Current Assets.

KEY INFORMATION

The amount of the adjusted net current assets at the end of the period represents the actual surplus (or deficit if the figure is a negative) as presented on the Rate Setting Statement.



This Year YTD
Surplus(Deficit)
\$.25 M

Last Year YTD
Surplus(Deficit)



NOTE 2 EXPLANATION OF MATERIAL VARIANCES

The material variance thresholds are adopted annually by Council as an indicator of whether the actual expenditure or revenue varies from the year to date budget materially.

The material variance adopted by Council for the 2018/19 financial year is \$20,000.

Reporting Program	Var. \$	Var.	Timing/ Permanent	Explanation of Variance
	\$			
Revenue from operating activities				
Governance	(23,183)	•	Permanent	Traineeship Grant will not be received as per budget
General Purpose Funding - Other	38,050	A	Permanent	FAGs Grant Funding higher than budgeted
Law, Order and Public Safety	108,325	A	Permanent	DFES Grant - Bushfire Mitigation Activity Fund (MAF) not budgeted for which will be offset by expenditure.
Education and Welfare	(36,805)	▼	Timing	HACC 3rd Quarter payment less than budgeted.
Transport	81,452	A	Permanent	Direct Road Grant of \$42,674 and Profit on Sale of Asset higher than budgeted.
Economic Services	101,310	A	Permanent	Landcare payroll which is offset by expenditure. Caravan Park Fees higher than budgeted.
Other Property and Services	(29,516)	▼	Timing	Private works revenue less than budgeted.
Expenditure from operating activities				
Law, Order and Public Safety	(119,275)	•	Permanent	DFES Grant - Bushfire Mitigation Activity Fund (MAF) not budgeted for which will be offset by income.
Health	25,587	A	Timing	Waiting on IPN Invoice for September.
Education and Welfare	40,345	A	Timing	CACP expenditure under YTD Budget.
Community Amenities	(89,218)	•	Timing	Regional Refuse Group expenditure not budgeted for but will be offset by liability transfer at end of year. Refuse Expenditure over YTD budget but will be rectified at year end between reserve transfer and capital expenditure.
Recreation and Culture	(160,194)	▼	Permanent	Depreciation higher than budgeted due to valuations.
Transport	(1,058,385)	▼	Permanent	Depreciation higher than budgeted due to valuations.
Economic Services	(86,488)	▼	Permanent	Landcare payroll which is offset by income.
Other Property and Services	78,747	A	Timing	Private works & consultants under YTD budget. PWOH & POC over allocated which will balanced at year end.
Investing Activities				
Non-operating Grants, Subsidies and Contributions	(189,071)	•	Timing	Storm Damage claims being collated by Core Business and waiting on Main Roads approval for claims already submitted. Electronic sign contributions postponed to 19/20
Proceeds from Disposal of Assets	35,405	A	Permanent	Proceeds higher than budgeted for - will transfer savings to Plant Reserve at year end.
Capital Acquisitions	(396,877)	•	Timing	Town Centre Development, Medical Centre Upgrades, Electronic Sign, Cemetery Upgrades, Refuse Site, Airport Development, Footpath Program, and Capital Works Program under YTD Budget. Savings on Solar Panels at Pool, EHO Vehicle & Grader Changeover. Over budget on Sportsground Oval Reticulation and WANDRRA though WANDRRA will be offset by income.
KEY INFORMATION				



OPERATING ACTIVITIES NOTE 3 CASH AND INVESTMENTS

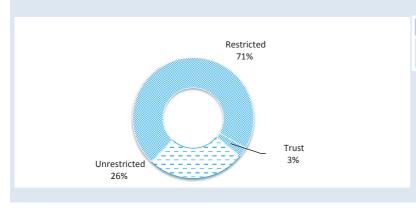
				Total		Interest	Maturity
Cash and Investments	Unrestricted	Restricted	Trust	YTD Actual	Institution	Rate	Date
	\$	\$	\$	\$			
Cash on Hand							
Petty Cash and Floats	1,350			1,350	N/A	Nil	On Hand
At Call Deposits							
Municipal Fund	63,917			63,917	NAB	Nil	At Call
Overnight Cash Deposit Facility	302,682			302,682	Treasury	1.20%	At Call
Municipal Cash Maximiser	42			42	NAB	0.40%	At Call
Trust Fund			36,090	36,090	NAB	Nil	At Call
Term Deposits							
Municipal Investment - Term Deposit		994,256		994,256	NAB	2.40%	28-Jun-19
Total	367,991	994,256	36,090	1,398,337			

SIGNIFICANT ACCOUNTING POLICIES

Cash and cash equivalents include cash on hand, cash at bank, deposits available on demand with banks and other short term highly liquid investments that are readily convertible to known amounts of cash and which are subject to an insignificant risk of changes in value and bank overdrafts. Bank overdrafts are reported as short term borrowings in current liabilities in the statement of financial position.

KEY INFORMATION

Cash and cash equivalents include cash on hand, cash at bank, deposits available on demand with banks and other short term highly liquid investments that are readily convertible to known amounts of cash and which are subject to an insignificant risk of changes in value and bank overdrafts. Bank overdrafts are reported as short term borrowings in current liabilities in the statement of financial position.



Total Cash	Unrestricted
\$1.4 M	\$.37 M



OPERATING ACTIVITIES NOTE 4 **RECEIVABLES**

Rates Receivable	30 June 2018	31 May 2019
	\$	\$
Opening Arrears Previous Years	43,311	67,044
Levied this year	2,469,127	2,542,892
Less Collections to date	(2,445,394)	(2,525,476)
Equals Current Outstanding	67,044	84,460
Net Rates Collectable	67,044	84,460
% Collected	0.00%	0.00%

Receivables - General	Current	30 Days	60 Days	90+ Days	Total
	\$	\$	\$	\$	\$
Receivables - General	26,121	3,673	7,066	21,343	58,202
Percentage	45%	6%	12%	37%	
Balance per Trial Balance					
Sundry debtors					58,202
GST receivable					0
Loans receivable - clubs/ir	nstitutions				9,169
Income in advance					0
Doubtful Debtors					(10,234)
					0
Total Receivables Genera	l Outstanding				57,137
Amounts shown above in	clude GST (where	applicable)			
	•				

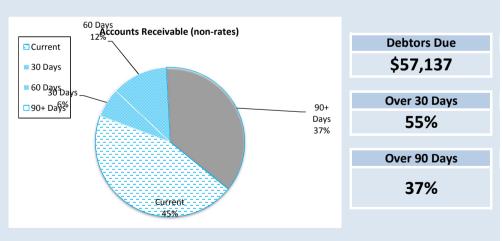
KEY INFORMATION

sold and services performed in the ordinary course of business.



SIGNIFICANT ACCOUNTING POLICIES

Trade and other receivables include amounts due from ratepayers for unpaid Trade and other receivables include amounts due from ratepayers for unpaid trates and service charges and other rates and service charges and other amounts due from third parties for goods amounts due from third parties for goods sold and services performed in the ordinary course of business. Receivables expected to be collected within 12 months of the end of the reporting period are classified as current assets. All other receivables are classified as non-current assets. Collectability of trade and other receivables is reviewed on an ongoing basis. Debts that are known to be uncollectible are written off when identified. An allowance for doubtful debts is raised when there is objective evidence that they will not be collectible.



39 23 July 2019

OPERATING ACTIVITIES NOTE 5 RATE REVENUE

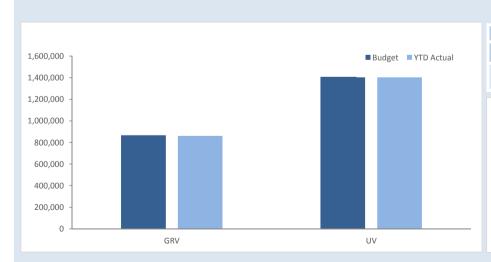
General Rate Revenue					Budge	et			YTD A	ctual	
		Number of	Rateable	Rate	Interim	Back	Total	Rate	Interim	Back	Total
	Rate in	Properties	Value	Revenue	Rate	Rate	Revenue	Revenue	Rates	Rates	Revenue
RATE TYPE	\$			\$	\$	\$	\$	\$	\$	\$	\$
Differential General Rate											
GRV	0.108072	746	7,960,431	860,300	4,000	1,500	865,800	860,300	-165	156	860,290
UV	0.007450	331	188,433,500	1,403,830	3,000	0	1,406,830	1,403,830	667	0	1,404,497
	Minimum \$										
GRV	560	148	280,079	82,880	0	0	82,880	82,880	0	0	82,880
UV	560	53	2,675,409	29,680	0	0	29,680	29,680	0	0	29,680
Sub-Totals Discount		1,278	199,349,419	2,376,690	7,000	1,500	2,385,190 (85,000)	2,376,689	502	156	2,377,347 (84,678)
Amount from General Rates							2,300,190				2,292,669
Ex-Gratia Rates							12,151				12,150
Total General Rates							2,312,341				2,304,819

40

KEY INFORMATION

SIGNIFICANT ACCOUNTING POLICIES

Rates, grants, donations and other contributions are recognised as revenues when the local government obtains control over the assets comprising the contributions. Control over assets acquired from rates is obtained at the commencement of the rating period or, where earlier, upon receipt of the rates.







23 July 2019 Dated

OPERATING ACTIVITIES NOTE 6 DISPOSAL OF ASSETS

				Budget				YTD Actual	
		Net Book				Net Book			
Asset Ref.	Asset Description	Value	Proceeds	Profit	(Loss)	Value	Proceeds	Profit	(Loss)
		\$	\$	\$	\$	\$	\$	\$	\$
P02	Deputy CEO Vehicle	12,453	27,000	14,547		16,650	27,273	10,623	
P08	EHO Vehicle	23,668	23,000		(668)	27,683	20,213		(7,470)
P12	Komatsu Grader	97,447	120,000	22,553		96,343	140,000	43,657	
P40	Isuzu Truck 13t	59,967	60,000	33		57,995	77,919	19,924	
		193,535	230,000	37,133	(668)	198,671	265,405	74,205	(7,470)

KEY INFORMATION

Proceeds on Sale							
Budget	YTD Actual	%					
\$230,000	\$265,405	115%					

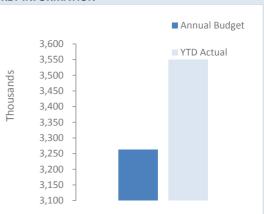
INVESTING ACTIVITIES NOTE 7 CAPITAL ACQUISITIONS

Cautad Associations			YTD Actual	YTD Budget
Capital Acquisitions	Annual Budget	YTD Budget	Total	Variance
	\$	\$	\$	\$
Land	40,000	40,000	0	40,000
Buildings	75,000	75,000	47,439	27,561
Plant & Equipment	619,000	619,000	610,665	8,335
Furniture & Equipment	66,450	50,250	13,817	36,433
Infrastructure - Roads	2,131,043	2,037,950	2,636,368	(598,418)
Footpaths	60,000	60,000	0	60,000
Infrastructure - Other	270,000	270,000	240,788	29,212
Capital Expenditure Totals	3,261,493	3,152,200	3,549,077	(396,877)
Capital Acquisitions Funded By:				
	\$	\$	\$	\$
Capital grants and contributions	1,582,821	1,512,700	1,323,629	189,071
Other (Disposals & C/Fwd)	230,000	230,000	265,405	(35,405)
Cash Backed Reserves				0
Recreation Development Reserve	15,000	0	15,000	(15,000)
Electronic Sign Reserve	10,250	0	0	0
Recreation Centre Equipment Reserve	4,000	0	4,000	(4,000)
Plant Replacement Reserve	90,000	0	90,000	(90,000)
Aerodrome Maintenance & Development Reserve	10,000	0	0	0
Refuse Waste Management Reserve	30,000	0	30,000	(30,000)
Land Development Reserve	40,000	0	40,000	(40,000)
Contribution - operations	1,249,422	1,409,500	1,781,043	(371,543)
Capital Funding Total	3,261,493	3,152,200	3,549,077	(396,877)

SIGNIFICANT ACCOUNTING POLICIES

All assets are initially recognised at cost. Cost is determined as the fair value of the assets given as consideration plus costs incidental to the acquisition. For assets acquired at no cost or for nominal consideration, cost is determined as fair value at the date of acquisition. The cost of non-current assets constructed by the local government includes the cost of all materials used in the construction, direct labour on the project and an appropriate proportion of variable and fixed overhead. Certain asset classes may be revalued on a regular basis such that the carrying values are not materially different from fair value. Assets carried at fair value are to be revalued with sufficient regularity to ensure the carrying amount does not differ materially from that determined using fair value at reporting date.

KEY INFORMATION



Acquisitions	Annual Budget	YTD Actual	% Spent
	\$3.26 M	\$3.55 M	109%
Capital Grant	Annual Budget	YTD Actual	% Received
	\$1.58 M	\$1.32 M	84%

INVESTING ACTIVITIES NOTE 7 CAPITAL ACQUISITIONS (CONTINUED)

Capital Expenditure Total Level of Completion Indicators



Percentage YTD Actual to Annual Budget
Expenditure over budget highlighted in red.

% of Completion

on # Level of completion indicator, please see table at the end of this note for further c

		Account Number	Annual Budget	YTD Budget	YTD Actual	YTD Variance
(Capital Expenditure		20.0800			
	Land					
	Town Centre Development	E167784	(40,000)	(40,000)	0	40,000
	·		(40,000)	(40,000)	0	40,000
	Buildings		, , ,	, , ,		,
	Medical Centre Upgrades	E167702	(20,000)	(20,000)	(9,580)	10,420
	Solar Panels - Various Buildings	E167430	(35,000)	(35,000)	(22,953)	12,047
	Depot - Amenity Room Upgrades	E167458	(20,000)	(20,000)	(14,906)	5,094
			(75,000)	(75,000)	(47,439)	27,561
	Plant & Equipment			, , ,		
	Deputy CEO Vehicle (P02)	E167746	(43,000)	(43,000)	(43,182)	(182)
	EHO/BS Vehicle (P08)	E167747	(43,000)	(43,000)	(31,570)	11,430
	Komatsu Grader (P12)	PE1901	(350,000)	(350,000)	(342,500)	7,500
	Isuzu Truck 13t (P40)	PE1902	(173,000)	(173,000)	(186,140)	(13,140)
	Slasher for Bobcat	PE1903	(10,000)	(10,000)	(7,273)	2,727
			(619,000)	(619,000)	(610,665)	8,335
	Furniture & Equipment					
	IT Upgrade Project	E167742	(10,000)	(10,000)	(13,817)	(3,817)
	Electronic Advertising Sign	E167278	(40,250)	(40,250)	0	40,250
	Rec Centre - Commercial Exhaust Hood	FE1901	(8,000)	0	0	0
	Wetlands Park - Playground Equipment	FE1902	(8,200)	0	0	0
			(66,450)	(50,250)	(13,817)	36,433
	Infrastructure - Roads					
	Capital Works Program	E167103	(1,117,083)	(1,023,990)	(999,028)	24,962
	WANDRRA Capital Works	E147125	(1,013,960)	(1,013,960)	(1,637,340)	(623,380)
			(2,131,043)	(2,037,950)	(2,636,368)	(598,418)
	Footpaths					
	Footpath Program	E167124	(60,000)	(60,000)	0	60,000
			(60,000)	(60,000)	0	60,000
	Infrastructure - Other					
	Cemetery Upgrade	E167191	(63,000)	(63,000)	(54,575)	8,425
	Refuse Site - Storage Shed, Cardboard & Skip Bins	E167753	(30,000)	(30,000)	(28,570)	1,430
	Sportsground Oval - Reticulation	E167758	(50,000)	(50,000)	(66,860)	(16,860)
	Airport Development	IO1901	(40,000)	(40,000)	(5,723)	34,277
	Airport - Reseal Taxiway	101902	(15,000)	(15,000)	(14,776)	224
	Townscape	E167136	(72,000)	(72,000)	(70,284)	1,716
			(270,000)	(270,000)	(240,788)	29,212
			(3,261,493)	(3,152,200)	(3,549,077)	(396,877)



FINANCING ACTIVITIES

NOTE 8

BORROWINGS

Principal

				Princ	ipal	Prin	cipal	Interest		
Information on Borrowings		New	Loans	Repay	ments	Outst	anding	Repayı	nents	
Particulars	30 Jun 2018	Actual	Budget	Actual	Budget	Actual	Budget	Actual	Budget	
	\$	\$	\$	\$	\$	\$	\$	\$	\$	
Recreation and Culture										
Loan 131 - Recreation Centre Development	67,982	0	0	4,300	8,738	63,682	59,244	2,172	4,207	
Loan 139 - Swimming Pool Redevelopment	239,319	0	0	12,035	12,035	227,284	227,284	12,001	12,001	
Other Property and Services										
Loan 137 - Staff Housing	180,880	0	0	11,285	12,342	169,595	168,538	9,701	10,552	
Loan 138 - Doctor Housing	96,812	0	0	9,653	9,653	87,159	87,159	5,921	5,921	
	584,993	0	0	37,274	42,768	547,719	542,225	29,796	32,681	
Self supporting loans										
Recreation and Culture										
Loan 141 - Wagin Ag Society (SSL)	173,708	0	0	18,201	18,201	155,507	155,507	5,143	5,143	
	173,708	0	0	18,201	18,201	155,507	155,507	5,143	5,143	
Total	758,701	0	0	55,475	60,969	703,226	697,732	34,939	37,824	
All debenture repayments were financed by general purpose revenue.										

SIGNIFICANT ACCOUNTING POLICIES

All loans and borrowings are initially recognised at the fair value of the consideration received less directly attributable transaction costs. After initial recognition, interest-bearing loans and borrowings are subsequently measured at amortised cost using the effective interest method. Fees paid on the establishment of loan facilities that are yield related are included as part of the carrying amount of the loans and borrowings.

80rrowings 62,000 61,000 60,000 59,000 58,000 57,000 56,000 55,000 54,000 53,000 52,000

KEY INFORMATION

All loans and borrowings are initially recognised at the fair value of the consideration received less directly attributable transaction costs. After initial recognition, interest-bearing loans and borrowings are subsequently measured at amortised cost using the effective interest method. Fees paid on the establishment of loan facilities that are yield related are included as part of the carrying amount of the loans and borrowings.

	Repayments
	\$55,475
Interest Earned	Interest Expense
\$44,657	\$34,939
Reserves Bal	Loans Due
\$.99 M	\$.7 M

1996

23 July 2019 Dated

FINANCING ACTIVITIES

NOTE 9

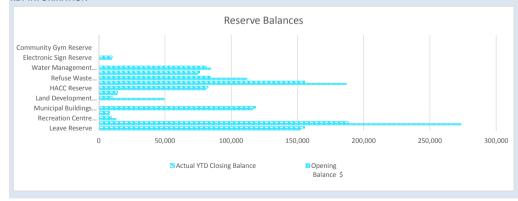
RESERVES

Cash Backed Reserve

				Budget Transfers		Budget Transfers	Actual Transfers		
	Opening	Budget Interest	Actual Interest	In	Actual Transfers In	Out	Out	Budget Closing	Actual YTD Closing
Reserve Name	Balance	Earned	Earned	(+)	(+)	(-)	(-)	Balance	Balance
	\$	\$	\$	\$	\$	\$	\$	\$	\$
Leave Reserve	152,499	3,812	2,839	0	0	0	0	156,311	155,338
Plant Replacement Reserve	273,536	7,338	4,635	0	0	(90,000)	(90,000)	190,874	188,171
Recreation Centre Equipment Reserve	13,389	335	229	1,800	0	(4,000)	(4,000)	11,524	9,618
Aerodrome Maintenance & Development Reserve	7,988	200	149	5,200	0	(10,000)	0	3,388	8,136
Municipal Buildings Reserve	116,210	2,905	2,163	0	0	0	0	119,115	118,373
Admin Centre Furniture, Equipment & IT Reserve	494	0	9	0	0	0	0	494	503
Land Development Reserve	49,515	1,238	719	0	0	(40,000)	(40,000)	10,753	10,233
Community Bus Reserve	14,075	413	262	0	0	0	0	14,488	14,337
HACC Reserve	81,013	3,495	1,508	0	0	0	0	84,508	82,521
Recreation Development Reserve	187,019	4,675	3,304	70,000	0	(35,000)	(35,000)	226,694	155,323
Refuse Waste Management Reserve	112,034	2,301	1,933	51,058	0	(30,000)	(30,000)	135,393	83,967
Refuse Site Rehabilitation Reserve	74,885	1,872	1,394	21,059	0	0	0	97,816	76,279
Water Management Reserve	84,718	2,118	1,552	0	0	(5,000)	(5,000)	81,836	81,270
Town Drainage Reserve	0	0	0	0	0	0	0	0	0
Electronic Sign Reserve	10,000	250	186	0	0	(10,250)	0	0	10,186
Emergency/Bushfire Control Reserve	0	0	0	50,000	0	0	0	50,000	0
Community Gym Reserve	0	0	0	2,000	0	0	0	2,000	0
Sportsground Precinct Redevelopment Reserve	0	0	0	50,000	0	0	0	50,000	0
	1,177,376	30,952	20,880	251,117	0	(224,250)	(204,000)	1,235,195	994,256

45

KEY INFORMATION





NOTE 10 GRANTS AND CONTRIBUTIONS

Grants and Contributions

	Annual Budget	YTD Budget	YTD Actual	YTD Variance
erating grants, subsidies and contributions				
General Purpose Funding				
Grants Commission - General	420,780	420,780	446,018	25,238
Grants Commission - Roads	211,141	211,141	226,861	15,720
Governance				
Youth Development Trainee	20,000	0	0	0
Law, Order and Public Safety				
DFES Grant - Operating Bush Fire Brigade	59,000	44,250	44,250	C
DFES Grant - Bushfire Mitigation Activity Fund (MAF)	0	0	111,000	111,000
DFES Grant - All West Australians Reducing Emergencies (AWARE)	0	0	3,800	3,800
DFES Grant - Operating SES	26,934	20,201	20,243	42
Education and Welfare				
HACC Recurrent Grant	338,606	338,606	316,410	(22,196
Recreation and Culture				
Thank A Volunteer Grant	1,000	1,000	800	(200)
Lotterywest - Wagin Street Carnival	0	0	7,217	7,217
Mental Health Week Grant Funding	0	0	700	700
Transport				
Direct Road Grants	68,247	68,247	110,921	42,674
Regional Airports Development Scheme (RADs)	10,589	0	10,522	10,522
erating grants, subsidies and contributions Total	1,156,297	1,104,225	1,298,742	194,518
n-operating grants, subsidies and contributions				
Community Amenities				
Contributions to Cemetery Upgrade	8,000	8,000	0	(8,000
Recreation and Culture	0,000	3,000	ŭ	(0,000
Public Open Space Funds for Playground Equipment	8,200	8,200	0	(8,200
Electronic Sign Contributions	20,000	20,000	909	(19,091
Transport				(==,===
Road Project Grants	300,605	240,484	246,084	5,600
Main Roads Bridge Grant	0	0	136,068	136,068
Roads To Recovery Grant	222,056	222,056	222,056	100,000
WANDRRA Storm Damage	1,013,960	1,013,960	718,512	(295,448
n-operating grants, subsidies and contributions Total	1,572,821	1,512,700	1,323,629	(189,071
	2,729,118	2,616,925	2,622,371	5,447



NOTE 11 TRUST FUND

Funds held at balance date over which the Shire has no control and which are not included in this statement are as follows:

	Opening			Closing
- · · · ·	Balance	Amount	Amount	Balance
Description	01 Jul 2018	Received	Paid	31 May 2019
	\$	\$	\$	Ş
Deposits - Town Hall	800	300	0	1,100
Deposits - Community Bus	900	1,650	(1,500)	1,050
Deposits - Rec Ctr & EFP	2,962	1,800	(2,400)	2,362
Deposits - Animal Trap	0	100	(50)	50
BCITF	0	360	(320)	40
Deposit - Community Gym Key	2,190	2,070	(1,260)	3,000
Building Services Levy	0	1,550	(934)	617
Nomination Deposits	160	0	0	160
Pre-Paid Rates	0	0	0	0
Other Deposits	3,679	3,150	(150)	6,679
Unclaimed Monies	1,733	0	0	1,733
Transport Licensing	14,862	0	(14,862)	0
Bank Charges	0	0	0	0
Banking Errors	0	0	0	0
Deposit - Refuse Site Key	20	0	0	20
In Lieu of Public Open Space	8,200	0	0	8,200
Staff Christmas Fund	9,030	12,180	(17,670)	3,540
Trust Accounts Receivable	-460	0	0	(460)
Cemetery Shelter Contributions	8,000	0	0	8,000
	52,076	23,160	(39,146)	36,090



SHIRE OF WAGIN STATEMENT OF OPERATING INCOME AND EXPENDITURE FOR THE PERIOD ENDED 31 MAY 2019

COA	Description	Туре	Annual Budget	YTD Budget	YTD Actual
	General Purpose Funding				
	Rate Revenue				
1031005	GRV	Inc	860,300	860,300	860,300
1031010	GRV Minimums	Inc	82,880	82,880	82,880
1031015	UV	Inc	1,403,830	1,403,830	1,403,830
1031020	UV Minimums	Inc	29,680	29,680	29,680
1031025	GRV Interim Rates	Inc	4,000	3,663	(165)
1031030	UV Interim Rates	Inc	3,000	2,750	667
1031035	Back Rates	Inc	1,500	1,375	156
1031040	Ex-Gratia Rates (CBH)	Inc	12,151	12,151	12,150
1031045	Discount Allowed	Inc	(85,000)	(85,000)	(84,678)
1031050	Instalment Admin Charge	Inc	10,000	10,000	7,509
1031055	Account Enquiry Fee	Inc	4,000	3,663	1,705
1031060	(Rate Write Offs)	Inc	(5,000)	(5,000)	(10,037)
1031065	Penalty Interest	Inc	10,000	9,163	11,025
1031070	Emergency Services Levy	Inc	111,107	111,107	110,943
1031075	ESL Penalty Interest	Inc	500	462	585
1031090	Rate Legal Charges	Inc	10,000	9,163	4,820
			2,452,948	2,450,187	2,431,370
E031005	Valuation Expenses	Exp	(12,000)	(11,587)	(7,852)
E031010	Legal Costs/Expenses	Exp	(500)	(462)	(3,121)
E031015	Title Searches	Exp	(1,000)	(913)	(316)
E031020	Rate Recovery Expenses	Exp	(10,000)	(9,163)	(7,305)
E031025	Printing Stationery Postage	Exp	(2,500)	(2,500)	(1,883)
E031030	Emergency Services Levy	Exp	(111,107)	(111,107)	(111,011)
E031040	Rate Refunds	Exp	(1,500)	(1,500)	(===,===,
E031041	Rates & Rubbish Waivers/Concessions	Exp	(2,858)	(2,858)	(2,762)
E031100	Administration Allocated	Exp	(91,316)	(83,710)	(83,710)
			(232,781)	(223,800)	(217,960)
	Other General Purpose Funding				
1032005	Grants Commission General	Inc	420,780	420,780	446,018
1032010	Grants Commission Roads	Inc	211,141	211,141	226,861
1032020	Administration Rental	Inc	36,000	33,000	33,000
1032025	Photocopies, Publications, PA & Projector Hire	Inc	1,500	1,375	860
1032030	Reimbursements	Inc	100	100	0
1032035	SS Loans Interest & GFee Reimb.	Inc	6,343	3,240	3,248
1032040	Bank Interest	Inc	10,000	9,163	13,466
1032045	Reserves Interest	Inc	30,952	15,476	20,880
1032055	Commissions & Recoups	Inc	700	0	0
	·		717,516	694,275	744,333
E032005	Bank Fees and Charges	Exp	(13,000)	(9,413)	(8,237)
E032015	Interest on Loans	Exp	(37,824)	(34,938)	(34,939)
E032030	Audit Fees & Other Services	Exp	(15,000)	(15,000)	(6,202)
E032035	Administration Allocated	Exp	(105,014)	(96,261)	(96,261)
2032033	, tallimistration, thotated	EAP .	(170,838)	(155,612)	(145,639)
	Total General Purpose Income		3,170,464	3,144,462	3,175,702
	Total General Purpose Expenditure	-	(403,619)	(379,412)	(363,599)
	, ,	_	(,)	(/ /	(222)2231
	Governance				



COA	Description	Туре	Annual Budget	YTD Budget	YTD Actual
10.44.020	Members of Council	1	4.000	4 000	4 000
1041020	Other Income Relating to Members	Inc	1,000 1,000	1,000 1,000	1,036 1,036
			1,000	1,000	1,030
E041005	Sitting Fees	Exp	(18,750)	(14,064)	(10,625)
E041010	Training	Exp	(2,000)	(1,500)	(355)
E041015	Members Travelling	Exp	(2,000)	(1,500)	(274)
E041025	Election Expenses	Exp	(1,500)	(1,500)	(49)
E041030	Other Expenses	Exp	(5,000)	(4,587)	(2,345)
E041035	Conference Expenses	Exp	(12,000)	(12,000)	(10,197)
E041040	Presidents Allowance	Exp	(12,000)	(9,000)	(6,000)
E041045	Deputy Presidents Allowance	Exp	(3,000)	(2,250)	(1,500)
E041055	Refreshments and Receptions	Exp	(14,000)	(12,837)	(12,404)
E041060 E041065	Presentations Insurance	Exp	(2,000) (9,413)	(1,837) (9,413)	(3,187) (9,413)
E041003	Public Relations	Exp Exp	(500)	(462)	(311)
E041075	Subscriptions	Ехр	(25,000)	(25,000)	(24,832)
E041100	Administration Allocated	Exp	(100,605)	(92,224)	(92,224)
20.1220		-//	(207,768)	(188,174)	(173,716)
			(- ,,	(/ /	(2, 2,
	Other Governance				
1042030	Profit on Sale of Asset	Inc	14,547	14,547	10,623
1042045	Admin Reimbursements	Inc	25,000	24,587	5,292
			39,547	39,134	15,915
E042005	Administration Salaries	Exp	(664,702)	(613,571)	(606,325)
E042010	Administration Superannuation	Exp	(76,294)	(70,425)	(68,253)
E042011	Loyalty Allowance	Exp	(6,647)	(6,135)	(5,635)
E042012	Housing Allowance Admin	Exp	(16,840)	(15,917)	(16,609)
E042015	Insurance	Exp	(23,036)	(23,036)	(23,036)
E042020	Staff Training	Exp	(16,000)	(14,663)	(8,525)
E042030	Printing & Stationery	Exp	(26,000)	(23,837)	(23,390)
E042035	Phone, Fax & Modem	Exp	(14,000)	(12,837)	(9,068)
E042040	Office Maintenance	Exp	(52,797)	(48,712)	(45,404)
E042045 E042050	Advertising Office Equipment Maintenance	Exp	(8,000) (3,000)	(7,337)	(6,828) (3,086)
E042050 E042055	Postage & Freight	Exp Exp	(4,000)	(2,750) (3,663)	(3,393)
E042060	Vehicle Running Expenses	Ехр	(7,000)	(6,413)	(7,707)
E042065	Legal Expenses	Exp	(3,000)	(2,750)	(1,465)
E042070	Garden Expenses	Exp	(8,000)	(7,326)	(10,856)
E042075	Conference & Training	Exp	(12,000)	(11,000)	(8,930)
E042080	Computer Support	Exp	(70,000)	(68,337)	(76,767)
E042085	Other Expenses	Exp	(1,000)	(913)	(1,505)
E042090	Administration Allocated	Exp	(198,399)	(181,863)	(181,863)
E042095	Fringe Benefits Tax	Exp	(12,000)	(9,000)	(9,505)
E042100	Staff Uniforms	Exp	(4,000)	(3,663)	(3,872)
E042120	Depreciation - Other Governance	Exp	(60,000)	(55,000)	(60,860)
E042125	Less Administation Allocated	Exp	1,117,816	1,024,672	1,024,661
E042155	Lease of Photocopier	Ехр	(2,500) (171,399)	(2,288) (166,764)	(2,222)
			(171,399)	(100,704)	(100,445)
	Total Governance Income		40,547	40,134	16,951
	Total Governance Expenditure	-	(379,167)	(354,938)	(334,157)
	Law, Order & Public Safety				
	Fire Prevention				
1051010	BFB Operating Grant	Inc	59,000	44,250	44,250
1051015	Sale of Fire Maps	Inc	300	275	136
1051025	Reimbursements	Inc	12,000	12,000	14,536
1051030	Bush Fire Infringements	Inc	1,500	1,500	1,128

COA	Description	Туре	Annual Budget	YTD Budget	YTD Actual
1051035	ESL Admin Fee	Inc	4,000	4,000	4,000
1051070	Other Bushfire Grants Income	Inc	0	0	114,800
1051075	SES Operating Grant	Inc	26,934	20,201	20,243
			103,734	82,226	199,093
E051005	BFB Operation Expenditure	Exp	(59,000)	(55,915)	(58,830)
E051010	Communication Mtce	Exp	(4,000)	(3,672)	(2,182)
E051015	Advertising & Other Expenses	Exp	(4,000)	(4,000)	(1,935)
E051020	Fire Fighting/Emergency Services Expenses	Exp	(4,000)	(3,674)	(1,717)
E051025	Town Block Burn Off	Exp	(5,000)	(4,587)	(11,840)
E051040	Other Bushfire Grants Expenditure	Exp	(2,464)	(2,464)	(133,206)
E051060	SES Operation Expenditure	Exp	(26,990)	(24,958)	(13,237)
E051100	Administration Allocated	Exp	(58,433)	(53,559)	(53,559)
E051190	Depreciation - Fire Prevention	Exp	(24,000)	(22,000)	(22,506)
			(187,887)	(174,829)	(299,012)
	Animal Control				
1052005	Dog Fines and Fees	Inc	7,500	6,875	4,895
1052006	Cat Fines and Fees	Inc	300	275	0
1052010	Hire of Animal Traps	Inc	50	50	55
1052015	Dog Registration	Inc	8,000	7,663	6,979
1052016	Cat Registration	Inc	1,000	962	486
1052020	Reimbursements	Inc	500	375	0
		•	17,350	16,200	12,415
E052005	Ranger Salary	Exp	(9,000)	(8,250)	(10,304)
E052007	Ranger Telephone	Exp	(1,200)	(1,100)	(900)
E052010	Pound Maintenance	Exp	(1,042)	(946)	(97)
E052015	Dog Control Insurance	Exp	(657)	(657)	(657)
E052020	Legal Fees	Exp	(500)	(462)	0
E052025	Training & Conference	Exp	(2,000)	(1,826)	0
E052030	Ranger Services Other	Exp	(30,000)	(27,511)	(32,903)
E052035	Administration Allocated	Exp	(25,781)	(23,628)	(23,628)
E052190	Depreciation - Animal Control	Exp	(1,600)	(1,463)	(1,509)
	•		(71,780)	(65,843)	(69,998)
	Other Law, Order & Public Safety				
1053005	Abandoned Vehicles/Fines	Inc	50	50	0
1053040	Safer Wagin Income	Inc	15,000	15,000	10,293
			15,050	15,050	10,293
E053005	Abandoned Vehicles	Evn	(800)	(737)	0
E053003	Emergency Services	Exp Exp	(800)	(737)	(92)
E053040	Safer Wagin Expenditure	Ехр	(500)	(462)	(364)
E053045	CCTV & Security	Exp	(14,500)	(13,288)	(6,013)
E053055	Mosquito Control	Exp	(12,000)	(11,000)	(9,956)
2033033	Woodulto Control	LVb -	(27,800)	(25,487)	(16,425)
	Total Law, Order & Public Safety Income		136,134	113,476	221,800
	Total Law, Order & Public Safety Income Total Law, Order & Public Safety Expenditure	-	(287,467)	(266,159)	(385,434)
	Total Law, Order & Public Safety Experiatione	-	(207,407)	(200,133)	(303,434)
	Health				
	Maternal & Infant Health				
E071005	Medical Centre Mtce - Infant Health Centre	Exp	(11,839)	(10,846)	(5,795)
			(11,839)	(10,846)	(5,795)
	Preventative Services - Admin & Inspections				
1074005	Food Licences & Fees	Inc	1,300	1,188	568
1074015	Contrib. Regional Health Scheme	Inc	62,000	57,230	49,641
		•	63,300	58,418	50,209



COA	Description	Туре	Annual Budget	YTD Budget	YTD Actual
E074005	EHO Salary	Exp	(99,290)	(91,653)	(89,562)
E074010	EHO Superannuation	Ехр	(9,645)	(8,904)	(8,147)
E074015	Other Control Expenses	Ехр	(10,000)	(9,341)	(11,496)
E074020	EHO/Building Surveyor Vehicle Expenses	Exp	(8,000)	(7,361)	(4,650)
E074030	Conferences & Training	Ехр	(3,000)	(2,750)	(4,117)
E074035	Loss on Sale of Asset	Exp	(668)	(668)	(7,470)
E074100	Administration Allocated	Exp	(27,329)	(25,047)	(25,047)
E074190	Depreciation - Prevent Services	Exp	(5,000)	(4,587)	(5,254)
			(162,932)	(150,311)	(155,743)
	Oth an Haalah		, , ,	, , ,	, ,
1076010	Other Health Rent - Medical Centre-Dentist	Inc	4 100	2 020	2 400
		Inc	4,188	3,839	3,490
1076015	Reimbursements - IPN Medical	Inc	1,000	0	2 844
1076020	Meeting Room Fees Reimbursements - Dr Norris	Inc	2,500	2,288	2,844
1076040	Reimbursements - Dr Norris	Inc	500	6 127	6 224
			8,188	6,127	6,334
E076020	Medical Centre Mtce - Dr & Dentist Surgery	Exp	(11,549)	(10,716)	(7,162)
E076025	Depreciation - Other Health	Exp	(20,000)	(18,337)	(18,966)
E076030	Doctors Vehicle Mtce	Exp	(2,500)	(2,342)	(2,630)
E076040	IPN Medical Services	Exp	(46,665)	(34,998)	(11,666)
			(80,714)	(66,393)	(40,424)
	Health - Preventative Services				
E077010	Analytical Expenses	Exp	(460)	(460)	(459)
			(460)	(460)	(459)
	Total Health Income	-	71,488	64,545	56,543
	Total Health Expenditure	-	(255,945)	(228,010)	(202,423)
	Education & Welfare				
	Pre Schools				
1083035	Day Care Lease	Exp	8,208	7,524	7,403
1083036	Day Care Reimbursements	Exp	5,000	5,000	2,260
			13,208	12,524	9,663
E080010	Kindegarten Maintenance (Daycare)	Exp	(10,970)	(10,137)	(8,467)
E080190	Depreciation - Pre-Schools	Exp	(5,000)	(4,587)	(4,965)
			(15,970)	(14,724)	(13,432)
	Other Education				
E081020	School Oval Mtce	Exp	0	0	(54)
E081030	Contribution - Wagin Youth Care	Exp	(2,200)	(2,200)	(2,200)
	Ç		(2,200)	(2,200)	(2,254)
	HACC Program				
1082010	HACC Recurrent Grant	Inc	338,606	338,606	316,410
1082015	Meals on Wheels	Inc	20,000	18,337	11,596
1082020	HACC Fee for Service	Inc	35,000	32,087	27,079
		-	393,606	389,030	355,085
E082010	Co-ordinator Salary	Exp	(65,000)	(60,000)	(63,756)
E082015	Home Mtce Salary	Exp	(21,000)	(19,384)	(18,156)
E082020	Respite Salaries	Exp	(1,200)	(1,100)	0
E082025	Home Help Salaries	Exp	(145,000)	(133,846)	(133,244)
E082030	Superannuation	Exp	(20,000)	(18,461)	(19,023)
E082035	Other Expenses	Exp	(3,000)	(2,750)	(4,814)
E082040	Travelling - Mileage	Exp	(18,000)	(16,500)	(18,217)
E082045	Staff Training	Exp	(2,000)	(1,837)	(7,606)



COA	Description	Туре	Annual Budget	YTD Budget	YTD Actual
E082050	Staff Training Salaries	Ехр	(3,000)	(2,750)	(3,926)
E082055	Subscriptions	Ехр	(5,000)	(4,712)	(4,898)
E082060	Telephone & Postage	Ехр	(3,000)	(2,750)	(3,567)
E082065	Advertising & Stationery	Ехр	(500)	(462)	(462)
E082070	Insurance	Exp	(6,133)	(6,133)	(6,133)
E082075	Office Accommodation	Exp	(36,000)	(33,000)	(33,000)
E082080	Plant & Equipment Mtce	Ехр	(9,000)	(8,425)	(10,616)
E082085	Consumable Supplies	Exp	(5,000)	(4,587)	(1,601)
E082090	Expenditure from Donations	Exp	(4,273)	(3,916)	(2,030)
E082100	Administration Allocated	Exp	(30,290)	(27,764)	(27,764)
E082100	Meals on Wheels Expenditure	-	(24,000)		
E082110	·	Exp		(22,000)	(15,567)
	HACC Growth Funding Expenditure	Exp	(22,500)	(20,614)	(1,326)
E082190	Depreciation - HACC	Exp	(12,000)	(11,000)	(23,283)
			(435,896)	(401,991)	(398,989)
	Other Welfare				
1083010	Wagin Frail Aged Reimb	Inc	6,952	6,952	6,952
			6,952	6,952	6,952
E083010	Wagin Frail Aged Exp	Exp	(6,952)	(6,952)	(6,952)
E083020	Comm. Aged Care Expenses	Exp	(39,479)	(36,190)	(85)
			(46,431)	(43,142)	(7,037)
	Total Education & Welfare Income	-	413,766	408,506	371,701
	Total Education & Welfare Expenditure	-	(500,497)	(462,057)	(421,712)
	Total Education & Wellare Expenditure	-	(300,497)	(402,037)	(421,712)
	Community Amenities				
	Sanitation - Household Refuse				
1101005		lno	240 400	240 400	220 072
1101005	Domestic Collection	Inc	240,400	240,400	238,073
1102020	Refuse Site Fees	Inc	20,000	18,337	15,854
			260,400	258,737	253,927
E101005	Domestic Refuse Collection	Exp	(76,733)	(70,334)	(49,842)
E101010	Recycling Pick-Up	Exp	(62,530)	(57,321)	(58,019)
E101015	Refuse Site Mtce	Exp	(111,520)	(102,229)	(138,218)
E101015	Refuse Site Attendant	Ехр	0	0	(1,218)
1101023	nerase site /teenaane	LAP	(250,783)	(229,884)	(247,297)
	Sanitation - Other				
1102002	Commercial Collection Charges	Inc	64,000	64,000	64,000
1102005	Reimbursement Drummuster	Inc	4,000	0	0
1102010	Charges Bulk Rubbish	Inc	13,800	12,650	13,382
			81,800	76,650	77,382
E102005	Commercial Collection	Exp	0	0	(11,933)
E102010	Bulk Rubbish Collection	Exp	(13,800)	(12,650)	(13,655)
E101020	Chemical Drum Disposal Costs	Exp	(5,500)	0	0
E102190	Depreciation - Sanitation	Exp	(7,000)	(6,413)	(11,272)
			(26,300)	(19,063)	(36,860)
			(==,===,	(==,===,	(55,555)
	Sewerage				
1104005	Septic Tank Fees	Inc	500	500	215
			500	500	215
E104005	Sewerage Treatment Plant	Ехр	(500)	(424)	(29)
		_	(500)	(424)	(29)
	Regional Refuse Group				
E102007	Regional Refuse Group Expenses	Exp	0	0	(25,930)
			0	0	(25,930)
					•



COA	Description	Туре	Annual Budget	YTD Budget	YTD Actual
	Town Planning				
1106005	Planning Fees	Inc	3,000	2,750	2,915
	-	•	3,000	2,750	2,915
E106005	Town Planning Expenses	Exp	(25,000)	(22,913)	(33,082)
E106100	Administration Allocated	Exp	(30,485)	(27,940)	(27,940)
			(55,485)	(50,853)	(61,022)
	Other Community Amenities				
1107005	Cemetery Fees	Inc	15,000	13,750	8,296
1107010	Community Bus Income	Inc	4,000	3,663	3,433
I107025	Other Community Amenities Contributions	Inc	8,000 27,000	8,000 25,413	0 11,729
F40700F	Country Miss	.			
E107005	Cemetery Mtce Public Convenience Mtce	Exp	(24,020)	(22,015)	(37,280)
E107010 E107015	Community Bus Operating	Exp Exp	(56,965) (4,000)	(52,267) (3,785)	(60,060) (2,274)
E107013	Administration Allocated	Ехр	(61,233)	(56,133)	(56,133)
E107190	Depreciation - Other Comm Amenities	Ехр	(43,000)	(39,413)	(36,172)
	4		(189,218)	(173,613)	(191,919)
	Total Community Amenities Income		372,700	364,050	346,167
	Total Community Amenities Expenditure		(522,286)	(473,837)	(563,055)
	Recreation & Culture				
	Public Halls & Civic Centres				
1111005	Town Hall Hire	Inc	2,000	1,837	786
1111010	Reimbursements	Inc	100	100	0
I111015	Town Hall Lease -L Piesse	Inc	4,632	4,246	3,853
			6,732	6,183	4,639
E111005	Town Hall Mtce	Exp	(22,091)	(20,570)	(21,032)
E111010	Other Halls Mtce	Exp	(6,000)	(5,533)	(2,441)
E111190	Depreciation - Public Halls	Ехр	(53,000)	(48,587)	(50,902)
			(81,091)	(74,690)	(74,375)
	Swimming Pool				
I112010	Swimming Pool Admission	Inc	38,000	38,000	29,569
1112015	Swimming Pool Miscellaneous Income	Inc	100	100	136
I112020	Reimbursements	Inc	600 38,700	600 38,700	136 29,841
E112005	Pool Staff Salary	Ехр	(72,000)	(72,000)	(54,770)
E112010	Superannuation	Exp	(6,200)	(6,200)	(4,621)
E112015	Swimming Pool Maintenance	Exp	(122,540)	(113,008)	(100,140)
E112020 E112190	Swimming Pool Other Expenses Depreciation - Swimming Pools	Exp	(5,000) (44,000)	(4,754) (40,326)	(3,931) (169,697)
L112190	Depreciation - Swiffining Foots	Exp	(249,740)	(236,288)	(333,159)
	Other Begrestien & Spert				
I113005	Other Recreation & Sport Sportsground Rental	Inc	7,719	7,719	8,719
1113005	Power Reimbursements	Inc	7,000	6,413	4,144
1113013	Recreation Centre Hire	Inc	10,000	9,163	7,159
1113025	Reimbursements Other	Inc	100	100	827
I113030	Rec Centre Equipment Contributions	Inc	1,800	1,800	1,800
I113035	Sporting Club Leases	Inc	50	50	50
I113040	Other Recreation & Sport Contributions	Inc	8,200	8,200	0
1113055	Eric Farrow Pavillion Hire	Inc	3,000	2,750	909
I113065	Community Gym Membership	Inc	7,000	6,837	14,497



COA	Description	Туре	Annual Budget	YTD Budget	YTD Actual
			44,869	43,032	38,105
E44200E	6	_	(404.050)	(02.664)	(00 =04)
E113005 E113010	Sportsground Mtce Sportsground Building Mtce	Exp	(101,050) (21,927)	(92,661) (20,704)	(98,704) (18,964)
E113010	Wetlands Park Mtce	Exp Exp	(58,282)	(53,458)	(48,661)
E113013	Parks & Gardens Mtce	Ехр	(53,542)	(49,082)	(52,543)
E113025	Puntapin Rock Mtce	Ехр	(3,030)	(2,772)	(1,439)
E113030	Recreation Centre Mtce	Ехр	(46,733)	(43,542)	(40,660)
E113035	Rec Staff Salaries	Exp	(20,000)	(18,337)	(18,153)
E113040	Superannuation	Exp	(2,000)	(1,837)	(1,953)
E113045	Other Expenses	Exp	(2,000)	(1,889)	(939)
E113050	Norring Lake Mtce	Exp	(3,037)	(2,779)	(2,954)
E113065	Eric Farrow Pavilion Mtce	Exp	(20,277)	(18,773)	(17,333)
E113070	Rec Centre Sports Equipment	Exp	(3,500)	(3,212)	(1,299)
E113095	Community Gym Expenditure	Exp	(5,000)	(4,576)	(5,043)
E113100	Administration Allocated	Exp	(102,322)	(93,797)	(93,797)
E113190	Depreciation - Other Rec & Sport	Exp	(187,000)	(171,435)	(214,132)
			(629,700)	(578,854)	(616,574)
	Library				
I115005	Lost Books	Inc	50	50	0
1115010	Reimbursements	Inc	100	100	2,509
			150	150	2,509
		_	(=0.000)	(1= 00=)	(
E115005	Library Staff Salaries	Exp	(50,000)	(45,837)	(43,423)
E115015	Library Building Mtce	Exp	(10,960)	(10,072)	(10,876)
E115020	Library Other Expenses	Exp	(7,560)	(7,021)	(6,629)
E115190	Depreciation - Libraries	Ехр	(1,600)	(1,463)	(1,420)
			(70,120)	(64,393)	(62,348)
	Other Culture				
I116035	Long Table Experience Income	Inc	25,000	25,000	27,582
I119015	Contribution to Woolorama	Inc	1,000	1,000	0
I119020	Reimbursements	Inc	100	100	60
I119030	Community Events Income	Inc	20,000	20,000	2,273
1119031	Other Culture Grant Funds	Inc	1,000	1,000	8,717
			47,100	47,100	38,632
E116005	Subsidy Woolorama Committee	Exp	(500)	(500)	(500)
E116010	Woolorama Costs & Maintenance	Exp	(60,851)	(58,428)	(67,150)
E116015	Community Centre Mtce	Exp	(7,798)	(7,202)	(9,686)
E116020	Historical Village	Exp	(3,304)	(3,130)	(2,848)
E116035	Long Table Experience Expenditure	Exp	(25,000)	(25,000)	(27,421)
E116045	Community Development Events	Exp	(21,800)	(19,998)	(32,314)
E116046	Community Development Equipment Maintenance	Exp	(500)	(462)	0
E116055	Other Culture Grant Funds Exp	Exp	(2,500)	(2,500)	(2,341)
E116190	Depreciation - Other Culture	Exp	(110)	(99)	(3,022)
		•	(122,363)	(117,319)	(145,282)
	Total Recreation & Culture Income		137,551	135,165	113,726
	Total Recreation & Culture Expenditure		(1,153,014)	(1,071,544)	(1,231,738)
		•	(=/===/== :/	(=/=:=/=::/	(=,===,===,
	Transport				
	Streets Roads Bridges & Depot Construction				
1121005	Direct Road Grants	Inc	68,247	68,247	110,921
1121010	Road Project Grants	Inc	300,605	240,484	246,084
1121015	Roads to Recovery Grant	Inc	222,056	222,056	222,056
I121025	Contribution - St Lighting	Inc	3,500	0	3,066
1147125	Storm Damage Reimbursements	Inc	1,013,960	1,013,960	718,512
			1,608,368	1,544,747	1,300,639



COA	Description	Туре	Annual Budget	YTD Budget	YTD Actual
	Churche Boods Builders & Donat Maintenance				
1122055	Streets Roads Bridges & Depot Maintenance Diesel Fuel Rebate Income	Inc	50,000	45,837	38,983
1122033	Diesei Fuel Repate Ilicollie	1110	50,000	45,837	38,983
			30,000	43,037	30,303
E122005	Road Maintenace	Exp	(100,000)	(91,663)	(79,727)
E122006	Maintenance Grading	Exp	(150,000)	(137,511)	(146,568)
E122007	Rural Tree Pruning	Exp	(70,000)	(64,163)	(63,584)
E122008	Rural Spraying	Exp	(15,000)	(13,750)	(11,097)
E122009	Town Site Spraying	Exp	(30,000)	(27,500)	(27,134)
E122010	Depot Mtce	Exp	(22,277)	(20,495)	(20,532)
E122011	Town Reserve & Verg Mtce	Exp	(2,000)	(1,837)	(2,371)
E122012	Bridge & Drainage Mtce	Exp	(22,500)	(20,636)	(5,624)
E122015	Rural Numbering	Exp	(100)	(77)	(30)
E122025	Street Cleaning	Exp	(43,000)	(39,424)	(37,166)
E122030 E122035	Street Trees Traffic 8 Street Signs Mtse	Exp	(50,000)	(45,826)	(68,188)
E122035 E122045	Traffic & Street Signs Mtce Townscape	Exp Exp	(7,000) (19,600)	(6,424) (17,967)	(3,606) (21,721)
E122043	Crossovers	Exp	(500)	(462)	(167)
E122055	RoMan Data Collection	Exp	(12,000)	(11,500)	(5,968)
E122060	Street Lighting	Ехр	(67,721)	(62,073)	(60,348)
E122090	Grafitti Removal	Ехр	(1,000)	(924)	00,548)
E122100	Administration Allocated	Ехр	(42,933)	(39,358)	(39,358)
E122190	Depreciation - Roads	Exp	(556,000)	(509,663)	(1,557,687)
E147120	Storm Damage - Not Claimable	Exp	0	0	(5,545)
	<u> </u>		(1,211,631)	(1,111,253)	(2,156,421)
	Road Plant Purchases				
1122100	Profit on Sale of Asset	Inc	22,586	22,586	63,582
			22,586	22,586	63,582
	Aerodrome				
1126015	Aerodrome Reimbursements	Inc	10,689	10,689	10,572
1126020	Aerodrome Hangar Lease	Inc	6,516	6,516	8,204
			17,205	17,205	18,776
E126005	Aerodrome Maintenance	Exp	(7,143)	(6,598)	(10,172)
E126190	Depreciation - Aerodromes	Exp	(25,000)	(22,913)	(32,558)
	260,000,000,000		(32,143)	(29,511)	(42,730)
			, , ,	, , ,	, , ,
	Total Transport Income		1,698,159	1,630,375	1,421,979
	Total Transport Expenditure		(1,243,774)	(1,140,764)	(2,199,150)
	Economic Services				
	Rural Services				
1131020	Landcare Reimbursements	Inc	700	638	74,241
.101010	<u> </u>		700	638	74,241
					ŕ
E131020	Landcare	Exp	(25,700)	(25,638)	(99,241)
E131030	Rural Towns Program	Exp	(25,000)	(22,929)	(17,262)
E131100	Administration Allocated	Exp	(12,435)	(11,396)	(11,396)
E131140	Water Management Plan / Harvesting	Exp	(5,000)	(4,586)	(6,179)
E131190	Depreciation - Rural Services	Exp	(1,400)	(1,287)	(940)
			(69,535)	(65,836)	(135,018)
_	Tourism & Area Promotion				
1132005	Caravan Park Fees	Inc	65,000	59,587	77,891
1132010	Reimbursements	Inc	1,000	913	68
1132015	RV Area Fees	Inc	8,000	7,337	13,774
I132035	Tourism Income	Inc	0	0	7,228

COA	Description	Туре	Annual Budget	YTD Budget	YTD Actual
			74,000	67,837	98,961
E132015	Caravan Park Manager Salary	Exp	(21,917)	(20,128)	(23,378)
E132020	Caravan Park Mtce	Exp	(50,926)	(46,725)	(49,522)
E132025	Subsidy Historic Village	Exp	(8,350)	(8,350)	(8,350)
E132035	RV Area Maintenance	Exp	0	0	(12,681)
E132040	Tourism Promotion & Subscripts	Exp	(15,000)	(13,750)	(8,331)
E132050	Administration Allocated	Exp	(55,994)	(51,326)	(51,326)
E132190	Depreciation - Tourism	Exp	(7,000)	(6,413)	(9,940)
			(159,187)	(146,692)	(163,528)
	Building Control				
I133005	Building Licenses	Inc	8,000	7,337	2,599
			8,000	7,337	2,599
	Other Economic Services				
I134005	Water Sales	Inc	7,000	6,413	7,733
			7,000	6,413	7,733
E134005	Water Supply - Standpipes	Exp	(12,000)	(11,011)	(12,944)
E134190	Depreciation - Other Economic Services	Exp	(1,600)	(1,463)	(,5 : 1,
210 . 200	2 op. 2010.10.1.	-//	(13,600)	(12,474)	(12,944)
	Total Economic Services Income		89,700	82,225	183,534
	Total Economic Services Expenditure	-	(242,322)	(225,002)	(311,490)
	Total Estimated Experience		(212)322)	(223,002)	(022) 130)
	Other Property & Services				
	Private Works				
I141005	Private Works Income	Inc	50,000	45,837	14,724
			50,000	45,837	14,724
E141005	Private Works	Ехр	(30,000)	(27,489)	(4,919)
E141100	Administration Allocated	Exp	(7,763)	(7,117)	(7,117)
			(37,763)	(34,606)	(12,036)
	Public Works Overheads				
I143020	Reimbursements	Inc	100	100	1,217
			100	100	1,217
E143005	Engineering Salaries	Ехр	(91,169)	(83,567)	(76,565)
E143007	Engineering Administration Salaries	Exp	(55,292)	(50,688)	(51,519)
E143009	Housing Allowance Works	Exp	(18,000)	(17,500)	(15,928)
E143015	CEO's Salary Allocation	Exp	(52,675)	(48,290)	(50,159)
E143020	Engineering Superannuation	Exp	(93,196)	(85,426)	(80,611)
E143025	Engineering - Other Expenses	Exp	(3,000)	(2,761)	(5,365)
E143030	Sick Holiday & Allowances Pay	Exp	(170,000)	(155,837)	(167,363)
E143045	Insurance on Works	Exp	(30,281)	(30,281)	(29,076)
E143050	Protective Clothing	Exp	(9,000)	(8,250)	(4,396)
E143055	Fringe Benefits	Exp	(1,000)	(1,000)	(297)
E143060	CEO's Vehicle Allocation	Exp	(1,000)	(913)	(696)
E143065	MOW - Vehicle Expenses	Exp	(5,000)	(4,576)	(6,602)
E143075	Telephone Expenses	Exp	(2,500)	(2,288)	(1,479)
E143080	Staff Licenses	Exp	(585)	(539)	(461)
E143085	Safety Equipment & Meetings	Exp	(5,000)	(4,587)	(2,099)
E143090	Conferences & Courses	Exp	(2,000)	(1,837)	0
E143095	Staff Training	Exp	(16,000)	(14,674)	(3,091)
E143105	Administration Allocated	Exp	(5,750)	(5,269)	(5,269)
E143200	LESS PWOH ALLOCATED	Ехр	561,448	518,283 0	503,553
			0	Ü	2,577



COA	Description	Type	Annual Budget	YTD Budget	YTD Actual
	Plant Operation Costs				
1144005	Sale of Scrap	Inc	1,500	1,375	491
1144010	Reimbursements	Inc	5,000	4,587	11,224
		_	6,500	5,962	11,715
E144010	Fuel & Oils	Exp	(130,000)	(119,163)	(121,125)
E144020	Tyres & Tubes	Exp	(20,000)	(18,337)	(14,647)
E144030	Parts & Repairs	Exp	(50,000)	(45,837)	(40,211)
E144040	Plant Repair - Wages	Exp	(55,000)	(50,413)	(29,167)
E144050	Insurance and Licences	Exp	(30,000)	(30,000)	(28,626)
E144060	Expendable Tools-Consumables only	Exp	(10,000)	(9,163)	(10,231)
E144075	Minor Plant & Equipment <\$3000	Exp	(8,000)	(7,337)	(7,590)
E144065	MV Insurance Claim Expenses	Exp	0	0	(11,340)
E144200	LESS POC ALLOCATED-PROJECTS	Exp	303,000	280,250	303,168
			0	0	40,231
	Salaries & Wages				
E146010	Gross Salaries, Allowances & Super	Exp	(2,234,563)	(2,048,354)	(2,189,252)
E146200	Less Sal , Allow, Super Allocated	Exp	2,234,563	2,048,365	2,189,252
	, , ,		0	11	0
	Unclassified				
1147005	Commission - Vehicle Licensing	Inc	48,000	44,000	38,482
1147035	Banking errors	Inc	0	0	0
1147050	Council Staff Housing Rental	Inc	28,000	25,663	19,960
1147065	Insurance Reimbursement	Inc	0	0	5,175
1147070	Council Housing Reimbursements	Inc	1,500	1,375	1,543
1147120	Charge on Private use of Shire Vehicle	Inc	3,120	2,880	2,970
1147121	Reimbursement - Community Requests	Inc	0	0	515
	nemiaerocinent community nequests		80,620	73,918	68,645
E147015	Community Requests & Events - CEO Allocation	Exp	(6,500)	(5,962)	(5,278)
E147035	Banking Errors	Exp	0	0	(116)
E147050	Council Housing Maintenance	Exp	(65,320)	(60,364)	(57,572)
E147055	Consultants	Exp	(40,000)	(36,663)	(33,343)
E147070	4WD Resource Sharing Group	Exp	(4,500)	(4,125)	(2,270)
E147090	Building Maintenance	Exp	(10,000)	(9,257)	(9,430)
E147100	Administration Allocated	Exp	(161,734)	(148,269)	(148,269)
E147115	Occupational Health & Safety (OHS)	Exp	(5,000)	(4,587)	(3,215)
E147130	Depreciation - Unclassified	Exp	(26,000)	(23,826)	(28,583)
E147150	Community Requests Budget	Ехр	(14,000)	(12,826)	(4,136)
E147151	Community Donations/Sponsorship	Ехр	(3,500)	(3,212)	(3,500)
L14/131	Community Bondtons, sponsorsing	LAP	(336,554)	(309,091)	(295,712)
	Total Other Property & Services Income	-	137,220	125,817	96,301
	Total Other Property & Services Expenditure	-	(374,317)	(343,686)	(264,939)
	Total Other Property & Services Expenditure		(3/4,31/)	(343,000)	(204,333)
	Total Income		6,267,729	6,108,755	6,004,404
	Total Expenditure		(5,362,408)	(4,945,409)	(6,277,697)
	Net Deficit (Surplus)		905,321	1,163,346	(273,293)



SHIRE OF WAGIN STATEMENT OF PAYMENTS FOR THE PERIOD ENDED 31 MAY 2019

Payment	Date	Name	Description	Amount
Municipa	al Account List of I	Payments		
EFT Pay	yments			
EFT8255 EFT8256 EFT8257 EFT8258 EFT8259	2/05/2019 2/05/2019	See Trust Account List of Payments Australian Services Union Shire Of Wagin - Staff Christmas Fund Shire Of Wagin Payroll Creditors Wagin Woodanilling Landcare Zone	Payroll deductions Payroll deductions Payroll deductions Payroll deductions	(25.90) (460.00) (180.00) (42.00)
EFT8260 EFT8261	2/03/2019	See Trust Account List of Payments See Trust Account List of Payments	rayion deductions	(42.00)
EFT8262	9/05/2019	Al Antz Electrical	Repair and Replace Lighting above Department of Transport PCs, Remove and Replace Oven at Gordon St Residence	(262.35)
EFT8263	9/05/2019	Albany V-Belt & Rubber	Air Filters for P10 Komatsu Grader, P39 Bobcat, P42 Isuzu Truck, P48 Tennant Sweeper, P47 Cat Backhoe & P11 Komatsu Grader	(448.50)
EFT8264	9/05/2019	Alchemy Technology	Remote Training for New User - 10 Hours	(1,458.71)
EFT8265 EFT8266		Alexander Galt And Co Pty Ltd Ampac Debt Recovery	Hardware Supplies Cost and Commissions for the month of April	(1,769.50) (1,534.50)
EFT8267	9/05/2019	Arpit Bhuua	Refund 1 Nights Accomodation at the Wagin Caravan Park - 21st April 2019	(22.00)
EFT8268	9/05/2019	Australia Post	Postage - April 2019	(415.87)
EFT8269	9/05/2019	Beaurepaires	Battery for P43 Toro Mower, Battery for P39 Bobcat, Battery for P47	(455.54)
EFT8270	9/05/2019	Berty Bee's	Backhoe HACC Gardening for Darkan Clients 26/04/2019 & 30/04/2019	(313.50)
EFT8271	9/05/2019	Boc Gases	R020D2 Oxygen, R020G Oxygen, R040G Dissolved Acetylene, R065E2 Argoshield, Container Service Charge 29/03/2019 - 27/04/2019	(58.20)
EFT8272	9/05/2019	Brian Roderick	Reimbursement for Staff Uniform - 2018/2019	(149.90)
EFT8273	9/05/2019	Callum Ballantyne	Reimbursement for Shoes from Staff Uniform Allowance 2018/2019	(179.95)
EFT8274	9/05/2019		Reimbursement for Police Clearance Shire Administration Office, Works Depot, Rec Centre & Library -	(54.30)
EFT8275		Command A Com	Phone and Fax Service	(252.12)
EFT8276 EFT8277		Courier Australia D Spencer & L Lucas	Delivery charges Remove Banners along Arthur Road	(39.61) (440.00)
EFT8278		Daycrest Pty Ltd	HACC Coordinator Unleaded & HACC Bus Diesel	(411.17)
EFT8279		Doms Delicatessen Of Wagin	Milk for Library	(15.00)
EFT8280		Donna George	Reimbursement for Food for Staff Morning/Afternoon Tea	(234.06)
EFT8281 EFT8282		Entire Fire Management Fire & Safety WA	Hazard Reduction Burn to Southern Cell of Mount Latham 20x Goggles, 1x Jacket	(13,750.00) (565.40)
EFT8283	9/05/2019	-	Clean and Reseal all Pavers at Wagin Swimming Pool	(9,427.00)
EFT8284		Great Southern Waste Disposal	Management of Facility & Refuse Collection - April 2019	(22,011.44)
EFT8285 EFT8286		Hall Electrical & Data Services Landgate - Midland	Repairs to Phone Cabling at 2 Ballagin Street Other DLI Invoices - April 2019	(44.00) (25.70)
EFT8287		Marketforce Productions	Advertisement in The West Australian & Narrogin Observer for Final Trim Grader Operator	(668.83)
EFT8288	9/05/2019	My Flex Training Services	Training: Re-Ablement & Wellness Workshop - 30 April 2019	(3,300.00)
EFT8289	9/05/2019	NNT Uniforms	Uniform Order for Billie-Jo Swayn, Thomas Parker & Kirsty Simkins	(887.00)
EFT8290	9/05/2019	Narrogin Technology Solutions	Desk Mount Dual Monitor Stand for HACC, 4x Printer Toners, 1x Keyboard and Mouse for HACC	(1,414.90)
EFT8291	9/05/2019	Palace Hotel	1x Carton Of Great Northern for Meetings/Seminars/Catering	(40.99)
EFT8292	9/05/2019	Quick Corporate	Stationary Order 1 May 2019 including HACC Stationary & Library Shredder	(535.24)
EFT8293		Rugged Xtremes	15x Small Stowage Bags, 5x Canvas PPE Bag for SES Name Badges for: Trevor – Environmental Health Officer and Building	(1,489.20)
EFT8294		Sheridans For Badges	Surveyor, Billie Swayn – Trainee, Thomas Parker - Trainee, Kim Nottle - HACC Manager	(144.93)
EFT8295 EFT8296		Terry Brown & Co Trevor Brandy	Culvert Cover Reimbursement for Wall Oven for 14 Gordon Street	(280.50) (930.00)
EFT8297 EFT8298	9/05/2019	Wagin Ag Solutions Wagin District Farmers Co-operative	20L Drum Glyphosate - HACC, 2x 18kg Forklift Gas for P51 Catering & Cleaning Supplies - April 2019	(309.65) (434.44)
EFT8299		Wagin Meats	60 Angel Burgers for Swimming Pool, 24 BBQ Sausages and 2 Sleeves Angel Burgers for End of WANDRRA BBQ	(108.80)
EFT8300	9/05/2019	Wagin Newsagency	Protective Clothing for Works Crew, Leaving Card for H George, 2x Receipt Books for Caravan Park & Newspapers	(130.63)
EFT8301		Wagin Truck Centre	2x Drums of Grease for Works Depot, Battery Booster Clamp	(406.40)
EFT8302		Wallis Computer Solutions	Clean Childrens Rug & Clean Fabric Chairs at Library	(88.00)
EFT8303 EFT8304		Wallis Computer Solutions Western Stabilisers	NBN - Admin Office, Rec Centre & Library Cement Stabilisation on Bullock Hills Road	(143.00) (49,335.00)
EFT8305	16/05/2019	Australian Services Union	Payroll deductions	(25.90)
EFT8306		Shire Of Wagin - Staff Christmas Fund	Payroll deductions	(260.00)
EFT8307 EFT8308		Shire Of Wagin Payroll Creditors Wagin Woodanilling Landcare Zone	Payroll deductions Payroll deductions	(180.00) (42.00)
EFT8309	24/05/2019	Al Antz Electrical	Install Sensor Light and 2x powerpoints at Depot Kitchen, Move Powerpoint in HACC Office, Install powerpoint at Works Depot	(939.90)
EFT8310	24/05/2019	Alexander Galt And Co Pty Ltd	Hardware Supplies	(2,536.37)
EFT8311	24/05/2019	Anser Technical	Street Lighting Design Process For Unicorn Street, Wagin. Including Landgate Images.	(1,980.00)
EFT8312	24/05/2019	Australian Communications Authority	License Renewal Telstra Radio Terminal, Mt Latham 1916485/1	(113.00)
EFT8313		Australian Taxation Office	April 2019 BAS	(15,202.00)
EFT8314 EFT8315		Beaurepaires Carole Jennifer Lindley	2 New Tyres on P16 Isuzu Truck, New Tyre on P90 HACC Trailer Reimbursement for Police Clearance	(1,019.16) (54.30)



Payment	Date Name	Description	Amount
EFT8316	24/05/2019 David Gray & Co Pty Ltd	20x 240L Recycling Bins - Light Green with Yellow Recycling Lids	(1,207.80)
EFT8317	24/05/2019 Department Of Fire & Emergency Services	2018/2019 ESL Quarter 4	(11,086.10)
EFT8318	24/05/2019 Donna George	Reimbursement of Wildon Guest Book for Caravan Park	(27.46)
EFT8319	24/05/2019 Ella Maesepp	Low Waste Living Workshop - 2 May 2019	(420.00)
EFT8320	24/05/2019 Entire Fire Management	Firebreak installation and Drainage Upgrade Mulch North West Reserve (Race Track - Go Kart Track), Hazard Reduction Burn	(30,884.00)
EFT8321	24/05/2019 Express Print	500x Business Cards For Trevor Brandy - Environmental Health Officer And Building Surveyor, 500x Business Cards for Kim Nottle - Home and	(269.50)
EFT8322	24/05/2019 Exurban	Community Care Manager Town Planning Consulting Services - April 2019	(4,659.31)
EFT8323	24/05/2019 Fire & Safety WA	Flashlights	(1,738.00)
EFT8324	24/05/2019 Halanson Earthmoving	AGRN 743 - Flood Recovery Work - March, April & May 2019 Public Convenience Supplies	(167,530.00)
EFT8325 EFT8326	24/05/2019 IGA X-press 24/05/2019 James Lydeker	Reimbursement for Police Clearance	(34.89) (54.30)
EFT8327	24/05/2019 LGISWA	Workforce Risk Forum Training - B Roderick & D George	(418.00)
EFT8328 EFT8329	24/05/2019 Liberty Oil Australia Pty Ltd 24/05/2019 Marleys Diesel & Ag	5000L Diesel Grease Gun Hose & Grease Gun Nozzle for P12 Komatsu Grader	(7,027.00) (41.38)
1110323	24,00,2015 Marieys Dieser a Ng	1x New Road Counter (including 12 month warranty, MTE v5.0 Web	(41.30)
EFT8330	24/05/2019 Metro Count	Download & MetroCount USB Comms Cable) with Trade-In	(4,284.50)
EFT8331 EFT8332	24/05/2019 Narrogin Betta Electrical Home Living 24/05/2019 Security & Key Pty Ltd	Chest Freezer for Works Depot New Plugs & 1 New Key for Sportsground Building Locks	(424.00) (134.96)
EFT8333			
	24/05/2019 Shirley Marsh	Reimbursement for F Class Licence Appointment & Flu Vaccination	(62.35)
EFT8334 EFT8335	24/05/2019 St John Ambulance WA 24/05/2019 Steve Taylor	1 x Defibrillator & Cabinet - less grant funding cost Prepare and present Shire of Wagin Works Department Annual OSH Refresher Induction - Attend Toolbox Meeting & Safety Committee	(249.00)
		Meeting	
EFT8336	24/05/2019 The West Australian	Advertisement in the West Australian 16 March 2019 - Wheatbelt Region feature. Woolorama Special Feature Wrap Around in The Narrogin Observer and the Great Southern Herald - 7 March 2019	(730.00)
EFT8337	24/05/2019 Toll Express	Delivery Charges	(56.50)
EFT8338	24/05/2019 Trevor Brandy	EHO Utility Allowance & Communication Allowance - April & May 2019	(500.00)
EFT8339	24/05/2019 W A Country Health Service-Wheatbelt	Main Meals and Sweets Supplied - April 2019	(772.20)
EFT8340	24/05/2019 WA Contract Ranger Services Pty Ltd	Ranger Services 16/04/2019, 30/04/2019, 2/05/2019, 8/05/2019,	(2,337.50)
EFT8341	24/05/2019 WA Reticulation Supplies	14/05/2019 & 21/05/2019 12 Station Hunter Timer for Wetlands Park	(318.17)
EFT8342	24/05/2019 Wagin General Practice	Pre Employment Medical & F Class Endorsement - Kim Nottle	(245.00)
EFT8343	24/05/2019 Wagin Mechanical Repairs	Oil Change on P86 HACC car	(260.50)
EFT8344	24/05/2019 Wagin Motel	3x Nights Accomodation in April 2019 For Mick (Painter) Chain & Chain Drive Gear for P30 Chainsaws, Spark Plugs, Cover & Fuel	(330.00)
EFT8345	24/05/2019 Wagin Mower Repairs	Tap for P33 Side Tipping Mixer	(162.85)
EFT8346	24/05/2019 Wagin Panel & Paint	Repair/Replace Windscreen on P05 Doctors Vehicle Toggleswitch for P30 Mowers & Chainsaws, Oil Drum Pump & 20L	(110.00)
EFT8347	24/05/2019 Wagin Truck Centre	Versatrans ATF for Works Depot, Filters for P16 Isuzu Truck, Jumper Leads	(633.95)
EFT8348 EFT8349	30/05/2019 Australian Services Union 30/05/2019 Shire Of Wagin - Staff Christmas Fund	Payroll deductions Payroll deductions	(25.90) (260.00)
EFT8350	30/05/2019 Shire Of Wagin Payroll Creditors	Payroll deductions	(180.00)
EFT8351	30/05/2019 Wagin Woodanilling Landcare Zone	Payroll deductions	(42.00)
EFT Payments	Total		(376,773.48)
Cheque Paymo			
5169 5170	2/05/2019 Shire Of Wagin Footy Tipping 9/05/2019 Department Of Transport	Payroll deductions 12 Months Registration - W11701 DFES Trailer	(36.00) (24.30)
5171	9/05/2019 Elders Rural Services Australia Limited	20L Glysophate & Gleen for Townsite Spraying	(203.50)
5172	9/05/2019 Shire Of Wagin	Banking Error - Deposited \$30 of Til Float	(117.35)
5173 5174	9/05/2019 Synergy 9/05/2019 Telstra	Electricity Usage Phones, Faxes and Staff Mobiles - April 2019	(6,619.05) (3,137.63)
5175	9/05/2019 Water Corporation	Various Shire Water Bills April - May 2019	(2,006.78)
5176	16/05/2019 Shire Of Wagin Footy Tipping	Payroll deductions	(36.00)
5177 5178	24/05/2019 John Daniel Cochrane 24/05/2019 Kleenheat Gas	Reimburse Half of the cost of Materials for the Shire/Cochrane Fence Gordon Street - 2x 45kg cylinders - Facility Fee/Cylinder Service Charge	(193.58) (75.90)
5179			(323.15)
5179	24/05/2019 Shire Of Wagin 24/05/2019 Synergy	HACC Petty Cash Recoup Electricity Usage	(323.15) (1,746.65)
5181	24/05/2019 Telstra	Phone Bill Ambulance Assoc Hut charges to 3 June 2019	(47.85)
5182 5183	24/05/2019 Water Corporation	Various Shire Water Bills April - May 2019	(17,292.32)
Cheque Paymo	30/05/2019 Shire Of Wagin Footy Tipping ents Total	Payroll deductions	(36.00)
Direct Debit P	ayments		
DD3412.1	2/05/2019 Walgsp	Payroll deductions	(4,962.14)
DD3412.10 DD3412.11	2/05/2019 Matrix Superannuation 2/05/2019 Prime Super	Superannuation contributions Superannuation contributions	(64.56) (424.29)
DD3412.11 DD3412.12	2/05/2019 Prime Super 2/05/2019 Hostplus	Superannuation contributions Superannuation contributions	(544.16)
DD3412.13	2/05/2019 Mlc Superannuation	Superannuation contributions	(233.16
	2/05/2019 North Personal Superannuation	Superannuation contributions	(227.34
DD3412.14	2/05/2019 MTAA Super		
DD3412.14 DD3412.2 DD3412.3	2/05/2019 MTAA Super 2/05/2019 Sunsuper	Superannuation contributions Superannuation contributions	
DD3412.2 DD3412.3 DD3412.4	2/05/2019 Sunsuper 2/05/2019 Cbus Superannuation	Superannuation contributions Superannuation contributions	(51.12) (79.40)
DD3412.2 DD3412.3	2/05/2019 Sunsuper	Superannuation contributions	(175.46) (51.12) (79.40) (200.56) (103.26)



Payment	Date	Name	Description	Amount
DD3412.8		Australian Super Administration	Superannuation contributions	(794.17)
DD3412.9		Hesta Super Fund	Superannuation contributions	(235.61)
DD3416.18		Department Of Transport	Daily Licensing Takings 29/04/19	(11,079.65)
DD3416.19		Department Of Transport	Daily Licensing Takings 30/04/19	(4,681.50)
DD3416.20	1/05/2019	National Australia Bank	Merchant Statement April 2019	(177.08)
DD3425.1	16/05/2019	= :	Payroll deductions	(5,238.91)
DD3425.10		Prime Super	Superannuation contributions	(421.15)
DD3425.11	16/05/2019		Superannuation contributions	(541.65)
DD3425.12		Mlc Superannuation	Superannuation contributions	(220.89)
DD3425.13 DD3425.2		North Personal Superannuation	Superannuation contributions	(227.34)
DD3425.2 DD3425.3	16/05/2019	Cbus Superannuation	Superannuation contributions Superannuation contributions	(56.97) (177.43)
DD3425.4	16/05/2019		Superannuation contributions	(360.00)
DD3425.5		Macquarie Super	Superannuation contributions	(213.70)
DD3425.6		Rest Administration	Payroll deductions	(1,141.07)
DD3425.7		Hesta Super Fund	Superannuation contributions	(249.11)
DD3425.8		Australian Super Administration	Superannuation contributions	(668.52)
DD3425.9		Matrix Superannuation	Superannuation contributions	(94.77)
DD3436.1	30/05/2019		Payroll deductions	(5,169.81)
DD3436.10		Matrix Superannuation	Superannuation contributions	(105.91)
DD3436.11		Prime Super	Superannuation contributions	(419.12)
DD3436.12	30/05/2019		Superannuation contributions	(541.65)
DD3436.13	30/05/2019	Mlc Superannuation	Superannuation contributions	(220.89)
DD3436.14	30/05/2019	North Personal Superannuation	Superannuation contributions	(227.34)
DD3436.2	30/05/2019	Sunsuper	Superannuation contributions	(49.39)
DD3436.3		Cbus Superannuation	Superannuation contributions	(177.43)
DD3436.4	30/05/2019	Bt Super	Superannuation contributions	(406.27)
DD3436.5		Macquarie Super	Superannuation contributions	(197.92)
DD3436.6	30/05/2019	Oneanswer Personal Super	Superannuation contributions	(152.76)
DD3436.7		Rest Administration	Payroll deductions	(959.32)
DD3436.8		Hesta Super Fund	Superannuation contributions	(231.46)
DD3436.9	30/05/2019	Australian Super Administration	Superannuation contributions	(664.23)
DD3440.1	1/05/2019	Sheriff's Office Perth	3160 Troy Daniel Furniss lodgement fee for registering 1 unpaid	(127.00)
			infringement	
DD3440.10		Department Of Transport	Daily Licensing Takings 21/05/19	(1,241.65)
DD3440.11		Western Australian Treasury Corporation	Loan Repayment 137 May 2019	(1,907.86)
DD3440.12		Department Of Transport	Daily Licensing Takings 22/05/19	(3,943.35)
DD3440.13		Classic Finance Pty Ltd	Photocopier Lease Payment May 2019	(222.20)
DD3440.14 DD3440.15		Department Of Transport	Daily Licensing Takings 23/05/19 Daily Licensing Takings 24/05/19	(4,745.20) (8,963.05)
DD3440.15 DD3440.16		Department Of Transport Department Of Transport	Daily Licensing Takings 24/05/19 Daily Licensing Takings 27/05/19	(8,963.05) (10,908.30)
DD3440.16 DD3440.17		Department Of Transport Department Of Transport	Daily Licensing Takings 27/05/19 Daily Licensing Takings 28/05/19	(10,908.30)
DD3440.17 DD3440.18		National Australia Bank	Merchant Statement May 2019	(279.86)
DD3440.18 DD3440.19		Department Of Transport	Daily Licensing Takings 29/05/19	(279.86) (4,849.95)
DD3440.19 DD3440.2		Department Of Transport Department Of Transport	Daily Licensing Takings 29/05/19 Daily Licensing Takings 09/05/19	(8,438.60)
DD3440.20		Department Of Transport Department Of Transport	Daily Licensing Takings 09/05/19 Daily Licensing Takings 01/05/19	(1,854.50)
DD3440.20 DD3440.21		Western Australian Treasury Corporation	Loan Repayment 141 May 2019	(11,672.13)
DD3440.21		Department Of Transport	Daily Licensing Takings 02/05/19	(1,907.60)
DD3440.23		Department Of Transport	Daily Licensing Takings 02/05/19 Daily Licensing Takings 03/05/19	(5,441.75)
DD3440.24		Department Of Transport	Daily Licensing Takings 06/05/19	(7,806.30)
DD3440.25		Department Of Transport	Daily Licensing Takings 00/05/19	(4,027.00)
DD3440.26		Department Of Transport	Daily Licensing Takings 08/05/19	(4,426.25)
DD3440.27		Western Australian Treasury Corporation	Loan Repayment 139 May 2019	(6,009.05)
DD3440.3		Department Of Transport	Daily Licensing Takings 10/05/19	(6,485.25)
DD3440.4		Department Of Transport	Daily Licensing Takings 13/05/19	(5,748.60)
DD3440.5		Department Of Transport	Daily Licensing Takings 14/05/19	(3,219.65)
DD3440.6		Department Of Transport	Daily Licensing Takings 15/05/19	(6,453.50)
DD3440.7		Department Of Transport	Daily Licensing Takings 16/05/19	(1,236.95)
DD3440.8		Department Of Transport	Daily Licensing Takings 17/05/19	(9,733.25)
DD3440.9		Department Of Transport	Daily Licensing Takings 20/05/19	(7,068.80)
Direct Debit P	ayments Total			(176,801.24)
Municipal Acc	count List of Paym	ents Total		(585,470.78)
Trust Accoun	nt List of Paymer	ts		
EFT Payments	-			
EFT8255		Debra Mazurek	COMMUNITY GYM KEY BOND REFUND	(30.00)
EFT8260		Andrew Taylor	STAFF CHRISTMAS FUND 2019	(2,000.00)
EFT8261		Wagin Action Group	COMMUNITY BUS BOND REFUND	(150.00)
EFT Payments				(2,180.00)
Cheque Paym				
Cheque Paym	ents Total List of Payments	Total		0.00 (2,180.00)
Trust Account	. List of Payments	Total		(2,180.00)
	d List of Paymen			
	ecutive Officer - P		Internet Charges	/aa. c=1
Credit Card	2/05/2019		Internet Charges	(224.87)
Credit Card		Shire of Wagin	HACC Manager Licence Fee	(89.15)
Credit Card		JA Appliances	Filter for Rangehood - Omdurman Street House	(50.00)
Credit Card Chief Ex	14/05/2019 ecutive Officer - P	NAB eter Webster Total	Card Fee	(9.00) (373.02)
		ficer - Brian Roderick		
Credit Card		Shire of Wagin	HACC Licence Costs	(110.10)
Credit Card		Narrogin Petals & Blooms	Wreaths for Anzac Day	(290.00)
Credit Card		Hancock & Sons	Flouro Bulbs for Omdurman Street House	(46.50)
Credit Card		Cleaners Supermarket	Bulb Changer and Extension Poles for Recreation Centre	(285.88)
	2,00,2010		Said shanger and Extension Foles for necreation centre	(203.00)



Payment	Date Name	Description	Amount	
Credit Card	14/05/2019 NextMedia Pty Ltd	Subscription for Library - Organic Gardener	(95.00)	
Credit Card	14/05/2019 NAB	Card Fee	(9.00)	
Deputy	Chief Executive Officer - Brian Roderick Total		(836.48)	
Manage	er of Works - Allen Hicks			
Credit Card	13/05/2019 GMR Supplies	Ice Machine for Depot	(1,597.33)	
Credit Card	13/05/2019 Bunnings	Paint Spray Gun	(299.00)	
Credit Card	14/05/2019 NAB	Card Fee	(9.00)	
Manage	er of Works - Allen Hicks Total		(1,905.33)	
Manage	er of Finance - Tegan Hall			
Credit Card	18/04/2019 Aussie Broadband	NBN Charges - Works Depot, Rec Centre, Admin Office & Library	(290.00)	
Credit Card	8/05/2019 Safety Culture Docs	OHS Take 5 Checklist	(10.95)	
Credit Card	14/05/2019 NAB	Card Fee	(9.00)	
Manage	Manager of Finance - Tegan Hall Total			
Credit Care	d List of Payments Total		(3,424.78)	



12. REPORTS OF OFFICERS

12.1 WORKS AND SERVICES REPORT - MAY 2019

PROPONENT:	Manager of Works
OWNER:	Shire of Wagin
LOCATION/ADDRESS:	Shire of Wagin
AUTHOR OF REPORT:	Manager of Works
SENIOR OFFICER:	Chief Executive Officer
DATE OF REPORT:	22 nd May
PREVIOUS REPORT(S):	22 nd May 2019
DISCLOSURE OF INTEREST:	Nil
FILE REFERENCE:	Nil
ATTACHMENTS:	Plant Report

CONSTRUCTION CREW:

The 2018/19 Works Program has been completed, other than two jobs to be carried over to 2019/20 - Sirdar Street and Thompson/Warup Nth intersection.

The Construction Crew are currently gravel sheeting blow outs, grading bitumen shoulders and grading rural roads.

UPCOMING WORKS:

Footpath renewal on Traverse Street.

Footpath renewal on Tavistock Street between Ranford and Throssell Street.

ROAD MAINTENANCE:

The Road Maintenance Crew have attended general road maintenance issues including blowouts and fallen trees as they arise.

TOWN MAINTENANCE:

The Town Crew have been undertaking community request works, removing fallen trees, cleaning out drains, patching pot holes and other general works.

PLANT / MACHINERY:

General servicing has been carried out on the Shire plant and mechanical repairs as required. Most plant repairs and servicing up to date.

COUNCILLOR'S INFORMATION

Nil

CONSULTATION / COMMUNICATION:

Nil

STATUTORY / LEGAL IMPLICATIONS:

Nil

POLICY IMPLICATIONS:

Nil



FINANCIAL IMPLICATIONS:

Ni

STRATEGIC IMPLICATIONS:

Nil

VOTING REQUIREMENTS:

Simple Majority

4036 OFFICERS RECOMMENDATION & COUNCIL DECISION

Moved: Cr. G K B West Seconded: Cr. B L Kilpatrick

That Council receive the Manager of Works Officer report for the month of May 2019.

Carried 6/0



	PLANT REPORT			May-19		
PLANT	OPERATOR	PURCHASE DATE	KM / HOURS	SERVICE DUE	REGO	COMMENTS
ISUZU D-MAX WAGON P-01	P WEBSTER	9/06/2017	59,093	60,000	W.1	
SUZU D-MAX WAGON P-02	B RODERICK	1/11/2018	15,400	15,000	W.001	
SUZU D MAX P-04	A HICKS	30/06/2017	53,814	51,000	W.1008	
MAZDA CX5 - P-05	P VAN MARSEVEEN	15/03/2018		40,000	W.1479	
HOLDEN COMMODORE P-08	T BRANDY	6/11/2018	24,653	30,000	W.10000	
VCM LOADER P-09	REFUSE SITE	30/06/2012	2,970		W.10292	
OMATSU GRADER P-10	S DESOUZA	20/10/2014	4,955	5,000	W.284	
KOMATSU LOADER P-11	D HOYSTED	21/03/2018	1,437	1,750	W.10707	
KOMATSU GRADER P-12	J LYDEKER	15/01/2019	341	500	1GSM793	
SUZU TRUCK P-14	VARIOUS	27/03/2007	286,107	295,000	W.1002	
BOMAG ROLLER P-15	B DAVIES	3/01/2008	8,335	8,350	W.7862	
SUZU TRUCK P-16	VARIOUS	19/10/2010	56,136	70,000	W.1012	
ORO MOWER P-18	M TITO	25/09/2009	1,552	1,650	W.9630	
/IB ROLLER P-19	VARIOUS	3/01/2008	1,461	1,540	W.841	
IOHN DEERE P-20	VARIOUS	9/02/2006	3,532	3,750	W.9618	
SUZU P-21	J LYDEKER	17/03/2017	38,129	42,000	W.676	
IOHN DEERE P-22	E WALLAS	10/08/2016	265	300	W.487	
TOYOTA UTE P-24	T SIMMS	16/09/2010	104,657	110,000	W.1010	
TOYOTA UTE P-25	E WALLAS	16/09/2010	92,511	100,000	W.1001	
TRITON UTE P-26	M TITO	14/11/2014	52,155	60,000	W.1022	
TRITON UTE P-27	J PRAETZ	6/11/2014	62,470	75,000	W.1007	
MAHINDRA P-38	N COOK	21/01/2016	43,535	50,000	W.1044	
BOBCAT P-39	VARIOUS	17/09/2013	3,031	3,250	W.10553	
SUZU TRUCK P-40	S HISKINS	29/03/2019	3,499	5,000	W.437	New
SUZU TRUCK P-42	D HOYSTED	6/02/2014	143,753	160,000	W.1015	
TORO MOWER P-43	M TITO	12/09/2013	804	850		
CAT BACKHOE P-47	N COOK	21/09/2015	4,681	4,750	W.10552	
ENNANT SWEEPER P-48	J PRAETZ	16/10/2015	1,958	2,000	W.10554	
MULTIPAC ROLLER P-49	B DAVIES	9/01/2017	1,400	1,500	W.860	
TOYOTA UTE P-50	VARIOUS	15/12/2017	16,380	20,000	W.924	
FORKLIFT P-51	VARIOUS		16,283	30/11/2019	W 10729	
TOYOTA UTE P-85	S DESOUZA	20/08/2010	104,074	110,000	W.863	
ATV MOTORBIKE P-92	VARIOUS	30/06/2010	630	1,000	W.026	

12.2 **ENVIRONMENTAL HEALTH OFFICER / BUILDING SURVEYORS REPORT - MAY** 2019

PROPONENT:	Shire of Wagin
OWNER:	Shire of Wagin
LOCATION/ADDRESS:	Shire of Wagin
AUTHOR OF REPORT:	Environmental Health Officer / Building Surveyor
SENIOR OFFICER:	Chief Executive Officer
DATE OF REPORT:	9 th June 2019
PREVIOUS REPORT(S):	13 th May 2019
DISCLOSURE OF INTEREST:	Nil
FILE REFERENCE:	N/A
ATTACHMENTS:	Nil

BRIEF SUMMARY:

Development Report - May 2019

BACKGROUND/COMMENT:

Report provided on a monthly basis for Councils information consisting of Planning, Building and Health activities for the month of May 2019.

Development Applications:

Nil

BUILDING PERMITS

Permit	Owner	Builder	Location	Description	Value	Fees
No.						
99805	Wagin	Daniel	46 Tudhoe	S/F Patio	\$20,000	\$97.70
	CRC	Tuhiwai	Street			
99806	Rodney	O/B	6	Porch	\$5,000	\$97.70
	Cook		Transverse	Enclosure		
			Street			
99807	NAB	Triple M	87 Tudor	Access	\$100,000	\$190.00
		Technologies	Street	Ramp		

Health

Effluent Disposal Approvals

15 Unicorn Street Septic Tank approval applicable fees \$236.00 (renewal of leach Drain)

Complaints Received

Noise Complaint – Loud Music – Etelowie Street Noise Complaint - Diesel Motor - Rifle Street

Rubbish Investigation – Scadden Street – Issue reported to the Department of Housing.



Delapidated Fence - Upland Street - Owner has indicated he will attend to the fence within 6 months, sent letter to confirm agreement.

Condition of 89 Tudhoe Street – Owner has been issued with an application to Demolish, will contact owner and report back to next Council meeting.

POLICY IMPLICATIONS:

Nil

FINANCIAL IMPLICATIONS:

Associated Building and Health Fees

STRATEGIC IMPLICATIONS:

Nil

VOTING REQUIREMENTS:

Simple

4037 OFFICERS RECOMMENDATION & COUNCIL DECISION

Moved: Cr. G K B West Seconded: Cr. B L Kilpatrick

That Council receive the Environmental Health Officer / Building Surveyors Report for the month of May 2019.

Carried 6/0



12.3 DEPUTY CHIEF EXECUTIVE OFFICERS REPORT - MAY 2019

PROPONENT:	Deputy Chief Executive Officer
OWNER:	Deputy Chief Executive Officer
LOCATION/ADDRESS:	Shire of Wagin
AUTHOR OF REPORT:	Deputy Chief Executive Officer
SENIOR OFFICER:	Chief Executive Officer
DATE OF REPORT:	19 th June 2019
PREVIOUS REPORT(S):	23 rd May 2019
DISCLOSURE OF INTEREST:	Focus Audit Letter from the Office of the Auditor General

BRIEF SUMMARY:

The following report details the activities that fall under the control of the DCEO in the month of May and June 2019.

SPORTSGROUND DEVELOPMENT:

The consultants, CCS Strategic and ADC Projects, have completed the final report - stage 1 of the process which is the Needs Assessment. The report is enclosed with this agenda, along with the Consultation notes and Building Condition report.

Mark Casserly, from CCS Strategic, will be presenting the Needs Assessment report to Council on Thursday 27th June at 5.00pm.

He also indicated that they will commence Stage 2 – Feasibility Study in July with a community workshop. During the workshop he will go through the Needs Assessment report with the clubs and community and answer any questions or queries.

CORPORATE SERVICES:

Audit

The Shire of Wagin has been selected by the Office of Auditor Genera (OAG)I for a Focus Audit on Local Government Management of Contract Renewals or Extensions and Variations. The audit is scheduled for the 24th and 25th June. Please refer to attached letter from the OAG.

Budget

Staff have been working on various elements of the 2019/2020 Budget. A Councillor Budget workshop is scheduled for Thursday 27th June.

AGED CARE:

HOME AND COMMUNITY CARE REPORT MAY 2019

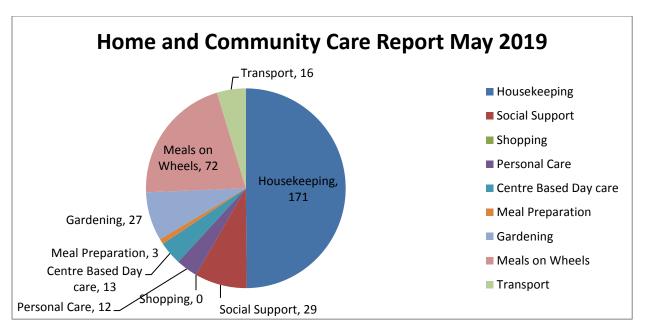
CLIENTS:

74 clients received one or more services for May:

Service	Number of Clients
Housekeeping	59
Social Support	8



Shopping	0
Personal Care	2
Centre Based Day care	13
Meal Preparation	1
Gardening	20
Meals on Wheels	5
Transport	15



HOME AND COMMUNITY CARE - MDS FOR MAY 2019

Types of services provided	Monthly Contracted	Hours Provided	Variance	Contracted	Year to date
Domestic Assistance	243	216	-27	2913	2172
Social Support	54	31	-23	651	289
Personal Care	16	8	-8	190	94
Centre Based Day Care	120	44	-76	1442	740
Respite Care	1.5	0	-1.5	18	0
Home Maintenance	112	28	-84	1344	485
Transport	63	25	-38	762	304
Meals on Wheels	334	72	-262	4011	1191
Other food services	25	3	-22	299	5



TOURISM AND PROMOTION:

June Shire Facebook Report

13/06/2019

The Facebook page has posted 11 times since the last report in May with the biggest audience award being the Historical village WA day Flyer reaching 1036 people with 22 likes, comments and shares.

- Help us stop the Monster Notice 16th May 468 people
- Duke of Edinburgh's Awards 21st May 357 people
- Free bin stickers 22nd May 568 people
- Movie flyer 23rd May 396 people
- WestJet notice 24th May 419 people
- Swinging 60's fundraiser 29th May 971 people
- Historical Village flyer 29th May 1036 people
- Movie flyer 4th June 481 people
- Draft 'Revitalising Agricultural Region Freight Strategy' link 5th June 460 people
- Cardio tennis flyer 6th June 296 people
- Narrogin observer 13th June 138 people

Our total page "likes" is currently sitting at 1100 – with the page total being up by .2%.

To compare our likes to other shire pages:

- Wickepin 708
- Williams 391
- Kondinin 317
- Lake Grace 457
- Kojonup 855

Wagin Woolorama Page remains at 2200 likes.

Tourism Video

Frank Carrol, from Creative Contrast, is continuing to put together the new Wagin tourism video. He was in Wagin on the recent long weekend filming at the Historical Village open day, Lake Norring and other sites in Wagin

RECREATION AND CULTURE:

Wagin Librarian

Wagin Librarian, Stephanie Dimmock, has tendered her resignation to the Shire. Stephanie, has managed the library for the past six years and has been very passionate about providing the best library service and experience to the Wagin community. Over this time there has been many new Library services and functions introduced and library membership has more than tripled.

Management will now begin the process of appointing a new librarian.

Library Report : May and June2019

This report provides information to councillors about events, activities and statistics in the Wagin Library & Gallery which have occurred during the reporting period, and is submitted in advance of the monthly council meeting.

Library Update:

 Our Amlib operating system has been updated in the library, thanks to Donna and Wallis Computing Solutions.

1986

23 July 2019

- Borrower membership of the Wagin Library & Gallery has now reached 1009.
- Tina's research into authors of Classic novels for children and adults is continuing. We can request some of these for our new financial year library stock.

Library Events:

Book sale was held in the Wagin Library & Gallery on Saturday 15th June.

Library Regular Activities:

- WLG Book Club was held on Saturday June 8th. The next Book Club afternoon will be held on Saturday July 13th.
- Waratah Lodge regular readers' weekly exchange of books, DVDs, etc. is ongoing.
- Wagin Hospital Homebound visiting program available as required.
- Friends of the Wagin Library & Gallery meeting was held on the 30th May. Our next Wagin Library & Gallery meeting will be held on the 27th of June.

Library Statistics:

- 2 new borrowers at the library during this reporting period;
- 362 patron visits for May June reporting period;
- 15 successful inter-library loan requests for items from Wagin Library & Gallery patrons;
- 55 inter-library loan requests from other public libraries throughout WA for our items; 1 not supplied.
- 22 requests for information searches undertaken for Wagin library patrons by library staff;
- 1 public access computer user/s; 2 Wi Fi users. Patrons and visitors are now being notified that public access computer able to be used when needed.
- 30 community members enjoyed free tea or coffee in the library:
- 17 community members and library patrons spent time reading and relaxing in the library.
- 46 phone transactions relating to library matters patron request for renewals; requests for information from other libraries, and from us to staff at other libraries; library event planning.

Patron Comments and Suggestions:

Guest book: More new comments entered, and available on library coffee table to view during Library hours.

Up and coming news and events:

- No interest from library users as yet for Author Susanne Wilder's proposed visit in June. If no-one registers their interest in hearing Susanne talk, library staff will not be going ahead with this.
- Childrens' Book Council of Australia Childrens' Book Week promotional materials have been ordered in preparation for this event.

Recreation Centre Report

The Recreation Centre Manager, Kim Hough has been on leave for the past two and a half weeks, however, there has still been a lot going on at the Recreation centre. Terry Anthony has been assisting in Kim's absence. The highlight of the period has been the Netball Club hosting multiple home games against other clubs, this has proved very successful with the league considering hosting more games in Wagin.

Other activities at the centre include tennis, hockey, yoga, fitness classes, trots, Football and stay on your feet.

70

Activities on now

- -Tennis coaching 3 or 4 time slots
- -Netball training and fixtured games
- -Football Games
- -Yoga 4 sessions
- -Fitness classes twice a week
- -Trots monthly
- -Stay on your feet every Monday
- -Hockey when needed

Community Events

Scale Aerobatics

The Model planes have recently returned to Wagin for an event, which was open to all Wagin people to take a drive out to the airstrip and see the planes up close and flying.

Monty Cotton - The Flaming Galahs

Shire Staff have been in contact with Monty Cotton – of the 'A Boy named Cash' show – regarding coming back to Wagin to perform his latest show, The Flaming Galahs.

It's a show based on Australian music past and present, including a couple of Johnny Cash songs as a lot of people expect that, finishing off with a variety of rock and roll dance tunes. Monty is happy to return to perform in the Wagin Town Hall and we have highlighted November 8th as a good option, after burnouts and before harvest.

This would be the Shire's major community event for the financial year and it would be seen as an inclusive family friendly event open to the whole community.

Thank a Volunteer Sundowner

Staff have recently applied for \$1,000 funding for the annual Thank a Volunteer Sundowner. The plan is to once again hold the event at the Wagin Memorial Swimming Pool on Friday February 7th, with provision for food, a couple of drinks and a few words of Thanks for their commitment to the Wagin community.

CONSULTATION/COMMUNICATION:

Shire Staff

STATUTORY/LEGAL IMPLICATIONS:

Nil

POLICY IMPLICATIONS:

Nil

FINANCIAL IMPLICATIONS:

N/A

STRATEGIC IMPLICATIONS:

N/A

VOTING REQUIREMENTS:

Simple Majority



4038 OFFICERS RECOMMENDATION & COUNCIL DECISION

Moved: Cr. G R Ball Seconded: Cr. L A Lucas

That Council receive the Deputy Chief Executive Officer's report for May 2019.

Carried 6/0







President Phillip Blight Shire of Wagin PO Box 200 WAGIN WA 6315 7th Floor, Albert Facey House 469 Wellington Street, Perth

> Mail to: Perth BC PO Box 8489 PERTH WA 6849

Tel: (08) 6557 7500 Fax: (08) 6557 7600 Email: info@audit.wa.gov.au

Dear Sir

FOCUS AUDIT – LOCAL GOVERNMENT MANAGEMENT OF CONTRACT RENEWALS OR EXTENSIONS AND VARIATIONS

The Local Government Amendment (Auditing) Act 2017 gives the Auditor General (OAG) the mandate to audit Western Australia's local governments and regional councils. The OAG also conducts focus audits at a sample of entities as an extension of our annual financial audits. Our aim is to assess how well entities perform common business practices and related controls. The findings of these audits provide an insight to good practice, so all entities, including those not audited, can consider to improve their performance. I have included an information fact sheet which provides more details on focus audits.

The Shire of Wagin was selected to be part of a focus audit on the management of contract renewals or extensions and variations, which will be conducted at eight local governments. The results of our focus audit will be summarised and tabled in Parliament in the first quarter of 2020.

The objective, focus and audit approach of the focus audit is outlined in Attachment A. We will contact the Chief Executive Officer to discuss these details further and to arrange a convenient time for the audit to be conducted.

We look forward to working with staff at the Shire of Wagin. If you have any questions relating to the focus audit, please contact Aram Madnack, Director Financial Audit on 6557 7674 or Renuka Venkatraman, Director Financial Audit on 6557 7574.

Yours sincerely

MARK AMBROSE SENIOR DIRECTOR FINANCIAL AUDIT 27 May 2019

Attach

1986

ATTACHMENT A

MANAGEMENT OF CONTRACT RENEWALS OR EXTENSIONS AND VARIATIONS

Objective and focus

The objective of the audit is to assess whether local governments (LGs) manage their contract renewals or extensions and variations effectively. The audit will also assess whether LGs are maintaining complete and accurate records of contracts.

Our focus for the audit will include, but is not limited to:

- 1. Do LGs have adequate policies and practices for managing contract renewals or extensions and variations?
- 2. Do LGs have complete and accurate records of contracts?
- 3. Are LGs adequately:
 - controlling contract renewals or extensions, including the review of contractor performance before renewing or extending contracts?
 - controlling contract variations, including the review of contractor performance before the variation (if required)
 - complying with management approved delegations before a contract is renewed or extended or undergoes a variation?

Audit approach

This will involve:

- liaison with staff to gain an understanding of policies, procedures and practices for the management of contract extensions and variations.
- a review of policies and practices for the management of contract extensions and variations, including any relevant regulations.
- a review of the controls associated with the management of contract extensions and variations.
- informal progress briefings with nominated liaison(s) including discussion on emerging findings.
- issuing a draft management letter containing our findings for management comments.
- issuing a draft report and seeking agency's comment prior to tabling the report in Parliament.



Dated

What to expect from a focus area audit



Our role is to serve the public interest by providing Parliament with independent and impartial information about state and local government accountability and performance. Our audits are an important part of open and accountable government.



About the OAG

The Office of the Auditor General (OAG) supports the Auditor General in auditing the finances and activities of Western Australian state and local government.

The Parliament (as the representative of the people of Western Australia) is our key client.

The Auditor General reports directly to Parliament not a government minister. This independence and freedom from influence or interference is the cornerstone of public sector audit.

What is a focus area audit?

We conduct these audits at a sample of state or local government entities as an extension of our annual financial audits, using more detailed testing than is required for forming our financial audit opinions.

Our aim is to assess how well entities perform common business practices and related controls.

The findings of these audits provide an insight to good practice, so all entities, including those not audited, can consider their own performance.

More information can be found in our Audit Practice Statement at www.audit.wa.gov.au/corporate-publications.

What our audits don't do

The role and authority of the Auditor General is considerable. However, our audits do not:

- comment on or criticise policy decisions.
 Although, the Auditor General can assess whether state and local government policy has been effectively implemented
- investigate fraud or other criminal matters.
 These matters are handled by the police or the Corruption and Crime Commission
- investigate administrative malpractice by state and local government that affect an individual. Such matters are the mandate of the Ombudsman.

How does the Auditor General decide what to audit?

Deciding what to audit is a key part of the Auditor General's independence and is not subject to direction from Parliament or government.

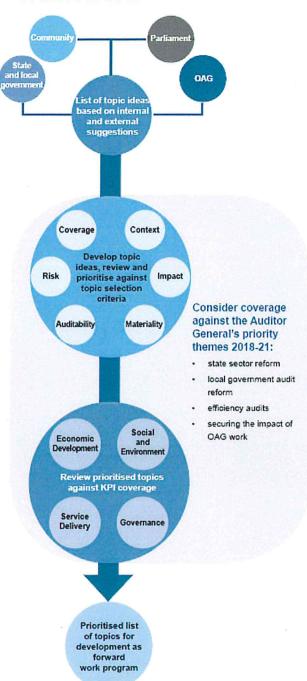
We use a topic selection framework to make sure our selection of topics is objective, robust and transparent.

We seek to select a program that is balanced in its coverage, contains topics that matter to Parliament and the community, and that reflects how and where public sector entities are spending public money.

We make our forward work program available on our website at www.audit.wa.gov.au/audit-program/.



Our topic selection framework



Our approach to auditing

The OAG uses a 'no surprises' approach in carrying out its focus area audits.

These 5 key principles guide our work:

- All audits are conducted in accordance with Australian Auditing and Assurance Standards.
- The highest standards of ethical and personal behaviour are demonstrated.
- All audits are approached in a fair and constructive way.
- Audits are conducted, and reported in an impartial manner.
- Matters of significance arising from audits are reported to Parliament.

More information about our values, how we set our strategy and manage our business to deliver consistently high quality audits can be found in our Transparency Report at www.audit.wa.gov.au/corporate-publications.

Our approach to reporting

We expect state and local government heads to update their Minister/Mayor (or counterpart) on focus area audits at their organisation. However, confidentiality provisions in section 46 of the *Auditor General Act 2006* mean that copies of a report cannot be shared prior to tabling. Our standard practice is to offer relevant parts of the report to the Minister/Mayor before tabling in Parliament.

Important internal controls

While legislation may determine minimum specific requirements, entities still need to ensure they have strong internal controls and good governance. Strong controls make sure things go right and prevent things going wrong. Management needs to have oversight and monitoring of their controls and internal audit is critically important in ensuring controls and oversight are effective. With all this in place, the Auditor General acts as a last line of defence - providing stronger levels of assurance to Parliament, and ultimately the people of Western Australia.



Dated

12.4 CHIEF EXECUTIVE OFFICERS REPORT - MAY 2019

PROPONENT:	Shire of Wagin
OWNER:	Shire of Wagin
LOCATION/ADDRESS:	N/A
AUTHOR OF REPORT:	Chief Executive Officer
SENIOR OFFICER:	Chief Executive Officer
DATE OF REPORT:	18 th June 2019
PREVIOUS REPORT(S):	22 nd May 2019
DISCLOSURE OF INTEREST:	N/A
FILE REFERENCE:	Nil
ATTACHMENTS:	8) WALGA Info Page – Infrastructure, Parks and
	Gardens, 11) Agricultural Region Freight Plan

1) RECRUITMENT - CHIEF EXECUTIVE OFFICER POSITION

A meeting has been arranged between Michael Fitz Gerald from Fitz Gerald Strategies and Council at 6pm on the 25th June 2019. This is prior to the June Council meeting. The meeting will discuss the recruitment process and proposed salary package.

2) DIGITAL SCREEN

Below is a summary of three quotes obtained for a digital screen in Wagin. Cr West has approached a number of organisations in Wagin about contributing to the structure. These included: -

•	Wagin Agricultural Soc	\$10,000
•	Chamber of Commerce	\$10,000
•	WAGS	\$ 5,000
•	Raymond Edward	\$ 5,000
•	Wagin Lions	\$ 5,000
•	Wagin Rotary	\$ 5,000

Company	Size	Sides	Area	Pitch	Price	GST
Spencer Signs	2.3m x 1.79m	2	8.26m2		\$59,265	Excl
S-tech	2.56m x 1.92m	2	9.83m2	10mm	\$42,142	Excl
S-tech	2.56m x 1.92m	2	9.83m2	6.6mm	\$54,897	Excl
Aria Digital	2.66m x 1.92m	2	10.2m2	6mm	\$39,980	Excl

Todate, only one letter confirming their contribution has been received (Wagin Lions). The other organisations (WAC, CofC, WAGS, R Edward & Wagin Rotary) have indicated that they are supportive however no correspondence has been received. Council has budgeted for \$20,000 to go towards the signs.

 May 2019 – No letters have been received todate to enable this project to proceed



• June 2019 – We have received one email from Rotary indicating a contribution of \$2,500 and another email from the Wagin Chamber of Commerce advising they will be writing soon regarding their contribution of \$10,000.

3) ARC INFRASTRUCTURE - FIRE REDUCTION

The CEO recently meet with representatives of ARC Infrastructure regarding the fire hazard along Bolt Rd from Leonora St to Miller St Wagin.

ARC agrees to the fire concerns and are planning to mechanically mulch the section from Leonora St to just north of Sirdar St and install fire breaks on the balance of this section in preparation for burning by the local Brigades. ARC is expecting to the have their clearing dome by mid-April 2019.

- May 2019 Mulching and some burning should take place along the rail line in the next few weeks. There will also be some burning required by the Bush Fire Brigades.
- June 2019 Planning on mulching by 29th June 2019

4) AQUILA - AUSTRALIA

Meetings have been held over the month with Paul Dewar from Aquila Australia regarding the use of the airport for drone operation and training. They will be about 8m wingspan and can carry up to 150kg. The intended purpose is fire control, land mapping, search and rescue and some farm applications

Further meetings will be held, and they hope to be testing the airport with the drones in about 2 months

• **June 2019** – Aquila Australia plan to be testing the drones at the airport in July 2019

5) CINGULAN AUSTRALIA

The earth station is progressing very well with the control room and power shed being installed. The dish and aerials will be erected shortly

6) TELSTRA TOWER - LOCATION

Emails have been sent to VisionStream (Telstra) requesting a meeting to discuss the location of a tower in Wagin.

Awaiting a reply

7) LOT 31 TUDHOE ST WAGIN - GRANT COUSINS

An email has been received from Mr Grant Cousins about selling Lot 31 Tudhoe St Wagin.

He has indicated that he is not interested in selling at this time.

Further advise will be provided to Council July meeting on this matter.

8) NATIVE VEGETATION CLEARING - PERMITS

The State Government has set some new fees for Vegetation clearing permits. The increases are substantial however the fees have not increased since 2004.

78

I have attached a copy of the WALGA news letter regarding this matter.



9) NATIONAL GENERAL ASSEMBLY - CANBERRA 2019

The Shire President attended the National Convention in Canberra from the 15th - 19th June 2019. He may care to comment on the event

10) WARATAH LODGE – STAFF PARKING

Emails have been exchanged regarding the creation of a staff car park on portion of Lot Arnott St Wagin.

A few trees would need to be removed and small section of fence removed.

I am awaiting a formula letter from the Manager of Waratah Lodge prior to setting out conditions.

The proposed conditions will be: -

- No Shire responsibility for damage to vehicle
- No upgrade of area without approval of the CEO
- Should the land be required for a Council development then the parking area will be removed

11) AGRICULTRAL REGION FREIGHT PLAN - COMMENT SOUGHT

I have attached a press release regarding the State Governments "Efficiency – Boosting plan for Agricultural Region freight"

There is a link for the public to undertake the survey.

I would encourage all rural people to complete the survey

12) WASTE - LOCAL LAW

At the recent 4WDL meeting it was resolved that the group would progress this Local Law (LL). The introduction of the LL is to assist Council controlling waste on verges due to the introduction of the Container Deposit Scheme. The Shire of Williams are coordinating the submission of the Local Law.

13) STAFF

• Peter Webster will be on leave from 19th August until 16th September 2019

14) MEETINGS

CCZ Meeting 21.6.19	Teleconference
Council Meeting 25.6.19	Council Chambers Wagin – 7pm
Wagin Sportsground Precinct Redevelopment	
(presentation – stage 1 – needs assessment)	
27.6.19	Council Chambers Wagin – 5 pm
Budget Workshop 27.6.19	Council Chamber Wagin – 7 pm
Tourist and Promotion Comm 9.7.19	Council Chambers Wagin – 7pm
Council Meeting 23.7.19	Council Chambers Wagin – 7pm
Regional Road Group Meeting 26.7.19	Wickepin – 9.30am
Council Meeting 27.8.19	Council Chambers Wagin – 7pm
CCZ meeting 30.8.19	Shire of Beverley – 9.30am
Council Meeting 24.9.19	Council Chambers Wagin – 7pm
Council Meeting 22.10.19	Council Chambers Wagin – 7pm
Council Meeting 26.11.19	Council Chambers Wagin – 7pm
CCZ Meeting 29.11.19	Shire of ? – 9.30am
Council Meeting 17.12.19	Council Chambers Wagin – 7pm
	Council Meeting 25.6.19 Wagin Sportsground Precinct Redevelopment (presentation – stage 1 – needs assessment) 27.6.19 Budget Workshop 27.6.19 Tourist and Promotion Comm 9.7.19 Council Meeting 23.7.19 Regional Road Group Meeting 26.7.19 Council Meeting 27.8.19 CCZ meeting 30.8.19 Council Meeting 24.9.19 Council Meeting 22.10.19 Council Meeting 26.11.19 CCZ Meeting 29.11.19



23 July 2019

CONSULTATION/COMMUNICATION

Nil

STATUTORY/LEGAL IMPLICATIONS:

Nil

POLICY IMPLICATIONS:

Nil

FINANCIAL IMPLICATIONS:

Nil

STRATEGIC IMPLICATIONS:

Nil

VOTING REQUIREMENTS:

Simple

4039 OFFICERS RECOMMENDATION & COUNCIL DECISION

Moved: Cr. G R Ball Seconded: Cr. G K B West

That Council receive the Chief Executive Officer's report for May 2019.

Carried 6/0



25 June 2019

To: Chief Executive Officers,

Infrastructure, Environmental Officers

Organisation: All Local Governments

Date: 30 May 2019

From: Mark Batty - Executive Manager

Environment and Waste

Reference: 05-064-2-0022

Priority: High

Subject: Native Vegetation Clearing Permit application fees to rise from 1 July 2019

Local Government Clearing Regulation Working Group

IN BRIEF:

Operational Area:	Infrastructure, Parks and Gardens
Key Issues:	The State Government has announced increases in fees for clearing permit applications made under Part V of the Environmental Protection Act (1986), effective 1 July 2019.
	 The decision to increase fees follows feedback on the Department of Water and Environmental Regulation (DWER) cost recovery discussion paper (submissions <u>here</u>).
	 WALGA strenuously opposed any fee increase for Local Governments, proposing instead that the State Government first improve the efficiency and effectiveness of clearing regulation system and develop a more comprehensive and strategic approach to native vegetation protection in WA.
	The new fees, although less than had been originally proposed for clearing up to 5 ha, still represent a significant increase and impost on the Local Government sector.
	 The Government has stated that revenue raised from the increased fees will be used to improve timeliness and quality of assessments, including increasing staff numbers, developing or updating guidance documents and improving systems.
	 The Minister for Environment has also announced the development of a general government policy for native vegetation, investigations into improved vegetation mapping, strategic regional conservation planning and continued reform of regulatory processes.
	Further information on the new fee structure can be found on the <u>DWER website</u> .
	 To avoid the increased fees, Local Governments in a position to lodge clearing permits by 30 June 2019 are encouraged to do so.
	 WALGA has been working with DWER and the Department of Biodiversity, Conservation and Attractions (DBCA) in relation to Local Governments' concerns regarding the operation of the regulations of clearing of native vegetation. DWER has agreed to the establishment of a Local Government Clearing Regulation Working Group to provide strategic leadership and guidance on roadside clearing guidelines and policy, including permits and offsets. WALGA is seeking nominations from suitably qualified and experienced metropolitan and regional Local Government officers to serve on this Working Group. Information on how to apply can be found on the WALGA website here.
Action Required:	 Note the increase in clearing permit application fees and consider lodging clearing permit applications by 30 June 2019 where feasible to do so. Consider invitation to nominate for the Local Government Clearing Regulation Working Group. Applications close 10 June 2019.

81

ONE70

LV1, 170 Railway Parade, West Leederville, WA 6007 PO Box 1544, West Perth, WA 6872

T: (08) 9213 2000 F: (08) 9213 2077 info@walga.asn.au

way Juniga Carson.au

New fee structure

The current fee structure for area and purpose permit applications of \$50 - \$200 has been in place since 2004.

Area permits allow the clearing of a specific area, such as clearing for a gravel pit. Purpose permits allow the clearing of different areas from time to time for a specified purpose. Local Governments, government agencies, mining companies and utilities (roads, railways, gas, water, power) are examples of organisations that require this type of permit.

The existing and new fee structures effective 1 July 2019 are shown in Tables 1 and 2 below by land use zone. Fees will now be differentiated for clearing activity in the south-west (intensive) or rest of state (extensive) zone as shown in Figure 1. For both zones purpose permit applications will be subject to a component fee of \$2000 in addition to the area fee, due to the increased complexity of assessing and administering these permits over their duration.

Table 1 – Current and new clearing permit fees for Local Government - Intensive land use zone

	Permit Type			
size (ha)	A	rea	Purpose*	
	Current	1 July 2019	Current	1 July 2019
0-1	50	400	200	2400
more than 1 - 5	100	600	200	2600
more than 5 - 10	100	1500	200	3500
more than 10 - 50	200	2000	200	4000
more than 50 - 100	200	3000	200	5000
more than 100 - 500	200	4000	200	6000
more than 500 -1000	200	5000	200	7000
more than 1000	200	10000	200	12000

^{*} area fee plus purpose permit component fee of \$2000

Table 2 - Current and new clearing permit fees for Local Government - Extensive land use zone

	Permit Type				
size (ha)	Į.	\rea	Purpose*		
	Current	1 July 2019	Current	1 July 2019	
0-1	50	400	200	2400	
more than 1 - 5	100	600	200	2600	
more than 5 - 10	100	750	200	2750	
more than 10 - 50	200	1000	200	3000	
more than 50 - 100	200	1500	200	3500	
more than 100 - 500	200	2000	200	4000	
more than 500 -1000	200	2500	200	4500	
more than 1000	200	5000	200	7000	

^{*} area fee plus purpose permit component fee of \$2000

ONE70

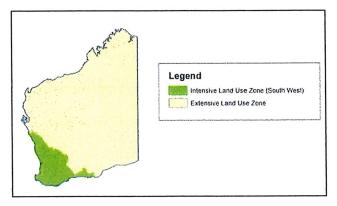
LV1, 170 Railway Parade, West Leederville, WA 6007 PO Box 1544, West Perth, WA 6872

T: (08) 9213 2000 F: (08) 9213 2077 info@walga.asn.au

1996

www.walga.asn.au 23 July 2019

Figure 1 - Land use zones

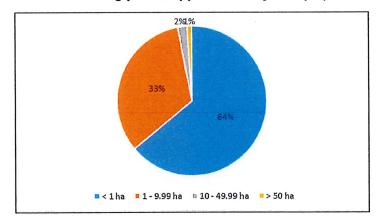


Implications for Local Governments

The clearing permit application fee increase will impact on Local Government, which as a sector represents a significant proportion of all clearing permit applications, second only to the State Government. Over the period 2016-17 to 2017-18, Local Governments submitted approximately 250 clearing permit applications. In 2017-18, 23 per cent of all clearing permit applications were submitted by Local Governments.

Almost all Local Government clearing permit applications since 2016-17 were for clearing of less than 10 ha. Over the same period Local Governments made only two applications to clear more than 50 ha, both of which were in the extensive zone (Figure 2 refers). Approximately 90 per cent of all Local Government permit applications were for clearing in the intensive zone.

Figure 2 – Local Government clearing permit applications by size (ha) 2016/17 – 2018/19



The impact of the fee increases on individual Local Governments will depend on the number and type of clearing permits required, which will vary depending on their location, composition of their local road network, ratepayer base and other factors driving road maintenance, widening and construction.

Local Governments in a position to submit clearing permits prior by 30 June 2018 should consider doing so in order to avoid the increased fees for projects to be delivered in the coming financial year.

Local Government Clearing Regulation Working Group

Local Governments have raised concerns with the operation of the regulation of the clearing of native vegetation, including delays in assessment, approvals and resolution of appeals, a lack of or inconsistent guidance, interaction with other regulation, offsets and lack of data.

ONE70

WALGA has been working with DWER and the Department of Biodiversity, Conservation and Attractions (DBCA) to address these concerns. DWER has agreed to WALGA's proposal to establish a Local Government Clearing Regulation Working Group to provide strategic leadership and guidance on roadside clearing guidelines and policy, including permits and offsets. The group will comprise:

- one metropolitan Local Government officer representative;
- two non-metropolitan Local Government officer representatives;
- one WALGA representative;
- one DBCA representative;
- one DWER representative (Compliance and Enforcement); and
- one DWER representative (Native Vegetation Regulation).

WALGA is seeking nominations from suitably qualified and experienced metropolitan and regional Local Government officers to serve on this Working Group. Information on how to apply can be found on the WALGA website <a href="https://example.com/here.com/he

For further information please contact:

Environment Policy Manager, Nicole Matthews on 9213 2039 or email nmatthews@walga.asn.au
Governance Support Officer, Chantelle O'Brien, 9213 2013 or email nominations@walga.asn.au

ONE70

COPY

Efficiency-boosting plan for agricultural region freight released for comment

Wednesday, 5 June 2019

- McGowan Government election commitment to boost freight and trade efficiency
- Freight priorities identified for the Mid-West, Wheatbelt, Great Southern and Goldfields-Esperance agricultural regions
- New draft strategy to guide policy and investment decisions for the next 10 years
- Initial \$10 million investment to upgrade key commodity routes announced today
- Final plan will help State Government vie for Commonwealth funding

The draft 'Revitalising Agricultural Region Freight Strategy - Responding to Change' has today been released for public comment.

The strategy provides a framework to prioritise decision-making to address the key challenges faced when transporting grain, livestock, hay, fertiliser and agricultural lime in the key agricultural regions of the Mid-West, Wheatbelt, Great Southern and Goldfields-Esperance.

The strategy has identified more than 20 multi-modal regional transport infrastructure project packages, which can assist in improving agricultural freight efficiencies and productivity.

These include upgrading rail lines and improving access for longer trains, building new regional intermodal terminals and upgrading roads to allow for heavy vehicle access.

Coinciding with the release of today's draft strategy is the announcement of 20 regional road upgrades worth a total of \$10 million as part of the State Government's Commodity Freight Routes package announced in the recent State Budget.

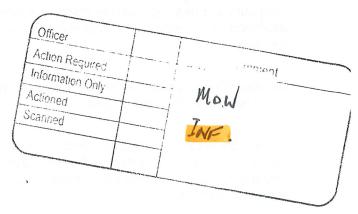


Hon Rita Saffioti BBus MLA Minister for Transport; Planning



Hon Alannah MacTiernan MLC

Minister for Regional Development; Agriculture and Food; Ports; Minister Assisting the Minister for State Development, Jobs and Trade



https://

Many of the secondary freight roads funded feature as priority upgrades in the draft 'Revitalising Agricultural Region Freight Strategy - Responding to Change'.

The State Budget also had \$14 million allocated to Wheatbelt Secondary Freight Routes to complement \$70 million put forward by the Commonwealth. This is part of the State Government's wider \$2 billion regional roads budget for Western Australia.

The State Government is seeking public comment on the strategy via

http://www.mysaytransport.wa.gov.au/RARFstrategy. The feedback period closes on July 12, 2019.

Comments attributed to Transport Minister Rita Saffioti:

"With the agricultural and food sector representing about 10 per cent of WA's economy, we need to ensure our crucial transport supply chains continue to improve, helping our key regional agricultural areas prepare for future growth.

"The draft Revitalising Agricultural Region Freight Strategy identifies high priority infrastructure investments and regulatory improvements to help enhance efficiency, safety and economic growth of our agricultural sector - which are central to our ability to compete on a global scale.

"The strategy provides a framework for business cases to be developed for road, rail, intermodal and port infrastructure projects for the next 10-15 years.

"Having an endorsed strategy will help the State Government apply for further Commonwealth funding for regional transport infrastructure.

"We are seeking public comment on the draft strategy to ensure the best agricultural freight outcomes can be achieved for the key agricultural regions into the future."

Comments attributed to Regional Development Minister Alannah MacTiernan:

"This draft freight strategy has been developed in step with the needs of industry and the key agricultural regions to ensure we produce the best result for Western Australia.



"The freight task associated with agricultural supply chains presents challenges that are unique to these regions.

"Improving transport efficiency across the agricultural supply chains will go a long way towards boosting the international competitiveness of WA products, and ensuring we have diverse regional economies."

Transport Minister's office - 6552 5500 Regional Development Minister's office - 6552 6200



Dated

13. AGENDA ITEMS

13.1 DELEGATION AMENDMENT - NO.20 PAYMENT OF ACCOUNTS

PROPONENT:	Shire of Wagin
OWNER:	Shire of Wagin
LOCATION/ADDRESS:	Shire of Wagin
AUTHOR OF REPORT:	Deputy Chief Executive Officer
SENIOR OFFICER:	Chief Executive Officer
DATE OF REPORT:	20 th June 2019
PREVIOUS REPORT(S):	N/A
DISCLOSURE OF INTEREST:	N/A
FILE REFERENCE:	N/A
ATTACHMENTS:	Delegation # 20 Payment of Accounts

BRIEF SUMMARY:

Council to approve the amendments to Delegation No 20 - Payment of Accounts.

BACKGROUND/COMMENT:

Council Delegation No 20 Payment of Accounts gives approval for delegated personnel to sign cheques and authorise electronic funds transfers (EFT) to enable payments and transfers to be made as part of the Shire's operational requirements.

With the Manager of Finance taking maternity leave there is need to add another senior officer to sign cheques and authorise electronic funds transfers. This is to ensure there is adequate personnel to authorise these payments, particularly in times of staff leave.

The changes to the delegation are to add the Manager of Works as a signatory and authoriser of payments and for the Deputy CEO to check and authorise the list of payments. The author has also strengthened the delegation by adding the number of signatories or authorisers required to pay accounts. These changes have been highlighted in yellow.

CONSULTATION/COMMUNICATION:

Nil

STATUTORY/LEGAL IMPLICATIONS:

Local Government Act 1995 – Section 5.46(2)

POLICY IMPLICATIONS:

Nil

FINANCIAL IMPLICATIONS:

Nil



Dated

STRATEGIC IMPLICATIONS:

Nil

VOTING REQUIREMENTS:

Absolute Majority

4040 OFFICERS RECOMMENDATION & COUNCIL DECISION

Moved: Cr. G R Ball Seconded: Cr. B L Kilpatrick

That Council approve the amendments to Delegation no 20 – Payment of Accounts, to include the Manager of Works as a signatory and authoriser of payments and the Deputy Chief Executive Officer as an authoriser of the list of payments.

Carried 6/0



Delegation No:20 Payment of Accounts

Date Adopted:	24 April 2012 Minute #1896
Date Last Reviewed:	19 June 2018 Minute #3761
Policy Reference:	

Delegate:	CEO
On-Delegated:	Yes
Chief Executive Instruction:	Yes

Legal (Parent): Local Government (Financial Management) Regulation 12

"A payment may only be made from the municipal or trust fund – (a) if the Local Government has delegated to the CEO the exercise of its powers to make payments from those funds by the CEO; or (b) otherwise, if the payment is authorised in advance by a resolution of council."

Legal (Subsidiary):		

Other Comments

Council Delegates its authority and power to the Chief Executive Officer to make payments from the Municipal or Trust Fund provided:

- 1. A list of payments made is presented to Council, in accordance with Financial Management Regulation 13.
- 2. All cheques signed are to be by two authorised signatories. The Chief Executive Officer or Manager of Finance or Deputy Chief Executive Officer or Manager of Works or the Shire President.
- 3. The following procedure is to be implemented for the authorisation of payments made by Electronic Funds Transfer (EFT):
 - (i) A list of payments to be made by EFT is checked and authorised by the Chief Executive Officer or the Deputy Chief Executive Officer or Manager of Finance
 - (ii) Online authorisation for the funds transfer is made by any two of the Chief Executive Officer or Manager of Finance or Deputy Chief Executive Officer or Manager of Works or Shire President.
 - (iii) Council is given a list of payments made by EFT each month as part of the financial statement sent out with the agendas.

Authorised Officer:

Chief Executive Officer

On-Delegated :-

Manager of Finance
Deputy Chief Executive Officer
Manager of Works
Shire President



13.2 SCHEDULE OF FEES AND CHARGES 2019/2020

PROPONENT:	Deputy CEO
OWNER:	Shire of Wagin
LOCATION/ADDRESS:	Shire of Wagin
AUTHOR OF REPORT:	Deputy CEO
SENIOR OFFICER:	Chief Executive Officer
DATE OF REPORT:	13 th June 2019
PREVIOUS REPORT(S):	11 th June 2018
DISCLOSURE OF INTEREST:	N/A
FILE REFERENCE:	N/A
ATTACHMENTS:	Schedule of Fees and Charges 2019/2020

BRIEF SUMMARY:

For Council to adopt the Schedule of Fees and Charges as presented for the 2019/2020 financial year.

BACKGROUND:

The Local Government Act 1995, Part 6 – Financial management, Division 5 – Financing local government activities, Subdivision 2 – Fees and charges, 6.16. Imposition of fees and charges states in point (3) Fees and charges are to be imposed when adopting the annual budget but may be – (a) imposed* during a financial year; and (b) amended* from time to time during a financial year. *Absolute majority required.

The last three financial years have seen Council adopt the Schedule of Fees and Charges in June which differed from previous financial years where they adopted in August as part of the budget adoption process. Due to the successful implementation of this, we are asking Council to adopt the Schedule of Fees and Charges for the new financial year in June again to enable the new charges to be imposed as at the 1st of July of the new financial year.

COMMENT:

The Schedule of Fees and Charges are set by Council to guide staff on the recovery of costs associated with goods and services the Council provide or proposes to provide to the Community.

There have been some minor changes and increases through-out the document, staff will go through these changes at the meeting.

As the up-coming Budget Workshop won't be held until after the June Council meeting this will be the first time Councillors will have an opportunity to look at the new fees and charges schedule. However, Councillors can still make changes to the document on the meeting night before adoption.

It is still a requirement for Council to adopt the Schedule of Fees and Charges 2019/2020 at the time the 2019/2020 Annual Budget is adopted in August.

CONSULTATION/COMMUNICATION:

Council Staff

STATUTORY/LEGAL IMPLICATIONS:



Dated

Local Government Act 1995

POLICY IMPLICATIONS:

Nil

FINANCIAL IMPLICATIONS:

Schedule of Fees and Charges 2019/2020 Budget 2019/2020

STRATEGIC IMPLICATIONS:

Nil

VOTING REQUIREMENTS:

Absolute Majority

4041 OFFICERS RECOMMENDATION & COUNCIL DECISION

Moved: Cr. G R Ball Seconded: Cr. B L Kilpatrick

That Council adopts the Schedule of Fees and Charges for the 2019/2020 financial year.

Lost 5/1 absolute majority required





Description	GL Code	GST	2018/2019	2019/2020

GENERAL PURPOSE FUNDING

Rate Revenue						
Co-operative Bulk Handling Grain Storage Facilities -						
Charge per tonne in lieu of rates	1031040.100	N	\$0.0	0526 x 18/19	\$0	.0526 x 18/19
(Agreement indexed to percentage increase in rates each year)			ra	te increase	r	ate increase
Rates Instalment Administration Charge	1031050.156	N	\$	5.50	\$	5.50
(Charge to offset additional postage & handling)						
Rate Inquiry Standard (settlement agents)	1031055.156	N	\$	55.00	\$	55.00
Rate Inquiry Complex (settlement agents)	1031055.156	N	\$	110.00	\$	110.00
Electoral Roll	1031033.130	Y	\$	20.00	\$	20.00
Electoral Non		•	Ţ	20.00	Y	20.00
Other General Purpose Funding						
Photocopies						
A4 Copies - Black & White - per side	1032025.156	Υ	\$	0.50	\$	0.50
A4 Copies - Colour - per side	1032025.156	Υ	\$	0.70	\$	0.70
A3 Copies - Black & White - per side	1032025.156	Υ	\$	0.90	\$	0.90
A3 Copies - Colour - per side	1032025.156	Υ	\$	1.50	\$	1.50
Facsmilie Transmission						
Sending - 1st page	1032025.156	Υ	\$	3.50	\$	3.50
Sending - 2nd page and thereafter	1032025.156	Υ	\$	1.50	\$	1.50
Receiving	1032025.156	Υ	\$	1.00	\$	1.00
Laminating						
A4	1032025.156	Y	\$	1.60	\$	1.60
A3	1032025.156	Υ	\$	2.60	\$	2.60
Equipment						
PA System - Community Groups & Sporting Clubs	1032025.156	Υ	\$	60.00	\$	60.00
PA System PA System	1032025.156	Y	\$	160.00	\$	160.00
Projector and Screen	1032025.156	Y	\$	60.00	\$	60.00
	1032023.130	'	ر	00.00	Ţ	00.00

LAW, ORDER AND PUBLIC SAFETY

Bond on PA System / Projector and Screen $\,$

Fire Prevention						
Fire Maps						
A1	1051015.156	Υ	\$	25.00	\$	25.00
Town Blocks - Burning Off Fees	1051025.121	N	Cost	Recovery +	Cost Re	ecovery +
(Fees to cover insurance charge per block)			\$50 In	surance Cost	\$50 Insu	rance Cost

1100070

Animal Control				
Dog Impound Fees				
Daily Pound Fee	1052005.152	Υ	\$ 20.00	\$ 20.00
Impound and Release Fee	1052005.152	Υ	\$ 90.00	\$ 90.00
Destruction of Dog	1052005.152	Υ	\$ 55.00	\$ 55.00
Dog Fines in accordance with Dog Act / Shire Local Law				



23 July 2019 Dated

150.00 \$

150.00



Description	GL Code	GST	2018/2019	2019/2020
Cat Impound Fees				
Daily Pound Fee	1052006.152	Υ	\$ 20.00	\$ 20.00
Impound and Release Fee	1052006.152	Υ	\$ 90.00	\$ 90.00
Destruction of Cat	1052006.152	Υ	\$ 55.00	\$ 55.00
Cat Fines in accordance with Cat Act / Shire Local Law				
Hire of Animal Traps				
Hire per week	1052010.156	Υ	\$ 20.00	\$ 20.00
Deposit	1052010.156	N	\$ 50.00	\$ 50.00
Deposit - pensioner	1052010.156	N	\$ 25.00	\$ 25.00
Dog Registration				
Sterilised Dog - 1 year	1052015.156	Υ	\$ 20.00	\$ 20.00
Sterilised Dog - 3 years	1052015.156	Υ	\$ 42.50	\$ 42.50
Sterilised Dog - Lifetime	1052015.156	Υ	\$ 100.00	\$ 100.00
Unsterilised Dog - 1 year	1052015.156	Υ	\$ 50.00	\$ 50.00
Unsterilised Dog - 3 years	1052015.156	Υ	\$ 120.00	\$ 120.00
Unsterilised Dog - Lifetime	1052015.156	Υ	\$ 250.00	\$ 250.00
Pensioner	1052015.156	Υ	50% off	50% off
Working Dog	1052015.156	Υ	25% off	25% off
Transfer of Dog Registration	1052015.156	Υ	\$ 15.00	\$ 15.00
Application to keep more than 2 dogs	1052015.156	Υ	\$ 80.00	\$ 80.00
50% off fees for registration of dogs after 31 May - 1 year only				
**refund may apply to unsterilised dog becoming sterilised				
Cat Registration				
1 Year	1052016.156	Υ	\$ 20.00	\$ 20.00
Registered after 31 May to 31 October	1052016.156	Υ	\$ 10.00	\$ 10.00
3 Years	1052016.156	Υ	\$ 42.50	\$ 42.50
Life Registration	1052016.156	Υ	\$ 100.00	\$ 100.00
Breeder Registration - per breeding cat	1052016.156	Υ	\$ 100.00	\$ 100.00
Pensioner	1052016.156	Υ	50% off	50% off
Transfer of Cat Registration	1052016.156	Υ	\$ 15.00	\$ 15.00
Dangerous/Restricted Breed Requirements				
Dangerous Dog/Restricted Breed Collar	1052020.121	Υ	\$ 50.00	\$ 50.00
Dangerous Dog/Restricted Breed Sign WA on sheetmetal	1052020.121	Υ	\$ 40.00	\$ 40.00

As per legislation

HEALTH

Droventative Comises Administration 9 Inspection					
Preventative Services - Administration & Inspection Food Premises Fees					
Application for registration / notification of food premises	1074005.156	N	\$ 110.00	\$	110.00
Review of registration / notification of food premises	1074005.156	N	\$ 100.00	•	100.00
Transfer of Registration Fee	1074005.156	N	\$ 62.00	\$	62.00
Plans Assessment Fee - Small - Residential	1074005.156	N	\$ 78.00	\$	78.00
Plans Assessment Fee	1074005.156	N	\$ 155.00	\$	155.00
Plans Assessment Fee - Supermarkets or Premises > 2	1074005.156	N	\$ 240.00	\$	240.00
Inspection of Premises on request	1074005.156	N	\$ 173.00	\$	173.00
Request for copy of Condemnation Certificate	1074005.156	N	\$ 80.00	\$	80.00





Schedule of Fees and Charges 2019/20

Description	GL Code	GST	20	018/2019	2	019/2020
Description	GE COGC	<u> </u>	20	010/2013		013/2020
Copy of Food Sampling Results Certificate	1074005.156	N	\$	27.00	\$	27.00
Temporary Food Business Assessment Fee (per occasion)	1074005.156	N	\$	40.00	\$	40.00
Temporary Food Business Assessment Fee (annual)	1074005.156	N	\$	180.00	\$	180.00
Lodging House Registration Fees						
Application for Registration of Lodging House < 15 lodgers	1074005.156	N	\$	354.00	\$	354.00
Renewal of Registration of Lodging House < 15 lodgers	1074005.156	N	\$	236.00	\$	236.00
Application for Registration of Lodging House 15 or more lodgers	1074005.156	N	\$	506.00	\$	506.00
Renewal of Registration of Lodging House 15 or more lodgers	1074005.156	N	\$	338.00	\$	338.00
Temporary Accommodation Approval Fees						
Application for Approval to camp (Regulation 11 Caravan Parks &	1074005.156	N	\$	235.00	\$	235.00
Camping Grounds Regulations 1997)						
General Fees						
Request for a Section 39 Liquor Certificate	1074005.156	N	\$	190.00	\$	190.00
Premises Plan Assessment Fee - miscellaneous	1074005.156	N	\$	155.00	\$	155.00
Request for Inspection of Premises - miscellaneous	1074005.156	N	\$	173.00	\$	173.00
Request for Premises Inspection Report	1074005.156	N	\$	153.00	\$	153.00
Reports to Settlement Agents	1074005.156	N	\$	103.00	\$	103.00
Copy of Certificate of Analysis	1074005.156	N	\$	27.00	\$	27.00
Itinerant Food Vans / Traders						
Application or Renewal of Itinerant Food Van / Traders Permit Fee	1074005.156					
Per Occasion	1074005.156	N	\$	30.00	\$	30.00
One Month	1074005.156	N	\$	100.00	\$	100.00
Twelve Months	1074005.156	N	\$	600.00	\$	600.00
For the first 12 months the fee is set at 50% of the stated amount						
as an encouragement to establish new businesses in the Shire						
Water Sampling Fee						
Chemical Swimming Pool Sample	1074005.156	N	\$	14.00	\$	14.00
Micro / Amoeba Swimming Pool Sample	1074005.156	N	\$	34.00	\$	34.00
Private Water Supply Sampling Fee	1074005.156	N	\$	72.00	\$	72.00
Effluent Disposal Fee						
Local Government application fee - paid to local government	1074005.156	N	\$	118.00	\$	118.00
When EDPH approval is required / Health Department of WA						
application fee:						
a) with a local government report	1074005.156	N	\$	51.00	\$	51.00
b) without a local government report	1074005.156	N	\$	110.00	\$	110.00
Local government report fee	1074005.156	N	\$	118.00	\$	118.00
Fee for the grant of a permit to use an apparatus	1074005.156	N	\$	118.00	\$	118.00
Request for re-inspection	1074005.156	N	\$	123.00	\$	123.00
Other Health						_
Wagin Medical Centre - Meeting/Consultant Room						
Professional Organisations / Bodies	1076020.153	Υ	\$	80.00	\$	100.00
Non Profit Organisations / Bodies	1076020.153	Υ	\$	30.00	\$	35.00





Description GL Code GST 2018/2019 2019/2020

EDUCATION AND WELFARE

HACC Program

1164 of 150014	
Support Service Unit of Level 1 Level 2	
Service Fee for each client	
Support Services Included in Fee Cap Domestic Assistance / Personal Care / Respite Care / Social Support / Durit Cos	+
Per hour S 8.00	t per hour
Unit Cos	
Social Support Group Per occasion S 8.00	hour
Unit Cos	
Centre Based Day Care (excludes transport and meal) Per occasion S 8.00	hour
Number and Allied Health	t per
Nursing and Allied Health Per occasion \$ 8.00	hour
Home Maintenance Per hour \$ 10.00 Unit Cos	t per
Home Waintenance	hour
Support Services Excluded from Fees Cap	
Ć0.00	
\$9.00 - One Course Full co	ort of
Meals delivered at home or meals received at a centre* Per meal	meal
Courses	iiicai
Courses	
Home Modification** Per job \$ Variable Unit 0	Cost
Podiatry Per occasion \$ 30.00 Unit 0	Cost
Transport***	
Centre Based Day Care or Group Bus / Vehicle Transport Per one way tı \$ 2.50 Unit 0	
Up to 10 kms Per one way to \$ 5.00 Unit 0	
11 kms to 30 kms Per one way tı \$ 8.00 Unit (
31 kms to 60 kms	
61 kms to 99 kms Per one way tı \$ 15.00 Unit 0	Cost
Social Support	
Volunteer Home Visits Free Free	
Telecross Telephone Support Services Free Free	
Title Title	
Counselling, Support Information and Advocacy	
Advisory, advocacy Free Free	
Counselling Support Free Free	
Carer Support Free Free	





Description	GL Code	GST	2018/2019	2019/2020
Other Support				
Client Care Co-ordination		Free		Free
Provision of Information		Free		Free
Assessment and Review		Free		Free

Note

- * These costs should be paid for by the client and there is no fee reduction
- ** A negotiated fee linked to the cost of the job will apply
- *** Transport fees, kilometre ranges and aligning transport fees to income levels were reviewed and supported by a representative group of transport service providers

Status	Level 1	Level 2
	¢0, ¢50,000	More than
Single	\$0 - \$50,000	\$50,001
40, 400		More than
Couple Combined	\$0 - \$80,000	\$80,001
Level 1 - Fees Cap \$64 per week		

Level 2 - Fees Cap \$154 per week

Note

Income Level 1 calculated using maximum income for full Aged Pension, Part Aged Pension and equivalent income Income Level 2 calculated using income limit for Commonwealth Seniors' Health Card (based on March 2013 Australian Government Age Pension maximum income rate increases)

COMMUNITY AMENITIES

Sanitation - Household Refuse					
Refuse Disposal Fees		· · · · · · · · · · · · · · · · · · ·	•		
Domestic Rubbish Service Fee (residential) 1 bin per annum	1101005.156	N	\$	320.00	\$ 325.00
Additional Service	1101005.156	N	\$	320.00	\$ 325.00
Domestic Rubbish Service Fee (residential) 240L additional charge	1101005.156	N	\$	20.00	\$ -
Note - charges based on recovery of costs associated with the					
collection, recycling and disposal of refuse					
Bin Replacement Fees					
Replacement Whole Recycling / Green Bin	1101005.156	Υ	\$	135.00	\$ 135.00
Replacement Recycling / Green Bin Lid	1101005.156	Υ	\$	25.00	\$ 25.00
Replacement Bin Wheels	1101005.156	Υ	\$	25.00	\$ 25.00
Refuse Site Fees					
1 x 120L or 240L Mobile Garbage Bin (and units 240L thereafter)	1102020.156	Υ	\$	6.00	\$ 6.00
Car Boot Load	1102020.156	Υ	\$	6.00	\$ 6.00
Station Wagon Boot Load	1102020.156	Υ	\$	12.00	\$ 12.00
Van / Utility / Trailer (not exceeding 1.8m x 2.2m)	1102020.156	Υ	\$	16.00	\$ 16.00
Truck (per tonne)	1102020.156	Υ	\$	20.00	\$ 20.00
Bulk Bin (per m3)	1102020.156	Υ	\$	15.00	\$ 15.00
Car Body (if placed in recyclable area)	1102020.156		\$	-	\$ -
Truck Body / Large Equipment (if placed in recyclable area)	1102020.156		\$	-	\$ -
White Goods (if placed in recyclable area)	1102020.156		\$	-	\$ -
Computers / Televisions / Paint tins / Plastic Car parts / Gas Bottles	1102020.156	Υ	\$	2.00	\$ 2.00
Asbestos (\$200/m3 or part thereof)	1102020.156	Υ	\$	200.00	\$ 200.00
Batteries (car, truck etc)	1102020.156		\$	-	\$ -





GL Code	GST	2018/2019	2019	9/2020
2020.156		\$ -	Ś	-
2020.156		\$ -	\$	-
2020.156		\$ -	\$	-
2020.156		\$ -	\$	-
2020.156	Υ	5 0.04	\$	0.04
2020.156	Υ	\$ 0.07	\$	0.07
2020.156	Υ	6.00	\$	3.00
2020.156		\$ -	\$	-
2020.156		\$ -	\$	-
2020.156	Υ	\$ 2.00	\$	2.00
2020.156	Υ	\$ 37.00	\$	-
2020.156	Υ	\$ 37.00	\$	37.00
2020.156	N :	\$ 110.00	\$	-
2002.156	N	320.00	\$	325.00
	22020.156 22020.156 22020.156 22020.156 22020.156 22020.156 22020.156 22020.156 22020.156 22020.156 22020.156 22020.156 22020.156 22020.156	12020.156 12020.156	2020.156 \$ - 2020.156 \$ - 2020.156 \$ - 2020.156 \$ - 2020.156 Y \$ 0.04 2020.156 Y \$ 0.07 2020.156 Y \$ 6.00 2020.156 Y \$ 2.00 2020.156 Y \$ 2.00 2020.156 Y \$ 37.00 2020.156 Y \$ 37.00 2020.156 Y \$ 37.00 2020.156 Y \$ 110.00	2020.156

Town Planning & Regional Development

1. Determining a development application (other than for an extractive industry) where the development had not commenced or been carried out and the estimated cost of the development is -

a) not more than \$50,000	1106005.156		\$	147.00	\$	147.00
b) more than \$50,000 but not more than \$500,000		0.32% of tl	he est	imated cos	t of d	evelopmen
c) more than \$500,000 but not more than \$2.5 million		\$1,700	+ 0.25	57% for eve	ery \$1	in excess o \$500,000
d) more than \$2.5 million but not more than \$5 million		\$7,161 + 0.2	06% f	or every \$1	in ex	cess of \$2.5

- e) more than \$5 million but not more than \$21.5 million
- f) more than \$21.5 million
- ${\bf 2.\ Determining\ a\ development\ application\ (other\ than\ for\ an\ extractive\ industry)\ where\ the\ development\ has\ commenced\ or\ been\ carried\ out}$
- 3. Determining a development application for an extractive industry where the development has \underline{not} commenced or been carried out
- 4. Determining a development application for an extractive industry where the development has commenced or been carried out
- 5A. Determining an application to ammend or cancel development approval
- 5. Providing a subdivision clearance for -
- a) not more than 5 lots (per lot)
- b) more than 5 lots but not more than 195 lots
- c) more than 195 lots

nt of 00 .5 million \$12,633 + 0.123% for every \$1 in excess of \$5 million 34,196 \$ 34,196 The fee in Item 1 plus, by way of penalty, twice that fee \$ 739.00 \$ 739.00 The fee in Item 3 plus, by way of penalty, twice that fee 295.00 \$ 295.00 73.00 \$ 73.00 \$73 per lot for the first 5 lots then \$35 per lot 7,393.00 \$ 7,393.00





Description	GL Code	GST 2	2018/2019	2019	/2020
			,		
6. Determining an initial application for approval of a home occupation or home business where the home occupation or home business has <u>not</u> commenced		\$	222.00	\$	222.00
7. Determining an initial application for approval of a home occupation or home business where the home occupation or home business has commenced		The fee in	Item 6 plus, b		penalty, that fee
8. Determining an application for the renewal of an approval of a home occupation or home business where the application is made before the approval expires		\$	73.00	\$	73.00
9. Determining an application for the renewal of an approval of a home occupation or home business where the application is made after the approval has expired		The fee in	Item 8 plus, t		penalty, that fee
10. Determining the application for a change of use or for an alteration or extension or change of a non-conforming use to which item 1 does not apply, where the change or the alteration, extension or change has not commenced or been carried out		\$	295.00	\$	295.00
11. Determining the application for a change of use or for an alteration or extension or change of a non-conforming use to which item 2 does not apply, where the change or the alteration, extension or change has commenced or been carried out		The fee in I	tem 10 plus, t		penalty, that fee
12. Public advertising of development applications, scheme amendments, Structure Plans, Activity Centre Plans or Development Plans		Cost plus 10	0% administra	tion fee _l	plus 10% GST
13. Providing a zoning certificate		\$	73.00	\$	73.00
14. Replying to a property settlement questionnaire		\$	73.00	\$	73.00
15. Providing written planning advice 16. Scheme Amendments		\$	73.00	\$	73.00
a) upon lodgement of the Scheme Amendment request with the local government		\$1,350 p	olus 10% GST	50 plus 1	.0% GST
b) following initiation of Scheme Amendment by the local government and prior to referral to the EPA for environmental clearance		\$1,350 p	olus 10% GST	50 plus 1	.0% GST
17. Structure Plans, Activity Centre Plans or Development Plans					
a) upon lodgement of the Structure Plan, Activity Centre Plan or Development Plan with the local government		\$1,350 p	olus 10% GST	50 plus 1	.0% GST
b) following adoption of the Structure Plan, Activity Centre Plan or Development Plan by the local government and prior to public advertising		\$1,350 p	olus 10% GST	50 plus 1	.0% GST

In accordance with state planning fees

Other Community Amentities				
Cemetery Fees				
Interment				
Burial Fee - Interment in grave 2.1m deep	1107005.156	Υ	\$ 850.00	\$ 950.00
Placement of Ashes in an existing grave	1107005.156	Υ	\$ 120.00	\$ 140.00
Additional depth of 0.3m	1107005.156	Υ	\$ 300.00	\$ 310.00
Interment without due notice - additional charge	1107005.156	Υ	\$ 250.00	\$ 260.00
Interment on weekends or public holidays - additional charge	1107005.156	Υ	\$ 400.00	\$ 420.00
Interment not in usual hours - additional charge	1107005.156	Υ	\$ 200.00	\$ 210.00





Land for Burial (additional burial fees) A Grant of Right of Burial issued for each lot 2.4m x 1.2m x 2.1m Pre-need (reserved in advance maximum period 10 years) Renewable (subject to any increased charges) Re-opening Interment I107005.156 Y \$ 185.00 \$ 190.00 Re-burial after exhumation I107005.156 Y \$ 850.00 \$ 950.00 Exhumation I107005.156 Y \$ 1,500.00 \$ 1,600.00 Re-burial after exhumation I107005.156 Y \$ 120.00 \$ 10.00 Disposal of Ashes Brick Niche Single (plus cost of plaque and fixing) I107005.156 Y \$ 120.00 \$ 125.00 Single Niche Wall Reservation I107005.156 Y \$ 150.00 \$ 155.00 Single Niche Wall Reservation I107005.156 Y \$ 110.00 \$ 115.00 Miscellaneous Charges Permission to erect headstone I107005.156 Y \$ 65.00 \$ 65.00 Permission to erect monument I107005.156 Y \$ 65.00 \$ 65.00 Copy of right of burial I107005.156 Y \$ 40.00 \$ 40.00 Grave Number plate I107005.156 Y \$ 220.00 \$ 220.00 Single Funeral Directors Annual License I107005.156 Y \$ 100.00 \$ 100.00 Monumental Masons Annual License I107005.156 Y \$ 200.00 \$ 200.00 Single Honemal Masons Permit I107005.156 Y \$ 200.00 \$ 200.00 Single Monumental Masons Permit I107005.156 Y \$ 200.00 \$ 200.00 Single Monumental Masons Permit I107005.156 Y \$ 200.00 \$ 200.00 Single Monumental Masons Permit I107005.156 Y \$ 200.00 \$ 200.00	Description	GL Code	GST	2	2018/2019		019/2020
A Grant of Right of Burial issued for each lot 2.4m x 1.2m x 2.1m 2.1m 2.1m x 1.2m x 2.1m Pre-need (reserved in advance maximum period 10 years) Renewable (subject to any increased charges) I107005.156							
2.4m x 1.2m x 2.1m Pre-need (reserved in advance maximum period 10 years) I107005.156 Y \$ 175.00 \$ 180.00 Renewable (subject to any increased charges) I107005.156 Y \$ 185.00 \$ 190.00 Re-opening Interment I107005.156 Y \$ 850.00 \$ 950.00 Exhumation I107005.156 Y \$ 1,500.00 \$ 1,600.00 Re-burial after exhumation I107005.156 Y \$ 500.00 \$ 600.00 Disposal of Ashes Brick Niche Single (plus cost of plaque and fixing) I107005.156 Y \$ 120.00 \$ 125.00 Brick Niche Double (plus cost of plaque and fixing) I107005.156 Y \$ 150.00 \$ 155.00 Brick Niche Wall Reservation I107005.156 Y \$ 85.00 \$ 88.00 Double Niche Wall Reservation I107005.156 Y \$ 10.00 \$ 115.00 Miscellaneous Charges Permission to erect headstone I107005.156 Y \$ 65.00 \$ 65.00 Permission to erect monument I107005.156 Y \$ 65.00 \$ 65.00	Land for Burial (additional burial fees)						
Pre-need (reserved in advance maximum period 10 years) 1107005.156 Y \$ 175.00 \$ 180.00 \$ 180.00 \$ 180.00 \$ 180.00 \$ 190.00 \$ 180.00 \$ 190.00 \$ 180.00 \$ 190.00 \$ 180.00 \$ 190.00	A Grant of Right of Burial issued for each lot						
Renewable (subject to any increased charges) 1107005.156 Y \$ 185.00 \$ 190.00	2.4m x 1.2m x 2.1m						
Re-opening	Pre-need (reserved in advance maximum period 10 years)	1107005.156	Υ		175.00		180.00
Interment	Renewable (subject to any increased charges)	1107005.156	Υ	\$	185.00	\$	190.00
Interment	Re-opening						
Exhumation 1107005.156 Y \$ 1,500.00 \$ 1,600.00 Re-burial after exhumation 1107005.156 Y \$ 500.00 \$ 60		1107005.156	Υ	\$	850.00	\$	950.00
Disposal of Ashes Series Niche Single (plus cost of plaque and fixing) 1107005.156 Y \$ 120.00 \$ 125.00	Exhumation	1107005.156	Υ		1,500.00		1,600.00
Brick Niche Single (plus cost of plaque and fixing) I107005.156 Y \$ 120.00 \$ 125.00 Brick Niche Double (plus cost of plaque and fixing) I107005.156 Y \$ 150.00 \$ 155.00 Single Niche Wall Reservation I107005.156 Y \$ 85.00 \$ 88.00 Double Niche Wall Reservation I107005.156 Y \$ 110.00 \$ 115.00 Miscellaneous Charges Permission to erect headstone I107005.156 Y \$ 65.00 \$ 65.00 Permission to erect monument I107005.156 Y \$ 65.00 \$ 65.00 Erect a name plate I107005.156 Y \$ 65.00 \$ 65.00 Copy of right of burial I107005.156 Y \$ 40.00 \$ 40.00 Grave Number plate I107005.156 Y \$ 220.00 \$ 220.00 Single Funeral Permit I107005.156 Y \$ 100.00 \$ 100.00 Monumental Masons Annual License I107005.156 Y \$ 200.00 \$ 200.00 Single Monumental Masons Permit I107005.156 Y \$ 80.00 \$ 80.	Re-burial after exhumation	1107005.156	Υ				
Brick Niche Single (plus cost of plaque and fixing) I107005.156 Y \$ 120.00 \$ 125.00 Brick Niche Double (plus cost of plaque and fixing) I107005.156 Y \$ 150.00 \$ 155.00 Single Niche Wall Reservation I107005.156 Y \$ 85.00 \$ 88.00 Double Niche Wall Reservation I107005.156 Y \$ 110.00 \$ 115.00 Miscellaneous Charges Permission to erect headstone I107005.156 Y \$ 65.00 \$ 65.00 Permission to erect monument I107005.156 Y \$ 65.00 \$ 65.00 Erect a name plate I107005.156 Y \$ 65.00 \$ 65.00 Copy of right of burial I107005.156 Y \$ 40.00 \$ 40.00 Grave Number plate I107005.156 Y \$ 220.00 \$ 220.00 Single Funeral Permit I107005.156 Y \$ 100.00 \$ 100.00 Monumental Masons Annual License I107005.156 Y \$ 200.00 \$ 200.00 Single Monumental Masons Permit I107005.156 Y \$ 80.00 \$ 80.	Disposal of Ashas						
Brick Niche Double (plus cost of plaque and fixing) I107005.156 Y \$ 150.00 \$ 155.00 Single Niche Wall Reservation I107005.156 Y \$ 85.00 \$ 88.00 Double Niche Wall Reservation I107005.156 Y \$ 110.00 \$ 115.00 Miscellaneous Charges Permission to erect headstone I107005.156 Y \$ 65.00 \$ 65.00 Permission to erect monument I107005.156 Y \$ 65.00 \$ 65.00 Erect a name plate I107005.156 Y \$ 65.00 \$ 65.00 Copy of right of burial I107005.156 Y \$ 40.00 \$ 40.00 Grave Number plate I107005.156 Y \$ 40.00 \$ 40.00 Licenses I107005.156 Y \$ 220.00 \$ 220.00 Single Funeral Permit I107005.156 Y \$ 100.00 \$ 100.00 Monumental Masons Annual License I107005.156 Y \$ 200.00 \$ 200.00 Single Monumental Masons Permit I107005.156 Y \$ 80.00 \$ 80.00	-	1107005 156	V	¢	120.00	¢	125.00
Single Niche Wall Reservation							
Miscellaneous Charges V \$ 110.00 \$ 115.00 Permission to erect headstone I107005.156 Y \$ 65.00 \$ 65.00 Permission to erect monument I107005.156 Y \$ 65.00 \$ 65.00 Erect a name plate I107005.156 Y \$ 65.00 \$ 65.00 Copy of right of burial I107005.156 Y \$ 40.00 \$ 40.00 Grave Number plate I107005.156 Y \$ 40.00 \$ 40.00 Licenses Funeral Directors Annual License I107005.156 Y \$ 220.00 \$ 220.00 Single Funeral Permit I107005.156 Y \$ 100.00 \$ 100.00 Monumental Masons Annual License I107005.156 Y \$ 200.00 \$ 200.00 Single Monumental Masons Permit I107005.156 Y \$ 80.00 \$ 80.00							
Miscellaneous Charges Permission to erect headstone I107005.156 Y \$ 65.00 \$ 65.00 Permission to erect monument I107005.156 Y \$ 65.00 \$ 65.00 Erect a name plate I107005.156 Y \$ 65.00 \$ 65.00 Copy of right of burial I107005.156 Y \$ 40.00 \$ 40.00 Grave Number plate I107005.156 Y \$ 40.00 \$ 40.00 Licenses Funeral Directors Annual License I107005.156 Y \$ 220.00 \$ 220.00 Single Funeral Permit I107005.156 Y \$ 100.00 \$ 100.00 Monumental Masons Annual License I107005.156 Y \$ 200.00 \$ 200.00 Single Monumental Masons Permit I107005.156 Y \$ 80.00 \$ 80.00	-						
Permission to erect headstone I107005.156 Y \$ 65.00 \$ 65.00 Permission to erect monument I107005.156 Y \$ 65.00 \$ 65.00 Erect a name plate I107005.156 Y \$ 65.00 \$ 65.00 Copy of right of burial I107005.156 Y \$ 40.00 \$ 40.00 Grave Number plate I107005.156 Y \$ 40.00 \$ 40.00 Licenses Funeral Directors Annual License I107005.156 Y \$ 220.00 \$ 220.00 Single Funeral Permit I107005.156 Y \$ 100.00 \$ 100.00 Monumental Masons Annual License I107005.156 Y \$ 200.00 \$ 200.00 Single Monumental Masons Permit I107005.156 Y \$ 80.00 \$ 80.00	2000.00.00.00.00.00.00.00.00.00.00.00.00	.107000.100	·	Ψ	110.00	Ŧ	120.00
Permission to erect headstone I107005.156 Y \$ 65.00 \$ 65.00 Permission to erect monument I107005.156 Y \$ 65.00 \$ 65.00 Erect a name plate I107005.156 Y \$ 65.00 \$ 65.00 Copy of right of burial I107005.156 Y \$ 40.00 \$ 40.00 Grave Number plate I107005.156 Y \$ 40.00 \$ 40.00 Licenses Funeral Directors Annual License I107005.156 Y \$ 220.00 \$ 220.00 Single Funeral Permit I107005.156 Y \$ 100.00 \$ 100.00 Monumental Masons Annual License I107005.156 Y \$ 200.00 \$ 200.00 Single Monumental Masons Permit I107005.156 Y \$ 80.00 \$ 80.00	Miscellaneous Charges						
Permission to erect monument I107005.156 Y \$ 65.00 \$ 65.00 Erect a name plate I107005.156 Y \$ 65.00 \$ 65.00 Copy of right of burial I107005.156 Y \$ 40.00 \$ 40.00 Grave Number plate I107005.156 Y \$ 40.00 \$ 40.00 Licenses Funeral Directors Annual License I107005.156 Y \$ 220.00 \$ 220.00 Single Funeral Permit I107005.156 Y \$ 100.00 \$ 100.00 Monumental Masons Annual License I107005.156 Y \$ 80.00 \$ 80.00 Single Monumental Masons Permit I107005.156 Y \$ 80.00 \$ 80.00	Permission to erect headstone	1107005.156	Υ	\$	65.00	\$	65.00
Erect a name plate I107005.156 Y \$ 65.00 \$ 65.00 Copy of right of burial I107005.156 Y \$ 40.00 \$ 40.00 Grave Number plate I107005.156 Y \$ 40.00 \$ 40.00 Licenses Funeral Directors Annual License I107005.156 Y \$ 220.00 \$ 220.00 Single Funeral Permit I107005.156 Y \$ 100.00 \$ 100.00 Monumental Masons Annual License I107005.156 Y \$ 200.00 \$ 200.00 Single Monumental Masons Permit I107005.156 Y \$ 80.00 \$ 80.00	Permission to erect monument	1107005.156	Υ		65.00	\$	65.00
Licenses Increase of the plane Increase	Erect a name plate	1107005.156	Υ	\$	65.00	\$	65.00
Licenses Funeral Directors Annual License I107005.156 Y \$ 220.00 \$ 220.00 Single Funeral Permit I107005.156 Y \$ 100.00 \$ 100.00 Monumental Masons Annual License I107005.156 Y \$ 200.00 \$ 200.00 Single Monumental Masons Permit I107005.156 Y \$ 80.00 \$ 80.00	Copy of right of burial	1107005.156	Υ	\$	40.00	\$	40.00
Funeral Directors Annual License I107005.156 Y \$ 220.00 \$ 220.00 Single Funeral Permit I107005.156 Y \$ 100.00 \$ 100.00 Monumental Masons Annual License I107005.156 Y \$ 200.00 \$ 200.00 Single Monumental Masons Permit I107005.156 Y \$ 80.00 \$ 80.00	Grave Number plate	1107005.156	Υ	\$	40.00	\$	40.00
Funeral Directors Annual License I107005.156 Y \$ 220.00 \$ 220.00 Single Funeral Permit I107005.156 Y \$ 100.00 \$ 100.00 Monumental Masons Annual License I107005.156 Y \$ 200.00 \$ 200.00 Single Monumental Masons Permit I107005.156 Y \$ 80.00 \$ 80.00	licenses						
Single Funeral Permit I107005.156 Y \$ 100.00 \$ 100.00 Monumental Masons Annual License I107005.156 Y \$ 200.00 \$ 200.00 Single Monumental Masons Permit I107005.156 Y \$ 80.00 \$ 80.00		1107005.156	Υ	Ś	220.00	\$	220.00
Monumental Masons Annual License I107005.156 Y \$ 200.00 \$ 200.00 Single Monumental Masons Permit I107005.156 Y \$ 80.00 \$ 80.00							
Single Monumental Masons Permit I107005.156 Y \$ 80.00 \$ 80.00	-						
Community Bus Hiro							
Community Due Hiro							
	Community Bus Hire	14.0004.5			450.00		450.00
Deposit 1100015 N \$ 150.00 \$ 150.00							
Rate per kilometre I107010.156 Y \$ 0.70 \$ 0.70 Hirer to refill fuel tank upon return	·	110/010.156	Υ	Ş	0.70	\$	0.70

RECREATION AND CULTURE

Public Halls & Civic Centres						
Town Hall						
Commercial Functions < 3 hours	1111005.153	Υ	\$	150.00	\$	155.00
Non Commercial Functions < 3 hours	1111005.153	Υ	\$	100.00	\$	105.00
Commercial Functions > 3 hours	1111005.153	Υ	\$	250.00	\$	260.00
Non Commercial Functions > 3 hours	1111005.153	Υ	\$	200.00	\$	210.00
Non Profit & Charitable Organisations	1111005.153	Υ	50%	Commercial	50%	Commercial
Education Department	1111005.153	Υ	\$	-	\$	-
Rehearsal	l111005.153	Υ	\$	30.00	\$	30.00
Bond	1100010	N	\$	300.00	\$	300.00





Schedule of Fees and Charges 2019/20

Description	GL Code	GST	20)18/2019	2	019/2020
Lesser Hall	111100F 1F2	V	Ļ	00.00	۲	05.00
Commercial Functions < 3 hours Non Commercial Functions < 3 hours	I111005.153 I111005.153	Y Y	\$ \$	90.00 60.00	\$	95.00 65.00
Commercial Functions > 3 hours	1111005.153	Ϋ́	\$ \$	150.00	\$ \$	160.00
Non Commercial Functions > 3 hours	1111005.153	Y	۶ \$	100.00	\$	105.00
Non Profit & Charitable Organisations	1111005.153	Y	•	6 Commercial		% Commercial
Bond	111003.133	N	\$	300.00	\$	300.00
Bond	1100010	14	Y	300.00	Y	300.00
Town Hall Kitchen						
Kitchen Use Only	1111005.153	Υ	\$	60.00	\$	60.00
Non Profit & Charitable Organisations	1111005.153	Υ	50%	6 Commercial	50	% Commercial
Rotary Club Rooms (Charge per Meeting)	1111005.153	Υ	\$	40.00	\$	40.00
Hire of Trestles (per Trestle)	1111005.153	Υ	\$	10.00	\$	10.00
Hire of Chairs (per Chair)	1111005.153	Υ	\$	0.60	\$	0.60
Bond on Trestles/Chairs (per Hire)	1100010	N	\$	100.00	\$	100.00
Customerina Banka						
Swimming Pools Single Entrance Fees						
Adult	1112010.157	Υ	\$	4.00	\$	4.00
Children (5-7 years) / Pensioner / Concession	1112010.157	Y	\$	4.00	\$	4.00
Spectators - Adult	1112010.157	Υ	\$	1.00	\$	1.00
Children Participating in activities run by Education Department	1112010.157	Y	\$	2.50	\$	2.50
Family	1112010.157	Y	\$	14.00	\$	14.00
Seasonal Fees	1112010 157	V	Ļ	250.00	۲,	250.00
Family Individual - Adults and Children	1112010.157	Y	\$	350.00	\$	350.00
Pensioners	l112010.157 l112010.157	Y Y	\$ \$	150.00 95.00	\$	150.00 95.00
rensioners	1112010.157	ĭ	Þ	95.00	\$	95.00
Half Season Fees - Start of Season to 31/12/2018						
Family	1112010.157	Υ	\$	230.00	\$	230.00
Individual - Adults and Children	1112010.157	Υ	\$	100.00	\$	100.00
Pensioners	I112010.157	Υ	\$	67.00	\$	67.00
V. 150						
Half Season Fees - 01/01/2019 to End of Season	1112010 157	V	,	230.00	۲	220.00
Family Individual - Adults and Children	1112010.157	Y Y	\$	100.00	\$	230.00
Pensioners	I112010.157 I112010.157	Ϋ́	\$ \$	67.00	\$ \$	100.00 67.00
rensioners	1112010.137	1	Ş	67.00	Ş	67.00
Other Recreation & Sport						
Ground & Recreation Centre Usage Fees for Club						
Wagin Cricket Club	1113005.153	Υ	\$	1,137.00	\$	1,152.00
Wagin Football Club	1113005.153	Υ	\$	2,548.00	\$	2,581.00
Wagin Hockey Club	1113005.153	Υ	\$	1,137.00	\$	1,152.00
Wagin Swimming Club	1113005.153	Υ	\$	1,529.00	\$	1,549.00
Wagin Trotting Club	I113005.153	Υ	\$	2,140.00	\$	2,168.00
Other						
Luncheon Booth (Casual Hire Fees)	1113005.153	Υ	\$	60.00	\$	60.00
Lease with Wesfarmers Pty Ltd	1113005.153	Υ	\$	22.00	\$	22.00
Circus (per day including utilities and ablutions)	1113005.153	Υ	\$	330.00	\$	330.00
. ,			•			

1916



Schedule	e of	Fees	and	Charge	es 2019/	'20
----------	------	------	-----	--------	----------	------------

Scriedule of Fees and Charges 2013/20	01.0.1		2212/2212	2012/2022
Description	GL Code	GST	2018/2019	2019/2020
Wagin Recreation Centre (Casual Hire)				
Public Lounge / Members Lounge Area				
Commercial Functions < 3 hours	1113020.153	Υ	\$ 150.0	0 \$ 155.00
Non Commercial Functions < 3 hours	1113020.153	Υ	\$ 100.0	
Commercial Functions > 3 hours	1113020.153	Υ	\$ 250.0	
Non Commercial Functions > 3 hours	1113020.153	Υ	\$ 200.0	
Non Profit & Charitable Organisations	I113020.153	Υ	50% Commercia	50% Commercial
Bond	1100020	N	\$ 300.0	0 \$ 300.00
Kitchen Hire (Only)	I113020.153	Υ	\$ 70.0	0 \$ 70.00
Non Profit & Charitable Organisations	I113020.153	Υ	50% Commercia	50% Commercial
Receation Centre Fees				
Entrance Fees				
Adult Entry	1113020.153	Υ	\$ 3.0	0 \$ 3.00
Junior Entry	1113020.153	Υ	\$ 2.0	
Concessions Entry	1113020.153	Υ	\$ 2.0	0 \$ 2.00
Training Fees				
Adult	I113020.153	Υ	\$ 2.0	0 \$ 2.00
Junior	I113020.153	Υ	\$ 1.0	0 \$ 1.00
Concession	1113020.153	Υ	\$ 1.0	0 \$ 1.00
Lease of Reserves to Sporting Clubs				
Great Southern Go Kart Club (Location 15269)	1113035.156	Υ	\$ 11.0	0 \$ 11.00
Wagin Golf Club (Reserve # 30444)	1113035.156	Υ	\$ 11.0	0 \$ 11.00
Wagin Gun Club (Reserve # 30734)	1113035.156	Υ	\$ 11.0	0 \$ 11.00
Wagin Riding Club	I113035.156	Υ	\$ 11.0	0 \$ 11.00
Wagin Tennis Club (Reserve # 11339 & Lot 921)	1113035.156	Υ	\$ 11.0	0 \$ 11.00
Eric Farrow Pavilion				
Whole Complex				
Commercial	I113055.153	Υ	\$ 330.0	0 \$ 340.00
Non Commercial	1113055.153	Υ	\$ 260.0	0 \$ 270.00
Non Profit & Charitable Organisations	1113055.153	Υ	50% Commercia	50% Commercial
Bond	1100020	N	\$ 300.0	0 \$ 300.00
Large Function Area (including Bar)				
Commercial Functions < 3 hours	1113055.153	Υ	\$ 170.0	· ·
Non Commercial Functions < 3 hours	1113055.153	Υ	\$ 130.0	•
Commercial Functions > 3 hours	1113055.153	Υ	\$ 280.0	
Non Commercial Functions > 3 hours	1113055.153	Υ	\$ 240.0	0 \$ 250.00
Non Profit & Charitable Organisations	I113055.153	Υ	50% Commercia	
Bond	1100020	N	\$ 300.0	0 \$ 300.00
Small Function Area (including Bar)				
Commercial Functions < 3 hours	I113055.153	Υ	\$ 140.0	
Non Commercial Functions < 3 hours	I113055.153	Υ	\$ 90.0	
Commercial Functions > 3 hours	1113055.153	Υ	\$ 210.0	
Non Commercial Functions > 3 hours	1113055.153	Y	\$ 170.0	•
Non Profit & Charitable Organisations	1113055.153	Y	50% Commercia	
Bond	1100020	N	\$ 300.0	0 \$ 300.00

19/1



Description	GL Code	GST	20	18/2019	20	019/2020
Other Setup and cleaning costs (per hour)	As per hire cod	Υ	\$	40.00	\$	40.00
Community Gym						
One Month Membership (only valid as a once off)	1113065.153	Υ	\$	25.00	\$	25.00
Six Month Membership	1113065.153	Υ	\$	100.00	\$	100.00
Annual Membership	1113065.153	Υ	\$	160.00	\$	160.00
Pensioner/Senior/Student Six Month Membership	1113065.153	Υ	\$	65.00	\$	65.00
Pensioner/Senior/Student Annual Month Membership	1113065.153	Υ	\$	110.00	\$	110.00
Key Bond (Refundable)	1100035	N	\$	30.00	\$	30.00
Replacement Key	I113065.121	Υ	\$	50.00	\$	50.00

TRANSPORT

ECONOMIC SERVICES

Tourism & Area Promotion				
Caravans (2 Persons)				_
Permanent after 3 months continuous stay (per week)	1132005.153	Υ	\$ 100.00	\$ 100.00
per Week	1132005.153	Υ	\$ 110.00	\$ 110.00
per Night	1132005.153	Υ	\$ 22.00	\$ 22.00
Additional Person per Night	1132005.153	Υ	\$ 3.00	\$ 3.00
Tent Sites (2 Persons)				
per Week	1132005.153	Υ	\$ 84.00	\$ 84.00
per Night	1132005.153	Υ	\$ 16.00	\$ 16.00
Additional Person per Night	1132005.153	Υ	\$ 3.00	\$ 3.00
Caravan Park RV Area				
per Week - no power or water	1132005.153	Υ	\$ 80.00	\$ 80.00
per Night - no power or water	1132005.153	Υ	\$ 15.00	\$ 15.00
Ablutions use only	1132005.153	Υ	\$ 3.00	\$ 3.00
RV Area				
Per Van per Night - no power or water	1132015.153	Υ	\$ 6.00	\$ 6.00
Per Van per Night - power and water	1132015.153	Υ	\$ 12.00	\$ 14.00

Building Control

Building Fees

Shire

Class 1 (House), Class 10 (Shed, Patio, Pool)	1133005.151			
Certified Application - 0.19% Cost of Construction Fee - Minimum Fee	Υ	Ş	97.70	\$ 97.70
Uncertified Application - 0.32% Cost of Construction Fee - Minimum Fee	Υ	Ş	97.70	\$ 97.70

1995



Schedule	of	Fees	and	Charges	2019	/20

Description	GL Code	GST	20	18/2019	20	019/2020
Class 2 0 (Commorcial)						
Class 2 - 9 (Commercial) Certified Application - 0.09% Cost of Construction Fee - Minimum Fee		Υ	\$	97.70	\$	97.70
Uncertified Application - 0.32% Cost of Construction Fee - Minimum Fee	a	Ϋ́	\$	97.70	\$	97.70
oncertified Application 0.3270 cost of construction rec	_		Y	37.70	7	37.70
Occupancy Permit for Completed Building (Commercial) - Minimum Fee	!	Υ	\$	97.70	\$	97.70
Demolition Permit - Minimum Fee		Υ	\$	97.70	\$	97.70
Application to Extend a Building Permit/Demolition Permit - Minimum F	ee	Υ	\$	97.70	\$	97.70
Building Approval Applications for Unauthorised Work - 0.38% of Work		Υ	\$	97.70	\$	97.70
Value - Minimum Fee		ı	Ą	37.70	۲	37.70
					_	
Septic Tank Application		N	\$	236.00	\$	236.00
Local Government Report on a Septic System		N	\$	56.00	\$	56.00
Building Services Levy (BSL)						
Over \$45,000 Cost of Construction - 0.137% of Work Value						
Under \$45,000 Cost of Construction - Minimum Fee		N	\$	61.65	\$	61.65
Demolition Permit - 0.137% of Work Value - Minimum Fee		N	\$	61.65	\$	61.65
Occupancy Permit or Building Approval Certificate - Minimum Fee		N	\$	61.65	\$	61.65
Occupancy Permit or Building Approval Certificate for Unauthorised						
Work - Minimum Fee		N	\$	61.65	\$	61.65
Construction Training Fund (CTF formally BCITF)						
Over \$20,000 Cost of Construction - 0.2% Cost of Construction						
Under \$20,000 Cost of Construction - no fee						
All Building Foos in accordance with Building Regulations 2012						
All Building Fees in accordance with Building Regulations 2012						
Swimming Pool Inspection Fees						
Private Swimming Pool Inspection Fee	1133010.156	Υ	\$	60.00	\$	60.00
Other Economic Services						
Standpipe Fees						
Charge per kilolitre: Commercial Use - Ballagin Street (Sportsground)	1134005.156	N	Ś	2.60	\$	9.00
		N	•			
Charge per kilolitre: Community Use - All other Shire Standpipes	1134005.156	IN	\$	2.60	\$	2.60
Vernon Street Desalination Tanks - Charge per kilolitre	1134005.156	N	\$	0.50	\$	0.50
Administration fee per invoice	1134005.156	Y	\$	5.50		5.50
Administration reciper invoice	.13-003.130	•	ų	3.30	7	3.50
OTHER PROPERTY AND SERVICES						

OTHER PROPERTY AND SERVICES

Private Works				
Plant Hire Fees				
Grader	1141005.156	Υ	\$ 190.00	\$ 190.00
Loader / Backhoe	1141005.156	Υ	\$ 160.00	\$ 160.00
Front End Loader	1141005.156	Υ	\$ 190.00	\$ 190.00
Vibrating Roller	1141005.156	Υ	\$ 132.00	\$ 132.00
Multi Wheel Roller	1141005.156	Υ	\$ 135.00	\$ 135.00
Truck (Large)	1141005.156	Υ	\$ 150.00	\$ 150.00
Truck (Small)	1141005.156	Υ	\$ 120.00	\$ 120.00
Tractor	1141005.156	Υ	\$ 135.00	\$ 135.00

104

195

23 July 2019



Description	GL Code	GST	2018/2019		2019/2020		
Tractor Mower	1141005.156	Υ	\$	120.00	\$	120.00	
Bobcat	1141005.156	Υ	\$	130.00	\$	130.00	
Ride on Mower	1141005.156	Υ	\$	120.00	\$	120.00	
Sundry Minor Plant	1141005.156	Υ	\$	120.00	\$	120.00	
Labour Only	1141005.156	Υ	\$	55.00	\$	55.00	
Works Manager Labour	1141005.156	Υ	\$	85.00	\$	85.00	
All Plant hired to be operated by Council Staff (excludes Community Bu	ıs)						
Minor Plant - not to be hired out unless approved by CEO							
Materials							
Sand/Gravel per m3	1141005.156	Υ	\$	35.00	\$	35.00	
Blue Metal Dust per m3	1141005.156	Υ	Cost + 15%		Co	st + 15%	
Blue Metal per m3	1141005.156	Υ	Cost + 15%		Cost + 15% Cost + 1		st + 15%



13.3 WALGA AGM & LOCAL GOVERNMENT CONVENTION 7 – 9 AUGUST 2019

PROPONENT:	Chief Executive Officer
OWNER:	Shire of Wagin
LOCATION/ADDRESS:	
AUTHOR OF REPORT:	Chief Executive Officer
SENIOR OFFICER:	Chief Executive Officer
DATE OF REPORT:	6 th June 2019
PREVIOUS REPORT(S):	Nil
DISCLOSURE OF INTEREST:	Nil
FILE REFERENCE:	
ATTACHMENTS:	Nil

BRIEF SUMMARY:

Delegates are required to attend the WALGA AGM and Local Government Convention in Perth from the 7th – 9th August 2019

BACKGROUND/COMMENT

WALGA will be holding their AGM and Local Government Convention at the Perth Convention Centre in August 2019. Council usually send 3 Councillors and the CEO to this event.

The Shire President and Deputy Shire President have indicated that they will be going. Is anyone interested in attending?

Voting delegates need to also be nominated by the 5th July 2019

A copy of the program and registration details were circulated to all Councillors

CONSULTATION/COMMUNICATION

Shire President

STATUTORY/LEGAL IMPLICATIONS:

Nil

POLICY IMPLICATIONS:

Nil

FINANCIAL IMPLICATIONS:

Conference expenses budgeted in 19/20 budget

STRATEGIC IMPLICATIONS:

Nil



VOTING REQUIREMENTS:

Simple

4042 OFFICERS RECOMMENDATION & COUNCIL DECISION

Moved: Cr. G K B West Seconded: Cr. L A Lucas

That the Shire President, Deputy Shire President, Cr Kilpatrick & the CEO attend the 2019 WALGA AGM and Local Government Convention in August 2019

Carried 6/0



107

13.4 LOT 8 16 TRAVERSE STREET, WAGIN

PROPONENT:	Shire of Wagin
OWNER:	Peter James Sutherland
LOCATION/ADDRESS:	Lot 8, 16 Traverse Street Wagin
AUTHOR OF REPORT:	Building Surveyor
SENIOR OFFICER:	Chief Executive Officer
DATE OF REPORT:	13/06/2019
PREVIOUS REPORT(S):	Nil
DISCLOSURE OF INTEREST:	Nil
FILE REFERENCE:	A119
ATTACHMENTS:	Residential Building Report, Analysts Report, Proforma Copy of Building Order

BRIEF SUMMARY:

The current condition of the house situated at Lot 8,16 Traverse Street Wagin is presented in the attached Residential Building Report for Councils consideration prior to considering whether or not to issue a show cause letter to the owner requesting the owner show cause as to why a demolition order should not be issued to him to take down and remove the house. Since the report was tabled, two separate parties have shown interest in purchasing the property.

BACKGROUND/COMMENT:

Lot 8,16 Traverse street Wagin is 2019m² in area, zoned R30 with 3 road frontages, unfenced on 3 boundaries and has one brick and fibre cement clad metal roofed house situated upon it.

Complaints have been forwarded to Council alleging the house situated at Lot 8, 16 Traverse Street Wagin is abandoned, the yard is overgrown and constitutes a fire hazard, attracts pests such as Bees and Feral Cats and is also attracting undesirable attention from persons entering the property for scavenging purposes.

Council Officers recently arranged for contractors to remove the long dry grass surrounding the property.

On 6 October 2017 the owner of the house was advised in writing that several complaints had been received by Council alleging that his residence was not being maintained in a satisfactory manner. The correspondence indicated that the property had been inspected which determined the complaints to be justified. The correspondence also requested that the poor state of cleanliness and maintenance required action and attention within the next 12 months to avoid formal notices being issued to repair or remove the house.

At the end of the 12 months the house was noted to have had none of the required works or cleaning attended to.

On 23 November 2018 further correspondence was forwarded to the owner advising that it had been noted that no works had been undertaken and that the house had appeared to be in a worse state of repair.

The owner was also advised in this correspondence that it was Council Officer's intention to obtain a warrant to enter the property to determine whether or not the house was unfit for

108

1911

23 July 2019

human habitation which may result in a show cause letter being issued to the owner enquiring as to why the house should not be demolished.

A warrant to enter the house was obtained on 13 December 2018.

The house was entered under warrant on 18 December 2018 at 9.am.

The house was inspected, and the findings of this inspection are provided in detail in the attached Residential Building Report.

The house is in very poor condition and is unfit for human habitation. It is also considered to be in such a poor state of repair that it would be uneconomical to repair the house and hence, my recommendation is that a show cause letter requiring the owner to show cause as to why a demolition order should not be issued to him with a draft order to take down and demolish the house as an attachment be issued to the owner allowing (14) fourteen days for the owner to respond to such correspondence.

CONSULTATION/COMMUNICATION:

Nil

STATUTORY/LEGAL IMPLICATIONS:

Building Act 2011

- 111. Notice of proposed building order other than building order (emergency)
- (1) Before making a building order a permit authority must (a) give each person to whom the order is proposed to be directed written notice of the terms of the proposed order and the reasons for it; and (b) advise each person to whom the order is proposed to be directed that the person has 14 days from the day on which the notice is received in which to make submissions in relation to the proposed order; and (c) consider each submission received within that period.
- (2) Subsection (1) does not apply if there is an imminent and high risk to people, property or the environment arising from building or demolition work or from the dangerous state of a building or incidental structure.
- 115. Compliance with building order

A person who is served with a copy of a building order must not without reasonable excuse fail to comply with the order.

Penalty: (a) for a first offence, a fine of \$50 000;

- (b) for a second offence, a fine of \$75 000;
- (c) for a third or subsequent offence, a fine of \$100 000 and imprisonment for 12 months.

POLICY IMPLICATIONS:

Nil

FINANCIAL IMPLICATIONS:

In the event that Council having followed all required procedures as indicated in Section 111 of the Building Act 2011, issues a Building Order that is subsequently not complied with, Legal Costs will be incurred with making a complaint to the Magistrates Court.

The person to whom the Building Order was issued may choose to appeal to the State Administrative Tribunal against the provisions of the order. Legal costs will be incurred with this process also.

At the end of the administrative process where the building still has not been taken down and removed, Council may be able to undertake the required demolition works and place a caveat on the property to recover its expenses.

The demolition costs for single houses vary from approximately \$20,000 to \$30,000

STRATEGIC IMPLICATIONS:

Councils Strategic Plan, Part 4.0 Town and Natural Environment specifically Part 4.1 states:

Continued monitoring and response to environmental issues facing the Shire with an anticipated outcome being appropriate response to environmental issues arising.

In this case issues arising in the built environment have been monitored with an appropriate response being recommended.

VOTING REQUIREMENTS:

Simple Majority

OFFICERS RECOMMENDATION

That Council:

- **1**. Give Mr Peter James Sutherland, owner of Lot 8 16 Traverse Street Wagin, written notice of the terms of the proposed demolition order and the reasons for it and advise Mr Sutherland that he has 14 days from the day on which the notice is received in which to make submissions in relation to the proposed order and consider each submission received in that period.
- 2. If no submissions are received within the said 14 days, Council authorises staff to issue the demolition order to Mr Peter James Sutherland to take down and remove the brick and fibre cement walled, metal roofed house on Lot 8 ,16 Traverse Street, Wagin.
- **3**. That if another party has indicated an interest in the building Council staff hold off on Legal proceedings until alternative negotiations have been pursued.

4043 COUNCIL DECISION

Moved: Cr. G R Ball Seconded: Cr. B L Kilpatrick

That Council:

- 1. Give Mr Peter James Sutherland, owner of Lot 8 16 Traverse Street Wagin, written notice of the terms of the proposed demolition order and the reasons for it and advise Mr Sutherland that he has 30 days from the day on which the notice is received in which to make submissions in relation to the proposed order and consider each submission received in that period.
- 2. If no submissions are received within the said 30 days, and if after a further 60 days no formal offer to purchase the property has been received by Mr Sutherland, Council authorises staff to issue the demolition order to Mr Peter James Sutherland to take down and remove the brick and fibre cement walled, metal roofed house on Lot 8 ,16 Traverse Street, Wagin.

Carried

Note: reason for difference Council wished to give the owner more time to reply to Council and a defined time frame to sell the property.

Residential Building Report – AS 4349.0 2007

Report Number: 1/2019

Inspection Address: Lot 8, 16 Traverse Street, Wagin, WA 6315

Owners Name: Peter Sutherland

Owners Address: PO Box 111, Dumbleyung WA, 6350

Inspection Date: 18 December 2018

Time of Inspection: 9.am

Prevailing Weather Conditions: Overcast with no wind.

Inspectors Name & Registration Number: Gordon Tester, Registration No 310



Index / Table of Contents

1.0 – Definitions	3
1.1 Brief Description of Structure Inspected	. 4
2.0 Exterior of Duilding Deaf and Walls	4
2.0 – Exterior of Building – Roof and Walls	
2.1 – Walls (Masonry)	
2.2 Cladding External Sheeting	6
3.0 – The Site / Yard	7
4.0 - Cracking to Building Elements	7
5.0 - Roof Space	8
5.1 – Internal Hallway	9
5.2 Main Bathroom/Toilet	
	10
5.3 – Kitchen	. 11
5.4 Laundry	12
5.5 Rear Sleepout	. 13
5.6 Lounge Room	. 13
5.7 Bedroom 1	14
5.8 Bedroom 2	14
6.0 Health and Safety Hazards	15
6.1 Pests	15
7.0 Vandalism	. 15
8.0 Conclusion	. 15



1.0 - DEFINITIONS

For the purpose of this inspection, the following definitions apply

Good

The item or area inspected appears to be in sound condition without any significant visual defects.

The area may still have some minor deterioration, damage, wear or require some adjustment.

Minor Defect

A defect other than a major defect

Major Defect

A defect of sufficient magnitude where rectification has to be carried out to avoid unsafe conditions, loss of utility or further deterioration of the property.

Safety Hazard

Any item or building element that has the potential to cause harm or injury to a person or persons.

Immediate

The item/material/area has deteriorated to an unserviceable condition, is in a badly neglected state of repair and as such should be repaired replaced as soon as humanly possible.

Medium

The item/material/area inspected needs some minor adjusting minor/repairs and is considered to be a minor maintenance issue.

<u>High</u>

The item/material/area inspected has deteriorated and needs to be repaired/replaced in the near future.

Accessible Area

An area of the site where sufficient, safe and reasonable access is available to allow inspection within the scope of the inspection.

Inspection

Close and careful scrutiny of a building carried out without dismantling, to arrive at a reliable conclusion as tom the condition of the building.

Roof Space

Space between the roof covering and the ceiling immediately below the roof covering.

Subfloor Space

Space between the underside of a suspended floor and the ground.

Defect Definitions

The definitions of the terms in the table below apply to the TYPES OF DEFECTS associated with individual items / parts or Inspection areas (fields) of an item:

marriadar remis / pares or mispection areas (neras) or an reem			
Damage	The fabric of the element has ruptured or is		
	otherwise broken.		
Distortion, Warping, Twisting	An element or elements has been distorted or		
	moved from the intended locations.		
Water penetration Damp Related	Moisture is present in unintended or		
	unexpected locations.		
Material Deterioration (Rusting, Rotting,	An element or component is subject to		
Corrosion, Decay)	deterioration of material or materials.		
Operational	An element or compound does not operate as		
	intended		
Installation (including omissions)	The element or component is improper or		
	ineffective, inappropriate use, or missing		
	components.		



3

Dated

1.1 Brief Description of Structure Inspected

Single storey, timber frame and double brick dwelling house.

Floors – timber stumped, and timber framed with timber floor boards.

Walls – Double Brick and timber frame with fibre cement sheet cladding.

Approximate age of building (Based on Building Surveyors knowledge and experience only) in excess of 50 years.

EXTERIOR OF THE BUILDING

2.0 <u>ROOF</u>

Item	Condition	Type of Defect	Significance of Defect
Fixings	Major Defect	Material Deterioration	Potential to lose roof
			cladding in storm event
Sheeting	Water Penetration	Material Deterioration	Potential for electrical
			safety hazard and
			ceiling damage.
Ridge Capping's	Minor defect	Material Deterioration	Repainting required
Flashings	Major defect	Missing or dislodged	Structural components
		components	no longer protected
			from water
			penetration.
Gutters	Major Defect	Material Deterioration	Gutters corroded and
			not fitted with
			adequate number of
			downpipes. Needs total
			replacement and
			stormwater to be piped
			away from the
			building.
Fascia's /Barges	Major Defect	Material Deterioration	Timber barge boards
			are warped rotten and
			in need of replacement
Paint	Major Defect	Material Deterioration	All paint in poor
			condition no longer
			protecting surface it
			was applied to.



2.1 External Walls

Item	Condition	Type of Defect	Significance of Defect
Damp Course	Good		
Brick Fretting	Not Evident		
Mortar Erosion	Evident	Minor Defect	Of minor significance
Weep Holes	Not evident	Major Defect	If below ground level will provide ease of access to building by termites and have the potential to create damp conditions in brick walls.
Walls Generally	Safety Hazard	Major Defect	Walls cracked to the extent that they are highly likely to collapse in a seismic event. Front verandah low brick wall and pillar considered to be structurally unsound.
Paint	Minor defect	Material Deterioration	Repainting required





2.2 Cladding (External Sheeting and associated external building elements)

Item	Condition	Type of Defect	Significance of Defect
Cladding /Wall	Damaged	Hole from pipe and	Safety hazard from
Sheeting		corner edges broken	asbestos fibres.
Flashings to Walls	Missing at Corner	Major Defect	Allows water
			penetration to contact
			timber frame wall.
Moldings / Cover Strips	Minor Defect	Installation	None fitted to junction
			of timber framed wall
			and timber floor to
			reduce the risk of
			water ingress and the
			need for sealants.
Fly Screens	Minor Defect	Installation	None fitted to window
			openings
Downpipes	Minor Defect	Discharging too close	Contributes to rotting
		to building	of timber structural
			members supporting
			enclosed rear verandah
Rear Door / Wall Frame	Minor Defect	Installation	Frame appears to be
			poorly installed with no
			wall moldings,
			unpainted cladding and
			has resulted in sagging
			of roof above rear
			door. Floor supports
			may be subsiding also.
Windows Generally	Major Defect	Damaged and missing	Rear sleepout is not
			weatherproof.
			Woodwork around
			windows require s
			repair or replacement.
Doors Generally	Good		
Paint	Material Deterioration	Paint is missing or	Painting required to
		deteriorated	protect and preserve
			structural components
			at the rear of the
			cladded area.

PHO

3.0 THE SITE / YARD

Item	Condition	Type of Defect	Significance of Defect
Fencing	Boundary fence of 16/18 Traverse Street is metal sheeting approximately 900mm in height. No fences exist on all other boundaries.	Fences missing.	Unable to secure site
Hazards	Safety Hazard	Long dry grass, waste building material, uneven rear pathway and overgrown rear access ramp. Front concrete stairs no longer serviceable.	The defects on this site promote the harbourage of vermin and insect pests as well as presenting trip hazards and fire hazards.

4.0 CRACKING TO BUILDING ELEMENTS

Areas of Cracking	Location	Description of Cracking Effect at Time of Inspection	Significance of Defect
Brick Walls	Generally, throughout.	Structural Defect	Building unlikely to maintain structural integrity in a seismic event and brick wall and brick pillar at side of concrete verandah may collapse if minor force is applied to these building elements. Building no longer weatherproof.
Front Concrete Steps	Major Defect	Structural defect	Requires replacement as concrete is completely split in half.

PHO

INTERIOR OF BUILDING

5.0 Roof Space

Item	Condition	Type of Defect	Significance of Defect
Timber Roof Members	Good		
Insulation	None Fitted		
Sarking	None Fitted		
Tie Downs	Unable to examine due		
	to inability to fully		
	enter roof space.		
Tops of Ceilings	Good		
Roof Battens	Good		



5.1 Internal Hallway

Item	Condition	Type of Defect	Significance of defect
Doors	Good		
Walls	Minor Defect	Damaged Cracked Walls	Detrimental to structural integrity of walls
Electrical Switch	Major Defect	Safety Hazard	Electrical switch dislodged from wall allowing access to power supply wires attached to light switch
Ceilings	Major Defect	Mould affected and sagging.	Mould is detrimental to health of building occupants and sagging ceiling presents possibility of collapse in a high rainfall event due to leaking roof.
Floors	Unable to view timber floor due to floor covering.		



PHO

5.2 Main Bathroom / Toilet

Item	Condition	Type of Defect	Significance of Defect
Doors	Good		
Walls	Major Defect	Cracked adjacent window frame	Detrimental to structural integrity of window.
Window	Major Defect	Window smashed and inoperable.	Room no longer weather proof and presents broken glass as a safety hazard.
Ceiling	Safety Hazard	Mould.	Detrimental to health of building occupants.
Hand Basin	Safety Hazard	Cracked ceramic support pedestal, unclean and full of broken glass.	Hand basin unsafe and unavailable for use.
Shower	Safety Hazard	Reinforced glass shower screen shattered, missing drain grate, unclean condition.	Safety and health hazards in shower bay and shower screen make shower unavailable for use.
Toilet	Safety Hazard	Toilet bowl unclean and cracked.	Safety and health hazards associated with toilet bowl make toilet unavailable for use.
Tiled floor	Safety hazard	Broken glass and rubbish litter toilet/bathroom floor.	Building occupants unable to enter bathroom / toilet safely.



1986

5.3 Kitchen

Item	Condition	Type of Defect	Significance of Defect
Doors	Major defect	Door has impact	Door requires total
		damage.	replacement.
Walls	Major defect	Cracked.	Provides harbourage
			for vermin and insects
			in kitchen and is a
			structural problem
			also.
Windows	Major Defect	Inoperable and glass	Building no longer
		smashed.	weather or pest proof.
			Safety hazard
			presented to occupants
			of building by broken
			glass.
Ceiling	Major Defect	Ceiling is sagging and	Replacement of
		cracked in several	damaged ceiling panels
		areas.	required.
Cupboards	Safety Hazard	Damage and Material	Broken glass, rubbish
	,	Deterioration	and mouse droppings
			present health and
			safety hazards to any
			person attempting to
			use the cupboards.
Floor	Unable to assess		
	condition of floor due		
	to floor covering.		



5.4 Laundry

Item	Condition	Type of Defect	Significance of Defect
Laundry	Major Defect	Material Deterioration	Laundry requires major renovations to all components of laundry
Walls	Major Defect	Junction of framed walls moved from original location, no longer connected. Large crack in brick wall.	Walls no longer weather or vermin proof. Structural concerns with cracked brick wall
Floor	Major Defect	Material Deterioration	Unsound timber floor supports, floor no longer at 180 degrees and not impervious to moisture and hole in floor boards.
Rear Door Frame	Major Defect	Installation /Material Deterioration	Entire wall frame missing flashing, not weather proof and support stumps appear to be subsiding causing sagging of roof frame above rear door.



1986

5.5 Rear Sleepout (Enclosed Verandah)

Item	Condition	Type of Defect	Significance of Defect
Door	Good		
Walls	Minor Defect	Brick and Fibre Cement clad walls area cracked.	Repairs required to brick wall, if clad wall is asbestos, a health hazard exists.
Windows	Major Defect	Damage	Louvre windows smashed and missing making building no longer weather proof or secure.
Ceiling	Good		

5.6 Lounge Room

Item	Condition	Type of Defect	Significance of defect
Door (Lounge,	Major Defect	Damage	Door requires repair
Bedroom 1)			and reinstallation.
Walls	Major Defect	Cracked and holed to	Cracking of walls is of
		exterior.	structural significance.
Ceilings	Major Defect	Ceiling cracked and	Likelihood of partial
		sagging	collapse due to water
			ingress from leaking
			roof sheeting.
Windows	Major Defect	Damage	Windows missing and
			broken, building no
			longer weatherproof or
			secure.
Gas Heater	Major Defect	Damage	Dislodged from former
			fire place.
Timber Floor	Good		



PH S

5.7 Bedroom 1

Item	Condition	Type of Defect	Significance of Defect
Door (Bedroom	Major Defect	Damage	Door requires repair
1/Lounge)			and reinstallation.
Walls	Major Defect	Cracked	Cracking of walls is of
			structural significance.
Window	Good		
Ceiling	Major Defect	Safety Hazard	May collapse without
			warning.
Built in Robe	Good		
Timber floor	Unable to assess floor		
	due to floor covering		



5.8 Bedroom 2

Item	Condition	Type of Defect	Significance of Defect
Door	Good		
Walls	Major Defect	Cracked and appears to be moving away from timber roof frame above wall	Walls may collapse in a seismic event.
Window	Major Defect	Damage	Window smashed requires replacement
Ceiling	Major Defect	Safety Hazard	May collapse without warning
Floor	Unable to assess due to floor covering		

6.0 Health and Safety Hazards

Item	Condition	Type of Defect	Significance
Residual Current	Major Defect	Safety Hazard	Power Board not fitted
Devices			with RCDs
Smoke Detectors	Major Defect	Safety Hazard	No Smoke Detectors
			fitted within House.
Asbestos Cladding	Major Defect	Safety Hazard	Broken asbestos
			cladding presents
			airborne fibre hazard.
Front verandah brick	Major Defect	Safety Hazard	No longer structurally
wall and brick pier			sound, may collapse if
			minimal horizontal
			pressure is applied
Fecal Contamination		Health Hazard	Human waste was
			observed on bedroom
			wall and pillow.

6.1-Pests

Bees were observed in significant numbers having established a hive between the inner and outer cladding of the rear of the building and in the rear masonry chimney.

A large number of rodent droppings were observed in the kitchen cabinets.

Termite affected timber was observed on the ground external of the rear of the building.

Feral cats were reported as being in proliferation in this residence, however no evidence of this was observed at the time of inspection.

7.0 Vandalism

A significant amount of damage and trashing of this residence appears to have been caused by vandals accessing the house through open windows.

8.0 Conclusion

This house in its present state of disrepair, neglect, vandalism and the age of the building, it is considered that this house is unfit for human habitation and considering the ongoing negative impact on the amenity of surrounding properties it is concluded that this building should be taken down and removed.

125

1911







LABORATORY REPORT

Job Number: 19-00943

Revision: 00

ADDRESS: Local Health Authorities Analytical Committee

Da

Date: 22 January 2019

Edith Cowan University

Building 19, 270 Joondalup Drive

JOONDALUP WA 6027

ATTENTION: Trevor Chapman

DATE RECEIVED: 18/01/2019

YOUR REFERENCE: Lot 8, 16 Traverse Street, Wagin

PURCHASE ORDER: LHACC

APPROVALS:

Reagan Neal Adam Green
Approved Identifier Approved Signatory



SAMPLING COMMENTS:

This report is issued by Analytical Reference Laboratory (WA) Pty Ltd Samples are analysed on an "as received" basis

METHOD:

ASBID Qualitative identification of fibre type in bulk samples by Stereo Microscope

Examination and Polarised Light Microscopy, including Dispersion Staining, using

ARL in-house method ASBID and in accordance with AS4964-2004.

Sample Number	Sample Description	Sample Type	Approx. Sample Weight (g)	Asbestos in Bulk Sample
19-00943-1	House - Lot 8, 16 Traverse Street, Wagin	Cement	5.7	Chrysotile Asbestos Detected

REPORT COMMENTS:

ARL GROUP

Page 1 of 1 23 July 2019

PH

Building order

Building Act 2011, sectio Building Regulations 201		16, 122			Reference number	
Permit authority issuing this order						
1. Details of the a	ddress that is	s the subject of t	his building	order		
Property street address (provide lot	Unit no	Street no	Level		Lot no	
number where street number is not known)	Street name	-	Street t	уре	Street suffix	
,	Suburb		State		Postcode	
Local government area from permit authority)	ernment area (if different it authority)					
2. Details of the p	erson/s to wh	nom this building	order is di	rected		
A building order must l	be directed to an	y one or more of the f	ollowing perso	ns as is appr	opriate in the case.	
Person named as builder / demolition contractor						
Street address (provide lot number	Unit no	Street no	Level		Lot no	
where street number is not known)	Street name	Street name			Street suffix	
	Suburb		State	Postcode	Country (if not Australia)	
OR PO Box address	PO Box no					
	Suburb		State	Postcode	Country (if not Australia)	
Registration details (if applicable)	Registration nu	mber / licence numbe	r / owner-build	er approval r	number	
Permit number						



Person who is an owner						
Street address (provide lot number	Unit no	Street no		Level		Lot no
where street number is not known)	Street name			Street	type	Street suffix
	Suburb		State		Postcode	Country (if not Australia)
OR						
PO Box address	PO Box no					
	Suburb		State		Postcode	Country (if not Australia)
Person who is an occupier						
Street address (provide lot number	Unit no	Street no		Level		Lot no
where street number is not known)	Street name			Street	type	Street suffix
	Suburb		State		Postcode	Country (if not Australia)
OR						
PO Box address	PO Box no					
	Suburb		State		Postcode	Country (if not Australia)
3. Building order	details					
This building order is i	ssued under section 110	of the <i>Building</i>	g Act 2	011 in re	espect of the	following:
Provide details						
In accordance with se	ction 112 of the Building	Act 2011, the p	permit	authority	y directs the f	following:
Provide details and en	sure all relevant deadlin	es and timefrar	nes ar	e includ	ed	
	ction 112(3)(c) of the <i>Bu</i> anner specified below, w					the permit authority listed er requires you to do.
Specify the manner by	which person must noti	ify the permit au	uthority	1		



Under the Building Act 2011:

There are penalties for non-compliance with this building order (section 115).

Penalty

- a. A fine of \$50,000 for a first offence.
- b. A fine of \$75,000 for a second offence.
- c. A fine of \$100,000 and imprisonment for 12 months for a third or subsequent offence.

There are penalties for hindering or obstructing a person who is complying, or attempting to comply, with this building order (section 116).

Penalty: A fine of \$10,000.

If you do not comply with this building order within the time stated, or in the case of a building order other than a building order (emergency) apply for a review of the building order under section 122, the permit authority making the building order may cause an authorised person:

- a. to take any action specified in the order; or
- b. to commence or complete any work specified in the order; or
- c. if any specified action was required by the order to cease, to take such steps as are reasonable in the circumstances to cause the action to cease and recover as a debt from you in a court of competent jurisdiction the reasonable costs and expenses incurred in doing so (section 118).

You have the right of review by applying to the State Administrative Tribunal within 28 days of receiving this building order (section 122).

For information on the appeal process, please contact:

State Administrative Tribunal

Level 6, 565 Hay Street, Perth 6000 or GPO Box U1991, Perth 6845

Phone: (08) 9219 3111 or 1300 306 017 (cost of a local call)

Fax: (08) 9325 5099

Website: www.sat.justice.wa.gov.au

The institution of a proceeding for the review of this building order by the State Administrative Tribunal, other than for a building order (emergency), stays the operation of the order pending the determination of the proceeding.

Authorised officer	Name				Job ti	tle	
	Signature			·			Date
Permit authority							
Permit authority street address	Unit no	Street no		Lev	/el		Lot no
(provide lot number where street number is not known)	Street name			Street type		pe	Street suffix
	Suburb		Stat	State Postcode		Postcode	Country (if not Australia)
OR		I			l		
Permit authority PO Box address	PO Box no						
	Suburb		Sta	te		Postcode	Country (if not Australia)
Ī							
Email address							
Phone/fax	Phone no				Fax		



23 July 2019

13.5 SUBDIVISION APPLICATION – PROPOSED AMALGAMATION OF THREE (3) EXISTING SURVEY STRATA LOTS

PROPONENT:	RM Surveys on behalf of Mr BJ Kellow, Ms J Notley, Ms LM Tulley, Mr DE Coles and Ms AJ Mangalavite
OWNER:	Mr BJ Kellow, Ms J Notley, Ms LM Tulley, Mr DE Coles and Ms AJ Mangalavite
LOCATION/ADDRESS:	Survey Strata Lots 1, 2, 3 & 4 (Nos.40, 38, 40A & 38A) Ventnor Street & Survey Strata Lots 5 & 6 (Nos.41 & 39) Victor Street, Wagin
AUTHOR OF REPORT:	Mr Joe Douglas – Consultant Town Planner (Exurban Rural & Regional Planning)
SENIOR OFFICER:	Chief Executive Officer
DATE OF REPORT:	19 th June 2019
PREVIOUS REPORT(S):	Nil
DISCLOSURE OF INTEREST:	Nil
FILE REFERENCE:	LP.NO.8, A2038, A2039, A2041, A2040, A2047 & A2048
ATTACHMENTS	Landgate Survey Strata Plans & photos

SUMMARY

This report recommends that a subdivision application recently submitted to the Western Australian Planning Commission (WAPC) in respect of survey strata Lots 1, 2, 3 & 4 (Nos.40, 38, 40A & 38A) Ventnor Street & survey strata Lots 5 & 6 (Nos.41 & 39) Victor Street, Wagin and subsequently referred to the Shire of Wagin for review and comment prior to final determination by the WAPC not be supported by Council.

BACKGROUND

RM Surveys, on behalf of the current landowners, have submitted a subdivision application to the Western Australian Planning Commission (WAPC) seeking approval to amalgamate survey strata Lot 3 being No.40A Ventnor Street and survey strata Lots 5 & 6 being Nos.41 & 39 Victor Street, Wagin into one (1) new combined survey strata lot. Under the terms of the application existing survey strata Lots 1, 2 & 4 being Nos.40, 38 & 38A Ventnor Street and the associated common property area will remain unchanged.

It is understood the owners of survey strata Lots 3, 5 & 6 Mr Bevin Kellow and Ms Jo-Anne Notley wish to amalgamate these three (3) lots into one (1) new larger sized survey strata lot to allow for the construction of future proposed extensions to the existing single storey grouped dwelling on survey strata Lot 3 and the parking / garaging of four (4) cars.

The subject land is located centrally in the Wagin townsite in a designated residential precinct and comprises a total combined area of approximately 1891.26m². In 2010 the land was subdivided in accordance with an approval issued by the WAPC in 2009 to create six (6) new survey strata lots ranging in size from 274 to 312m² as well as a centrally located 131.28m² common property area for vehicle access to/from Ventnor Street and the sharing of essential services.

130

1986

23 July 2019



Location & Lot Configuration Plan (Source: Landgate)

Survey strata Lots 1 to 4 have been extensively developed for residential purposes based on approvals previously issued by the Shire in 2008 with each containing a modern single storey grouped dwelling, all of similar size, design and appearance. Access to these lots and the existing dwellings thereon is via the land's Ventnor Street frontage which is a sealed and drained local road under the care, control and management of the Shire of Wagin.

Survey strata Lots 5 and 6 have direct frontage and access to Victor Street along the land's eastern side boundary which is also a sealed and drained local road under the care, control and management of the Shire of Wagin. Aside from solid, visually impermeable 1.8 metre high boundary fencing along their Victor Street frontage, the current approval status of which is unknown and questionable given the specific requirements of the Residential Design Codes which prohibits solid, visually impermeable street-front fencing, both of these lots are currently vacant and are not being used for any specific purpose/s.

Specific details of the proposed amalgamation are shown in Attachment 1 and summarised in the following table:

Lot Particulars	Existing Land Area (Approximate)	Proposed Land Area (Approximate)
Existing Survey Strata Lot 1	312m ²	-
Existing Survey Strata Lot 2	312m ²	-
Existing Survey Strata Lot 3	294m²	-
Existing Survey Strata Lot 4	294m²	-
Existing Survey Strata Lot 5	274m²	-
Existing Survey Strata Lot 6	274m²	-
Existing Common Property Lot 7	131.28m²	-
Survey Strata Lot 1	-	312m² (no change)



Survey Strata Lot 2	-	312m ² (no change)
Survey Strata Lot 3	-	294m² (no change)
Common Property Lot 7	-	131.28m² (no change)
Proposed New Survey Strata Lot 8	-	842m ²

Comment

The subject land is classified 'Residential' zone under the Shire of Wagin Local Planning Scheme No.2 (LPS2) and has been assigned a density coding of R30.



Current Zoning Plan (Source: Shire of Wagin LPS2)

Council's stated objectives for the development and/or use of any land classified 'Residential' zone are as follows:

- a) The Residential zone is to be used primarily for single houses on separate lots; and
- b) Other uses listed in Table 2 may be permitted at the discretion of the local government if they are considered to be an integral part of the residential environment and where the local government is satisfied that they will benefit the community and not result in being a nuisance.

Under the terms of the land's current R30 density coding and the specific requirements of the Residential Design Codes, the minimum allowable lot size is 260m² subject to an average of 300m² being achieved across all lots.

Whilst the amalgamation proposal for a portion of the land is generally consistent with the objectives of its current 'Residential' zoning classification in LPS2 and the minimum and average site area requirements of the Residential Design Codes, it is contended the proposal is not consistent with the outcomes intended by the Shire's local planning framework for future residential development in this part of the Wagin townsite. Specifically there is concern the proposed amalgamation of survey strata Lots 3, 5 & 6 into one (1) new larger sized survey strata lot comprising an area of approximately 842m² will:

- remove opportunity for the development of new dwellings on Lots 5 and 6 which have been orientated towards Victor Street to help improve and activate the local streetscape as originally intended and expected when the subdivision was approved by the WAPC in 2010;
- ii) remove opportunity for visual connectivity and increased surveillance between future dwellings on Lots 5 & 6 and Victor Street to help discourage criminal and anti-social behaviour;

132

- iii) result in the retention of solid fencing and gates along the land's Victor Street frontage and reinforce the existing sub-standard streetscape character along Victor Street until the land is further developed or redeveloped in the longer term future (see Attachment 2); and
- iv) set an undesirable precedent for the future possible subdivision and development of other similarly sized, zoned and coded residential lots in the immediate locality.

It is acknowledged the historical pattern of subdivision in this part of the Wagin townsite comprising larger sized lots with dual road frontages has created issues in terms of the character and visual appearance of existing low density residential development. Those lots with direct frontage to Victor Street are currently dominated by solid, impermeable rear boundary fences, domestic outbuildings and open rear yard areas, many of which are poorly maintained.

Notwithstanding these legacy issues, the current configuration of the existing survey strata subdivision comprising the subject land is considered the most desirable outcome from a town planning and urban design perspective as it creates opportunity to activate and enhance the Victor Street streetscape in the short term future and sets a good example for the future possible subdivision and development of other similar lots in the immediate area. As such the amalgamation of survey strata Lots 3, 5 & 6 as proposed is not supported due to the various concerns raised previously above.

When considering this matter Council should note the final decision regarding this amalgamation proposal rests with the Western Australian Planning Commission (WAPC). Any advice provided by the Shire will be considered by the WAPC however it is not obliged to heed that advice and may in fact decide to approve the application irrespective of any concerns raised.

STATUTORY ENVIRONMENT

- Planning and Development Act 2005 (as amended)
- Planning and Development Regulations 2009
- Strata Titles Act 1985
- Shire of Wagin Local Planning Scheme No.2

POLICY IMPLICATIONS

- State Planning Policy 7.3 Residential Design Codes Volume 1
- WAPC Development Control Policy No.DC1.1 Subdivision of Land General Principles
- WAPC Operational Policy Liveable Neighbourhoods 2009

COMMUNITY CONSULTATION

Not required as the Shire's role in this matter is simply advisory in nature with the Western Australian Planning Commission (WAPC) being the determining authority.

FINANCIAL IMPLICATIONS

It is expected amalgamation of survey strata Lots 3, 5 & 6 will lead to a slight reduction in annual rates revenue received by the Shire if the application is ultimately approved by the WAPC. All costs associated with amalgamating the land following the issuance of any conditional approval by the WAPC will be the responsibility of the current landowners.

STRATEGIC IMPLICATIONS

The loss of two (2) affordable housing lots as proposed is not generally consistent with Council's stated objectives in the Shire of Wagin Strategic Community Plan 2018 – 2028 as it applies to Community Services and Social Environment Strategy 3.6 which seeks to "support development initiatives for housing options for residents of all age groups".

1916

23 July 2019

VOTING REQUIREMENTS

Simple majority required.

OFFERS RECOMMENDATION

That Council advise the Western Australian Planning Commission that it does not support the subdivision application submitted by RM Surveys on behalf of the current landowners to amalgamate survey strata Lot 3 being No.40A Ventnor Street and survey strata Lots 5 & 6 being Nos.41 & 39 Victor Street, Wagin into one (1) new combined survey strata lot as proposed for the following reasons:

- It will remove opportunity for the development of new dwellings on Lots 5 and 6 which have been orientated towards Victor Street to help improve and activate the local streetscape as originally intended and expected when the subdivision was approved by the WAPC in 2010;
- 2. It will remove opportunity for visual connectivity and increased surveillance between future dwellings on Lots 5 & 6 and Victor Street to help discourage criminal and anti-social behaviour:
- 3. It will result in the retention of solid fencing and gates along the land's Victor Street frontage and reinforce the existing sub-standard streetscape character along Victor Street until the land is further developed or redeveloped in the longer term future;
- 4. It will set an undesirable precedent for the future possible subdivision and development of other similarly sized, zoned and coded residential lots in the immediate locality; and
- 5. The current configuration of the existing survey strata subdivision comprising the subject land is considered the most desirable outcome from a town planning and urban design perspective as it creates opportunity to activate and enhance the Victor Street streetscape in the short term future and sets a good example for the future possible subdivision and development of other similar lots in the immediate area.

4044 COUNCIL DECISION

Moved: Cr. G R Ball Seconded: Cr. D A Reed

Council request further consultation with the contract Town Planner on what conditions can be applied for a favorable decision on the subdivision application.

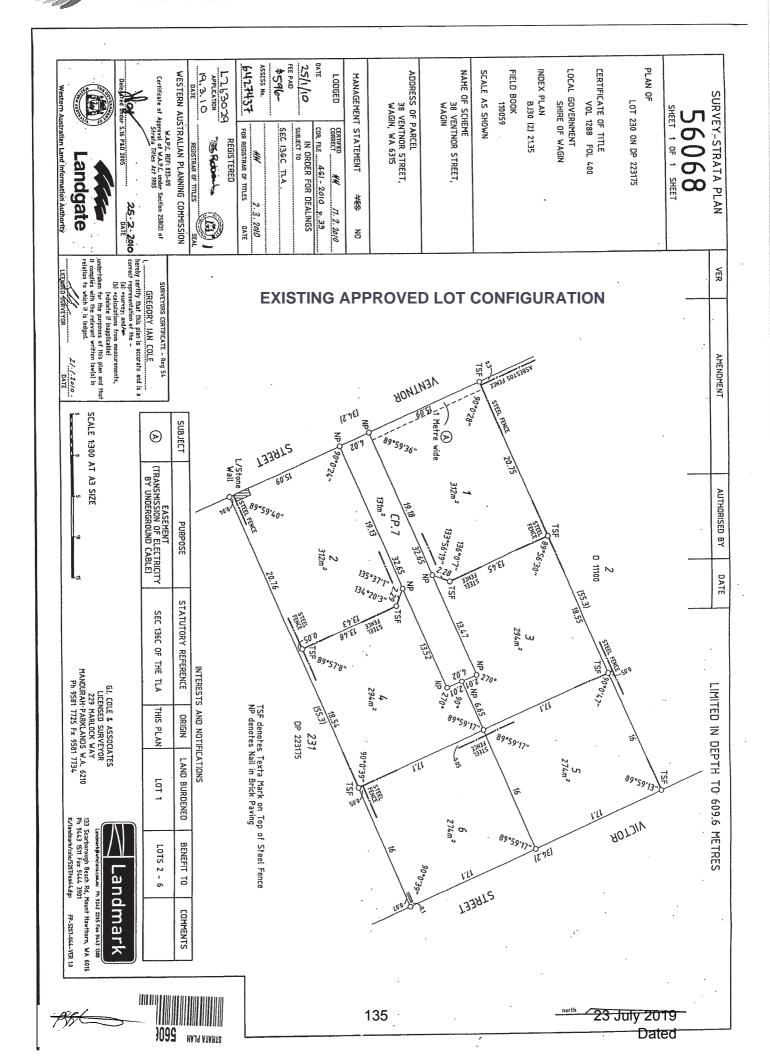
Carried 6/0

Note: reason for difference Council was in favor of the subdivision application, however wished to know what conditions they could apply to the approval.

ATTACHMENT 1 25 June 2019

2017 JOB 54331832

LANDGATE COPY OF ORIGINAL NOT TO SCALE Mon Jul 10 11:02:35 2017



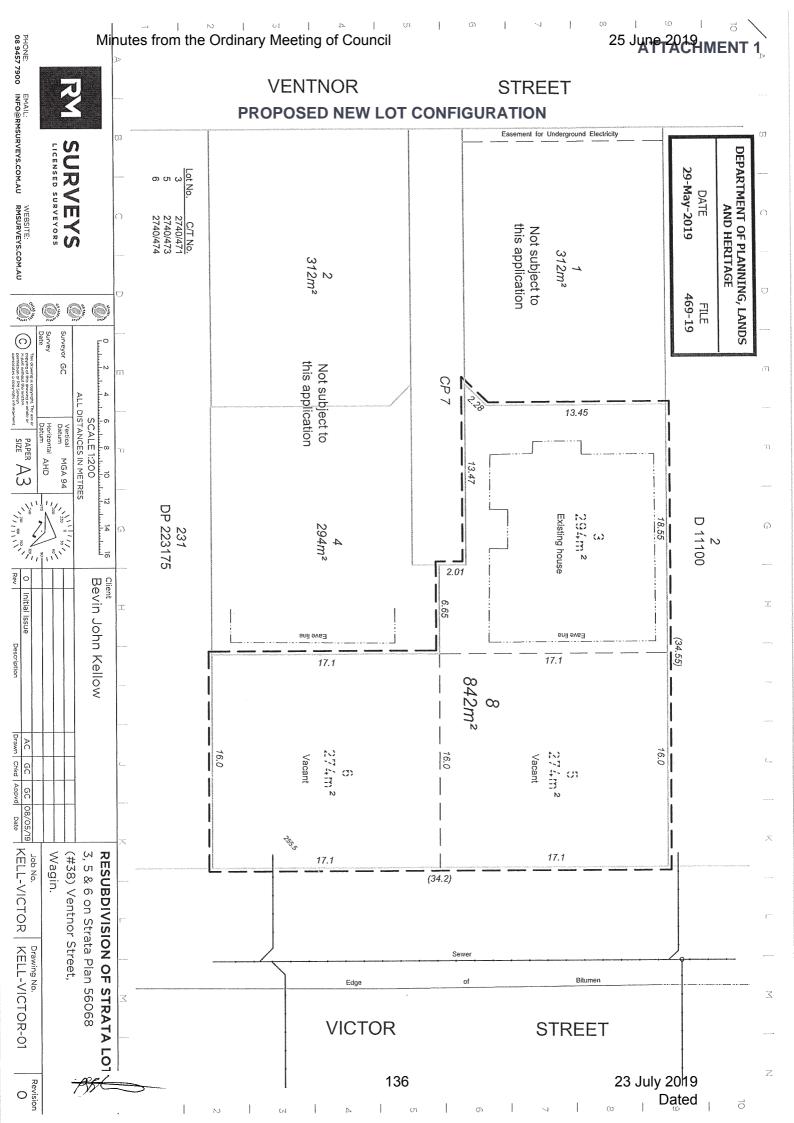




Photo 1 – Western view of subject land from its Victor Street frontage (i.e. Existing Survey Strata Lots 5 & 6)



Photo 2 – Northern view of subject land and other adjoining lots from their Victor Street frontage.



Photo 3 – Southern view of subject land and other adjoining lots from their Victor Street frontage.



14. ANNOUNCEMENTS OF PRESIDENT AND COUNCILLORS

a) Elected Members

Cr Blight travelled to Canberra to attend ALGA National General Assembly. Very interesting and worthwhile. He thanked Council to allow him to attend the convention.

Also attended a Drought Policy forum.

Met with Keith Rosario – Cingulan Satellite Earth Station development.

b) Officer's

15. URGENT BUSINESS INTRODUCED BY DECISION OF THE MEETING

15.1 CEO RECRUITMENT

4045 COUNCIL DECISION

Moved: Cr. G R Ball Seconded: Cr. L A Lucas

That the Council acknowledges receipt by all Councillors from Fitz Gerald Strategies of the following documentation:

- 1. A list of specific capabilities that the Council is seeking in the new appointee
- 2. A draft Position Description
- 3. Draft selection criteria (see item 1)
- 4. Draft Information Package for distribution to prospective applicants
- 5. A draft (sample) employment contract
- 6. A draft salary range (remuneration package) to be advertised
- 7. A suggested terms of the contract (between 3 and 5 years)
- 8. A draft advertisement and a suggested advertising range (suggested media and dates of advertisements)

Council hereby approves the contents of each of the documents received from Fitz Gerald Strategies and the Advertising range recommended at the workshop by Fitz Gerald Strategies. Further, Council authorises the President and Deputy president and Mr FitzGerald to undertake the shortlisting of applicants for interview once applications close, in the first week of October.



16. CONFIDENTIAL BUSINESS AS PER LOCAL GOVERNMENT ACT s5.23(2)

Under the Local Government Act 1995, Part 5, and Section 5.23, states in part:

- (2) If a meeting is being held by Council or by a committee referred to in subsection (1)(b), the Council or committee may close to members of the public the meeting, or part of the meeting, if the meeting or the part of the meeting deals with any of the following:
- (a) a matter affecting an employee or employees;
- (b) the personal affairs of any person;
- (c) a contract entered in to, or which may be entered into, by the local government and which relates to a matter to be discussed at the meeting:
- (d) legal advice obtained, or which may be obtained, by the local government and which relates to a matter to be discussed at the meeting;
- (e) a matter that if disclosed, would reveal:
 - (i) a trade secret;
 - (ii) information that has a commercial value to a person; or
 - (iii) information about the business, professional, commercial or financial affairs of a person;

Where the trade secret or information is held by, or is about, a person other than the local government.

- (f) a matter that if disclosed, could be reasonably expected to:
 - (i) impair the effectiveness of any lawful method or procedure for preventing, defecting, investigating or dealing with any contravention or possible contravention of the law;
 - (ii) endanger the security of the local government's property; or
 - (iii) prejudice the maintenance or enforcement of any lawful measure for protecting public safety;
 - (g) information which is the subject of a direction given under section 23(1a) of the Parliamentary Commissioner Act 1981; and
 - (h) such other matters as may be prescribed.

4046 COUNCIL DECISION

Moved: Cr. G K B West Seconded: Cr. G R Ball

That Council close the meeting to the public at pursuant to sub section 5.23 (a) and (d) of the Local Government Act 1995.



16.1 ANTHONY ROBERT NORRIS T/A WAGIN DENTAL – EXTENSION OF LEASE

PROPONENT:	Shire of Wagin
OWNER:	Shire of Wagin
LOCATION/ADDRESS:	11 (Lot 299) Tavistock Street WAGIN
AUTHOR OF REPORT:	Deputy Chief Executive Officer
SENIOR OFFICER:	Chief Executive Officer
DATE OF REPORT:	19 th June 2019
PREVIOUS REPORT(S):	N/A
DISCLOSURE OF INTEREST:	N/A
FILE REFERENCE:	LS.AG.1
ATTACHMENTS:	Draft Lease Extension

4047 OFFICERS RECOMMENDATION & COUNCIL DECISION

Moved: Cr. G R Ball Seconded: Cr. L A Lucas

That Council

Sign, stamp and execute the new lease extension agreement with Anthony Robert Norris Trading as Wagin Dental Centre on 11 (Lot 299) Tavistock Street, Wagin for a period of four (4) years to expire on the 30th April 2022.



16.2 LARINA JAYNE PIESSE – TOWN HALL MODIFICATIONS AND EXTENTION / VARIATION OF LEASE

PROPONENT:	Shire of Wagin
OWNER:	Shire of Wagin
LOCATION/ADDRESS:	79 (Lot 63) Tudor Street, WAGIN
AUTHOR OF REPORT:	Deputy Chief Executive Officer
SENIOR OFFICER:	Chief Executive Officer
DATE OF REPORT:	20 th June 2019
PREVIOUS REPORT(S):	Nil
DISCLOSURE OF INTEREST:	N/A
FILE REFERENCE:	LS.AG.1
ATTACHMENTS:	Draft Lease Extension, map and email request

4048 OFFICERS RECOMMENDATION & COUNCIL DECISION

Moved: Cr. G K B West Seconded: Cr. B L Kilpatrick

That Council

Approve modifications and fit-out of the office space in the Town Hall and agree to lease the additional space to Larina Piesse as part of her current lease at no additional cost.

Carried 6/0

4049 OFFICERS RECOMMENDATION & COUNCIL DECISION

Moved: Cr. B L Kilpatrick Seconded: Cr. L A Lucas

That Council

Sign, stamp and execute the new lease extension agreement with Larina Jayne Piesse on 79 (Lot 63) Tudor Street, Wagin for a period of four (4) years to expire on the 28th February 2022.

Carried 6/0

4050 COUNCIL DECISION & COUNCIL DECISION

Moved: Cr. G K B West Seconded: Cr. L A Lucas

That Council open the meeting to the public at pursuant to sub section 5.23 (a) and (d) of the Local Government Act 1995.



17. CLOSURE

With no further business to discuss the chairperson closed the meeting at 9.02 pm.

I certify that this copy of the Minutes is a true and
correct record of the meeting held on
25 June 2019
Signed:
Presiding Elected Member
Date: 23 - 7 - 2019.